

2012-2013 FACT SHEET AS - GENERAL BUSINESS

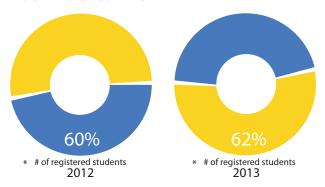
NUMBER OF STUDENTS IN PROGRAM

Not Registered - 211

* Total Students - 320 (# of students declared major)

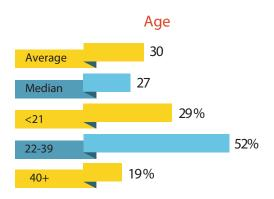


REGISTERED STUDENTS



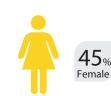
Estimated change 2012 - 2013: 2%.

STUDENT DEMOGRAPHICS

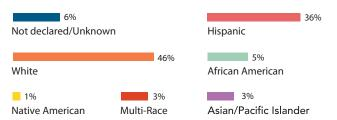


Gender





Ethnicity



Sources

- ¹ Taft College Cognos IBM Database ² Economic Modeling Specialists, Inc. www.economicmodeling.com
- May not reflect accuarate # of students in the program as students change majors
 Adding % of registered students for 2012-2013 will result in a duplicated registered count

STUDENT UNIT LOAD





COURSE SUCCES RATE

		Count							Percent				
		Enrolled On	Zero	No					No				
Course	Term				Graded	Succeeded	w	F		Success	w	F	
BSAD2220	Fall 2012	31	0	0	31	19	6	4	0.0	61.3	19.4	12.9	
BSAD2221	Spring 2012	11	0	0	11	11	0	0	0.0	100.0	0.0	0.0	
BSAD2221	Spring 2013	17	0	0	17	14	0	3	0.0	82.4	0.0	17.6	
BUSN1051	Spring 2013	24	0	0	24	11	8	4	0.0	45.8	33.3	16.7	
BUSN1500	Spring 2012	34	0	3	31	21	0	10	8.8	67.7	0.0	32.3	
BUSN1500	Spring 2013	11	0	0	11	5	2	3	0.0	45.5	18.2	27.3	

A 63% avarage total success rate.

DEGREES AND CERTIFICATES AWARDED





Associate degrees

Certificates

JOB OUTLOOK (2013-2020)

Kern County	2013 Jobs	2020 Jobs	Change	% Change	2013 Median Hourly Wage		
Billing & Posting Clerks	1,026	1,188	162	16%	\$15.72		
Payroll & Timekeeping Clerks	594	671	77	13%	\$16.99		
Bookkeeping & Auditing Clerks	2,871	3,304	433	15%	\$18.15		
Tax Preparers	134	107	-27	-20%	\$23.93		

The median hourly wage in Kern County is \$18.70 – compare to the state is \$0.16 less. Outlook job growth on these occupations is steadily growing in Kern County.

