

FACT SHEET 2012-2013 FACT SHEET AS - EARLY CARE, EDU, & FAMILY

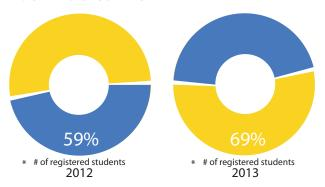
NUMBER OF STUDENTS IN PROGRAM

Not Registered - 273

* Total Students - 398 (# of students declared major)

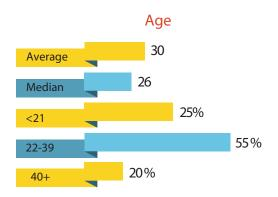


REGISTERED STUDENTS



Estimated change 2012 - 2013: 10%.

STUDENT DEMOGRAPHICS



Gender



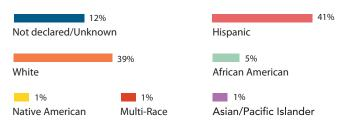






1% Undeclared

Ethnicity

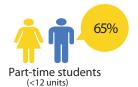


Sources

- ¹ Taft College Cognos IBM Database ² Economic Modeling Specialists, Inc. www.economicmodeling.com
- May not reflect accuarate # of students in the program as students change majors
 Adding % of registered students for 2012-2013 will result in a duplicated registered count

STUDENT UNIT LOAD





COURSE SUCCESS RATE

| | | Count | | | | | | | Percent | | | | |
|-----------------------------------|-------------|--------------------------|------|-------------|--------|-----------|---|---|-------------|---------|------|------|--|
| Course | Term | Enrolled On Census | Zero | No Grade | Graded | Succeeded | w | F | No Grade | Success | w | F | |
| ECEF1003 | Fall 2012 | 14 | 0 | 0 | 14 | 11 | 0 | 2 | 0.0 | 78.6 | 0.0 | 14.3 | |
| ECEF1500 | Spring 2012 | 31 | 0 | 3 | 28 | 13 | 1 | 9 | 9.7 | 46.4 | 3.6 | 32.1 | |
| ECEF1501 | Spring 2012 | 30 | 0 | 3 | 27 | 20 | 4 | 2 | 10.0 | 74.1 | 14.8 | 7.4 | |
| ECEF1521 | Spring 2013 | 14 | 0 | 0 | 14 | 11 | 1 | 2 | 0.0 | 78.6 | 7.1 | 14.3 | |
| ECEF1531 | Spring 2013 | 32 | 0 | 0 | 32 | 23 | 2 | 4 | 0.0 | 71.9 | 6.2 | 12.5 | |
| ECEF1571 | Spring 2013 | 7 | 0 | 0 | 7 | 4 | 3 | 0 | 0.0 | 57.1 | 42.9 | 0.0 | |
| A 64% avarage total success rate. | | | | | | | | | | | | | |

DEGREES AND CERTIFICATES AWARDED



Associate degrees



Certificates

JOB OUTLOOK (2013–2020)

| Kern County | 2013 Jobs | 2020 Jobs | Change | % Change | 2013 Median Hourly Wage | |
|-----------------------------------|--------------|--------------|--------|-------------|----------------------------|--|
| Preschool Teacher | 937 | 1,038 | 101 | 11% | \$13.76 | |
| Child Care Worker | 1,325 | 1,481 | 156 | 12% | \$10.27 | |
| Teacher's Assistant | 3,581 | 3,839 | 258 | 7% | \$12.36 | |
| Social & Human Services Assistant | 1,448 | 1,523 | 75 | 5% | \$15.84 | |

- The average hourly wage in Kern County is \$13.00 compare to the state is \$0.92 less.
- Outlook job growth on these occupations is steadily growing in Kern County.

