West Kern Community College District Adopted 2015-2016 Annual Budget

Board of Trustees

Billy D. White, President Kal Vaughn, Secretary Emmanuel Campos Dawn Cole Michael Long



Dena P. Maloney, Ed.D., Superintendent/President

WEST KERN COMMUNITY COLLEGE DISTRICT

29 Cougar Court Taft, CA 93268 (661) 763-7700 www.taftcollege.edu

EXECUTIVE SUMMARY 2015-16 STATE FISCAL UPDATE & PROPOSED BUDGET ASSUMPTIONS

California State Budget Update and Forecast: AB 93/SB 97 was signed by the Governor June 24, 2015 marking the 5th consecutive year that the budget was passed on time. The statewide general fund expenditures equal \$115 billion including a reserve of \$3.4 billion. This represents an increase from FY 2014-15 of \$7 billion dollars. Although anticipated revenues for the year are up significantly, a conservative approach is being utilized in the state budget forecasts. The state budget includes utilizing monies to pay down debt of approximately \$7 billion and planning for the future. As compared to prior years, the proposed 2015-16 state budget faces considerably less risk. Early state revenues are stronger than expected but China and its financial instability are of great concern. Since the release of the May revision, the California economy continues to be strong. The LAO estimates are again more optimistic than the Governor's predicting \$3 billion more in revenues from FY 2014-15 through FY 2015-16.

<u>California Community College Budget Highlights:</u> The California Community College system will be impacted by additional funds in the following areas:

- \$156.5 million access funds with a new growth formula. The District is eligible to receive funds at a 1% rate
- \$266.7 million General operating increase
- \$61 million (1.02%) COLA
- \$100 million in Student Success and Support
- \$85 million in Student Equity
- \$33.7 million in EOPS to restore funding
- \$2.5 million for COLA in EOPS, DSPS, CalWORKs
- \$148 million for deferred maintenance and instructional equipment and drought resistance (specified as "one time")
- \$500 million Adult Education Block Grant program
- \$632 million for earlier mandate claims (specified as "one time")
- \$62.3 million full time faculty
- \$39 million for financial aid support for Cal Grant B recipients
- \$38.7 million Proposition 39 energy efficiency projects
- \$94.5 million to eliminate deferrals

<u>Program Service Impacts:</u> The 2015-16 Budget is built to increase FTE by 1% with WESTEC generating 350 FTES (as in FY 2014-15) which includes maintaining or increasing 2014-15 service levels campus wide. Increases to budget include step increases, and health benefits costs by approximately 3% as well as built in COLA in the amount of 1.02%. The total General fund budget represents \$31,086,855 of which \$23,749,011 is unrestricted funds and \$7,337,844 is restricted

funds. The budget includes specified amounts in instructional equipment and deferred maintenance as well as specified categorical programs. Included in the budget is the utilization of one time funds to contribute to GASB 45 in the amount of \$554,083.

Instruction: Overall course offerings are projected to produce a targeted full time equivalency of 2,565. This growth of approximately 1% is expected to result both from increased section offerings and increases in successful course completion as an outcome of enrollment management efforts, the Strategic Action Plan, and grant activities and Categorical funding including Student Success, Student Equity and the Title V grant efforts, among others.

Student Services: Budget allocations continue to be positive for categorical programs to support student success. The 2015-16 budget provides significant increases to SSSP and Equity. Robust funding for financial aid grants for full-time students who receive Cal Grant B awards, and funding to nearly restore EOPS to pre-recession levels are assumed. In addition, COLA has been funded to a number of categorical programs. Budgets have been built conservatively while awaiting specific allocations in a number of areas and reflect fiscal responsibility. Many Student Services areas are built with modest COLA increases or specific program requests through the program review process. Athletics will continue to rely on fundraising to bridge gaps for equipment and special needs. Community services and outreach will continue to work collaboratively with Financial Aid, utilizing BFAP-FAA dollars to provide outreach efforts to current and potential students, and meet community needs.

Other support services: Business Services, Human Resources, Information Technology and Maintenance and Operations are projected to operate near FY 2014-15 levels with minimal travel, supplies and student workers. Costs increases in salaries, health benefits, insurance and necessary contracts contribute to increases in proposed costs.

Capital Projects: FY 2014-15 saw the close of the Dorm renovation (\$3.2 million) project. Other projects complete or nearing completion include deferred maintenance projects at the Gym and Alley behind the Science Building as well as numerous Prop 39 lighting projects throughout campus. The STEM project with a construction cost of \$1.6 million is near complete. The Student Center (\$12 million) will begin construction in the first quarter of 2016 with an estimated total construction time of 18 months. The timing of the future project Vocational Center \$818,000 Measure A, and \$25,436,000 State funds for a total project cost of \$26,254,000 is contingent upon a statewide bond passage.

Fixed Assets: Fixed asset purchases are mostly limited to grant or specialized funds. \$164,050 allocated to instructional equipment allows for some much needed replacement of computers and equipment to support the learning environment. An additional \$164,050 allocated for deferred maintenance items will help to alleviate costs associated with equipment failures and higher than normal service requirements.

State Mandate and Guidelines: The proposed budget exceeds the State unrestricted General Fund cash reserve guideline of 5%. Year end 2014-15 unrestricted reserve fund balance is estimated to be approximately \$3.6 million or 15%. FY 2015-16 unrestricted expenditures are proposed to be \$23,749,011 with matching revenues for a balanced budget. One time funds are proposed to meet GASB 45 at \$554,083.


Conclusion: The overall FY 2015-16 proposed budget adds 2 faculty positions as well as class planning for growth at 1%. The student success statewide initiative appropriates funds to meet mandated services aimed to promote success. Restoration in EOPS along with categorical COLA's help meet specific student needs. Designated one time funds in specific areas such as deferred maintenance and instructional equipment are very positive continuations from last year. For the first time in many years a base increase is funded to help address the rising costs of STRS and PERS. One time mandate claim allocations are proposed to meet our OPED obligation, our mediated contract dispute settlement, and our federal grant review obligation and closeout. A small COLA for the third year in a row after a number of years without helps with rising costs. The state budget appears to be relatively stable but recent negative economic threats including oil and gas price reductions as well as the economic crisis in China and Greece are of concern. The Governor's conservative revenue projections allow for some room for declines. The current outlook for the West Kern Community College District leads to planning for slow growth, requiring effective enrollment management practices.

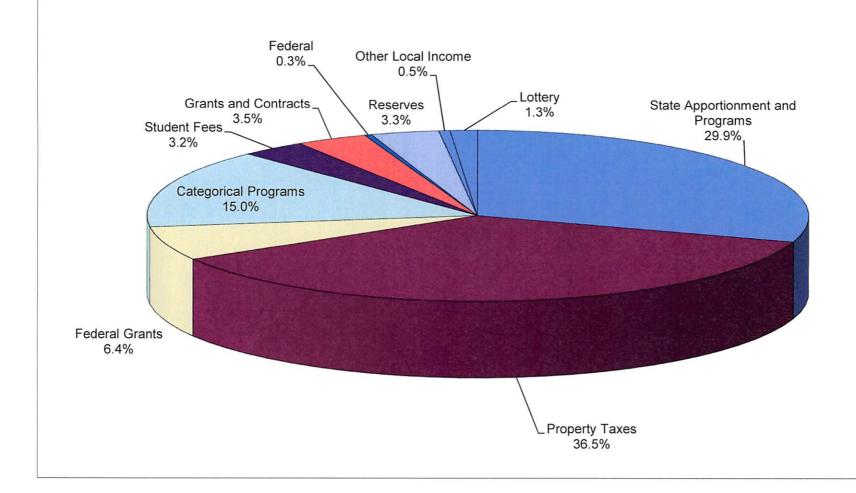
West Kern Community College District 2015/2016 Budgeted Sources of Funds

Prederat 8199 Tiel V - OFS Grant			2013	2014	2014 /	2015	20	15 / 2016 Revenue	es
8199 Title V - GPS Grant			Unrestricted	Restricted	Unrestricted	Restricted			
State Stat	Federal								
8199 Tiblo V - CEED Grant	8199	Title V - QFS Grant	•	649,996	-	649,994	-	400,000	400,000
State	8199	Title V - Pathways Grant	-	1,197,496		566,956	•	1,180,322	1,180,322
Section Sect	8199	Title V - CEED Grant	-	870,000	-	13,924	-	•	•
SECO	8199	TPSID Grant	-	497,845	-	392,376	-	210,332	210,332
State SECO Admin Allowance 1.916 2.039 2.451 2.451 2.451 3.500	8199	TRIO Grant	•	202,521	-	136,375	-	201,107	201,107
State	8155	FSEOG	-	36,450	-	38,751	-	46,571	46,571
State	8156		•	1,916	-	2,039	-	2,451	2,451
State	8151	Federal PELL Admin Allowance	-	6,000		6,500	•	6,500	6,500
State	8153	Work Study	-	40,652	-	45,034	•	50,424	50,424
State	8153	FWS Admin Allowance	•	2,139	-	2,370	-	2,653	2,653
8612 Estimated State Apportionment 2,893,765 - 4,256,085 - 5,764,321 5,764,321 8618 Education Protection Account 2,703,422 - 3,068,862 - 3,397,237	Total Fed	eral Revenues	-	3,505,015	•	1,854,319	-	2,100,360	2,100,360
8612 Estimated State Apportionment 2,893,765 - 4,256,085 - 5,764,321 5,764,321 5,764,321 5,764,321 5,764,321 5,764,321 5,764,321 5,764,321 5,764,321 5,764,321 5,764,321 5,764,321 5,764,321 3,397,237 - 3,392,23 - 2,22,385 - - 2,26,30 <	State								
Sel16 Education Protection Account 2,703,422 - 3,068,862 - 3,397,237 - 3,397,237 - 3,397,237 - 3,397,237 - 3,397,237 - 3,397,237 - 3,397,237 - 3,397,237 - 3,397,237 - 3,397,237 - 3,397,237 - 3,397,237 - 3,397,237 - 3,4086 - - - - - - - - -		Estimated State Apportionment	2 893 765	_	4 256 085	_	5 764 321	_	5 764 321
Set Full Time Faculty Allocation				_		.		_	
8612 RDA Backfill RDA Backfills 90,000 - 85.50 - 90,000 - 10,2203 - 10,2203 - 102,203 - 122,208 6024 - 227,074 - 227,5829 - 298,253 298,253 298,253 298,253 389,658 38,996 <td></td> <td></td> <td>-</td> <td>_</td> <td>0,000,002</td> <td></td> <td></td> <td></td> <td></td>			-	_	0,000,002				
8613 Basic Skills 90,000 - 85,500 - 90,000 - 90,000 8615 Fee Waiver Admin - 34,919 - 41,053 41,053 41,053 8619 Part-Time Faculty Salaries 52,365 - 217,816 - 227,074 - 324,296 324,296 8622 EOPS - 212,540 - 275,829 - 298,253 298,253 8624 CARE - 26,211 - 23,314 - 38,996 38,996 8625 SFA Administration - 151,993 - 151,994 - 196,518 198,518 <t< td=""><td></td><td></td><td>_</td><td>_ </td><td></td><td>_ </td><td>-</td><td>_</td><td>10-7,000</td></t<>			_	_		_	-	_	10-7,000
8615 Fee Waiver Admin 34,919 34,919 34,919 102,203 41,053 41,053 8619 Part-Time Faculty Salaries 52,365 - 52,365 - 102,203 - 124,296 824,296 824,296 824,296 824,296 824,296 824,296 824,296 824,296 - 28,253 289,253 289,253 289,253 298,253 298,253 298,253 298,253 298,253 298,253 298,253 298,253 298,253 298,253 298,253 298,253			90,000	_	85 500		90.000	_	90 000
8619 Part-Time Faculty Salaries 52,365 - 217,816 - 227,074 - 324,296			-	34 919	-	34 919	-	41.053	
B622 EOPS			52 365	• • • • • • • • • • • • • • • • • • • •	52 365	04,5.0	102 203		
B623 DSPS			-	217.816	32,000	227 074		324 296	
8624 CARE - 26,211 - 23,314 - 38,996 38,996 8625 SFA Administration - 151,993 - 151,994 - 198,518 198,518 8630 Student Success-Credit - 510,370 - 489,159 - 1,067,406 1,067,406 8631 Student Success-Student Equity - - - - - - - - - 7,098 7,098 7,098 8642 Equal Employment Opportunity (Faculty & Staff Diversity) - - - - - - - 190,828 190,828 190,828 8628 Equal Employment Opportunity (Faculty & Staff Diversity) -			_		l <u>-</u>		-		
8625 SFA Administration - 151,993 - 151,994 - 198,518 198,518 8630 Student Success-Credit - 510,370 - 489,159 - 1,067,406 1,067,406 8631 Student Success-Student Equity - - - - - - 190,828 190,828 190,828 8628 Equal Employment Opportunity (Faculty & Staff Diversity) - - - - - - - - 190,828					1 .				
Student Success-Credit -			_		1 .		•		
Student Success-NonCredit -		= : : : : : : : : : : : : : : : : : : :	_		1 .				
8644 Student Success-Student Equity - - - - 190,828 190,828 8628 Equal Employment Opportunity (Faculty & Staff Diversity) - 3,921 - 3,751 - 3,580 3,580 8632 TANF - 31,190 - 31,994 - 28,171 28,171 8627 Calworks - 199,705 - 110,000 - 164,050 164,050 8634 Instructional Equipment & Library Materials - 109,705 - 110,000 - 164,050 164,050 8654 Scheduled Maintenance & Repairs - 109,713 - 225,380 - 164,050 164,050 8640 KCCDHN Grant - 1,307,211 - 1,307,211 - 1,090,000 1,090,000 8699 CECY Grant - - - - - - - - - - - - - - - - -			_		1 .		•		
8628 Equal Employment Opportunity (Faculty & Staff Diversity) - 3,921 - 3,751 - 3,580 3,580 8632 TANF - 31,190 - 31,954 - 28,171 28,171 8627 Calworks - 140,638 - 120,697 - 126,394 126,394 8634 Instructional Equipment & Library Materials - 109,705 - 110,000 - 164,050 164,050 8645 Scheduled Maintenance & Repairs - 109,713 - 225,380 - 164,050 164,050 8640 KCCDHN Grant - 1,307,211 - 1,307,211 - 1,090,000 1,090,000 8699 CECY Grant -			-	-	-		-		
8632 TANF - 31,190 - 31,954 - 28,171 28,171 8627 Calworks - 140,638 - 120,697 - 126,394 126,394 8634 Instructional Equipment & Library Materials - 109,705 - 110,000 - 164,050 164,050 8654 Scheduled Maintenance & Repairs - 109,713 - 225,380 - 164,050 164,050 8640 KCCDHN Grant - 1,307,211 - 1,307,211 - 1,090,000 1,090,000 8699 CECY Grant - - 20,000 -			-	3.921	1 .	3.751	•		
8627 Calworks - 140,638 - 120,697 - 126,394 126,394 8634 Instructional Equipment & Library Materials - 109,705 - 110,000 - 164,050 164,050 8654 Scheduled Maintenance & Repairs - 109,713 - 225,380 - 164,050 164,050 8640 KCCDHN Grant - 1,307,211 - 1,307,211 - 1,090,000 1,090,000 8690 CECY Grant - 20,000 -			_		l .		•		
8634 Instructional Equipment & Library Materials - 109,705 - 110,000 - 164,050 164,050 8654 Scheduled Maintenance & Repairs - 109,713 - 225,380 - 164,050 164,050 8640 KCCDHN Grant - 1,307,211 - 1,307,211 - 1,090,000 1,090,000 8699 CECY Grant -		Calworks	_		_		-		
8654 Scheduled Maintenance & Repairs - 109,713 - 225,380 - 164,050 164,050 8640 KCCDHN Grant - 1,307,211 - 1,307,211 - 1,090,000 1,090,000 8699 CECY Grant -	8634	Instructional Equipment & Library Materials			1 .		-		
8640 KCCDHN Grant - 1,307,211 - 1,307,211 - 1,307,211 - 1,090,000 1,090,000 8699 CECY Grant -					1 -		-		
8699 CECY Grant - 20,000 -			-				•		
8657 Perkins Funds - 476,858 - 475,071 - 315,992 315,992 8681 Lottery 376,800 - 320,000 78,750 327,151 86,900 414,051 8691 Mandated Costs - - - 70,000 - 70,652 - 70,652 8691 Mandated Costs-Retroactive payments - - - - 1,401,127 - 1,401,127 8636 GED County Reimbursement 10,000 - 10,000 - - - - -	8699	CECY Grant	-				•		· · ·
8657 Perkins Funds - 476,858 - 475,071 - 315,992 315,992 8681 Lottery 376,800 - 320,000 78,750 327,151 86,900 414,051 8691 Mandated Costs - - - 70,000 - 70,652 - 70,652 8691 Mandated Costs-Retroactive payments - - - - 1,401,127 - 1,401,127 8636 GED County Reimbursement 10,000 - 10,000 - - - - -	8643	AB 86 - Consortium Planning Grant	-	`- l	1 -	158,560	-	15,856	15,856
8681 Lottery 376,800 - 320,000 78,750 327,151 86,900 414,051 8691 Mandated Costs - - 70,000 - 70,652 - 70,652 8691 Mandated Costs-Retroactive payments - - - - 1,401,127 - 1,401,127 8636 GED County Reimbursement 10,000 - 10,000 - - - - - -	8657	Perkins Funds	_	476.858	l -	475.071	-		
8691 Mandated Costs - - 70,000 - 70,652 - 70,652 8691 Mandated Costs-Retroactive payments - - - - 1,401,127 - 1,401,127 - 1,401,127 8636 GED County Reimbursement 10,000 - 10,000 - - - - - - -	8681	Lottery	376,800	· <u>.</u>	320,000		327,151		
8691 Mandated Costs-Retroactive payments 1,401,127 - 1,401,127 - 1,401,127 - 1,401,127 - 1,401,127	8691		_	-		.		•	
8636 GED County Reimbursement 10,000 10,000	8691	Mandated Costs-Retroactive payments	_	-		-		-	
			10,000	.	10,000	.	•	-	-
	Total Stat			3,385,705		3,730,550	11,286,777	4,161,441	15,448,218

	2013 / 2014	2014 / 2015	2015 / 2016 Revenues
Bookstore			
Sales	1,113,085	1,139,677	1,222,639
Interest Income	1,650	400	200
ASB Revenue		1	40.000
Other Local Revenue			60,000
General Fund Contribution	20,000	· · · · · · · · · · · · · · · · · · ·	60,000
	30,000		
Total Bookstore Revenue	1,144,735	1,140,077	1,322,839
Food Services		i	
Sales	189,730	245,000	205,000
Interest Income	600	460	230
Dorm Student Sales	346,290	341,290	380,744
General Fund Contribution	330,000	439,314	457,816
Total Food Service Revenue	866,620	1,026,064	1,043,790
Child Care Center			
General Program	1,168,080	1,168,080	1,097,264
Migrant Education	520.073	520,073	481,141
Migrant Bilingual Services	70,752	70,000	68,732
Interest Income	500	1,501	450
Food Contract	150,000	148,500	150,000_
Total Child Care Center Revenue	1,909,405	1,908,154	1,797,587
Dorms			
Revenue from Student Fees	189,750	189,750	350,000
Interest Income	3,750	2,500	200
Total Dorm Revenue	193,500	192,250	350,200
Parking			
Local Revenue	50	50	-
Interest Income	350	300	275
RES - Parking Carryover	850	950	1,280
Total Parking Revenue	1,250	1,300	1,555
rota: Paiking Revenue	1,230	1,300	1,555
Transition to Independent Living			
TIL Regional Center Contracts	1,646,161	1,692,578	1,934,731
Student Fees	60,000	60,000	30,000
Interest Income	575	1,500	750
Total Transition to Independent Living Revenue	1,706,736	1,754,078	1,965,481
Capital Project Funding		[
Interest Income		<u> </u>	255.800
RES - Capital Project Funding Carryover]	1,640,803
		· ·	
Total Capital Project Revenue	-	·	1,896,603
SPECIAL FUND REVENUES	5,822,246	6,021,923	8,378,055
TOTAL - ALL FUNDS	34,065,869	34,910,697	<u>39,464,910</u>

	2013 / 2014	2014 / 2015	2015 / 2016 Revenues
Bookstore			
Sales	1,113,085	1,139,677	1,222,639
Interest Income	1,650	400	200
ASB Revenue		1	40.000
Other Local Revenue			60,000
General Fund Contribution	20,000	· · · · · · · · · · · · · · · · · · ·	60,000
	30,000		
Total Bookstore Revenue	1,144,735	1,140,077	1,322,839
Food Services		i	
Sales	189,730	245,000	205,000
Interest Income	600	460	230
Dorm Student Sales	346,290	341,290	380,744
General Fund Contribution	330,000	439,314	457,816
Total Food Service Revenue	866,620	1,026,064	1,043,790
Child Care Center			
General Program	1,168,080	1,168,080	1,097,264
Migrant Education	520.073	520,073	481,141
Migrant Bilingual Services	70,752	70,000	68,732
Interest Income	500	1,501	450
Food Contract	150,000	148,500	150,000_
Total Child Care Center Revenue	1,909,405	1,908,154	1,797,587
Dorms			
Revenue from Student Fees	189,750	189,750	350,000
Interest Income	3,750	2,500	200
Total Dorm Revenue	193,500	192,250	350,200
Parking			
Local Revenue	50	50	-
Interest Income	350	300	275
RES - Parking Carryover	850	950	1,280
Total Parking Revenue	1,250	1,300	1,555
rota: Paiking Revenue	1,230	1,300	1,555
Transition to Independent Living			
TIL Regional Center Contracts	1,646,161	1,692,578	1,934,731
Student Fees	60,000	60,000	30,000
Interest Income	575	1,500	750
Total Transition to Independent Living Revenue	1,706,736	1,754,078	1,965,481
Capital Project Funding		[
Interest Income		<u> </u>	255.800
RES - Capital Project Funding Carryover]	1,640,803
		· ·	
Total Capital Project Revenue	-	·	1,896,603
SPECIAL FUND REVENUES	5,822,246	6,021,923	8,378,055
TOTAL - ALL FUNDS	34,065,869	34,910,697	<u>39,464,910</u>





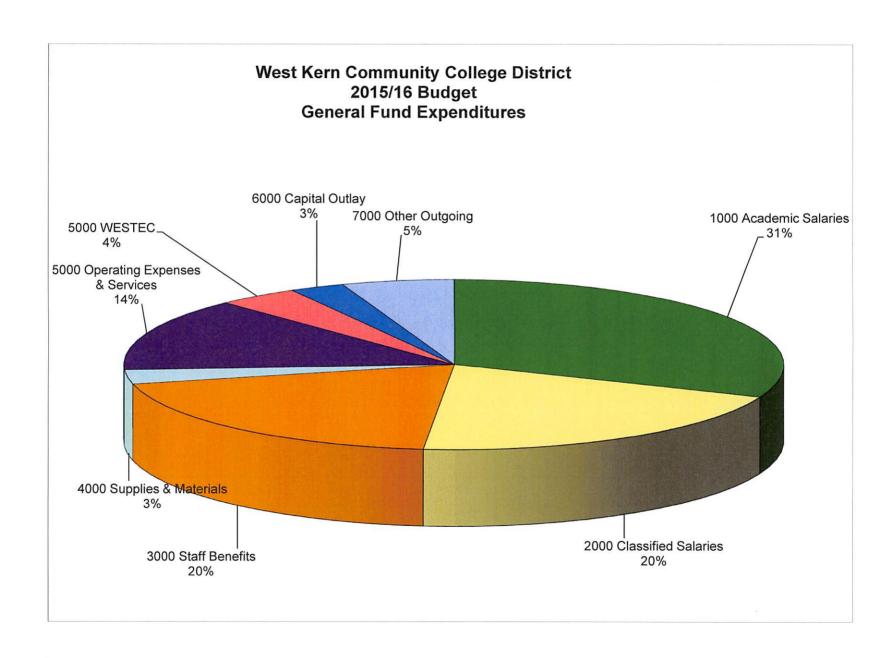
WEST KERN COMMUNITY COLLEGE DISTRICT PROPOSED BUDGET 2015 / 2016 LIST OF FUNDS BUDGETED

<u>FUND</u>	DESCRIPTION	<u> 101</u>	AL BUDGET
11	General Fund, Unrestricted	\$	23,749,011
12	General Fund, Restricted		7,337,844
31	Bookstore Enterprise Fund		1,322,839
32	Cafeteria Enterprise Fund		1,043,790
33	Child Development Center Fund		1,797,587
35	Dormitory Fund		350,200
36	Parking Fund		1,555
39	Transition to Independent Living Fund		1,965,481
43	Restricted Purpose Fund		1,896,603
	TOTAL ALL FUNDS	<u>\$</u>	39,464,910

West Kern Community College District 2015 / 2016 Budget Summary General Fund - Funds 11 & 12

Object Code	Description	2013 / 2014 Actual	2014 / 2015 Estimated Actuals	2015 / 2016 COMBINED Budget	2015 / 2016 UNRESTRICTED Budget	2015 / 2016 RESTRICTED Budget
8100	Federal Revenue	7,022,773	2,227,458	2,100,360	-	2,100,360
8600	State Income	13,894,828	8,658,293	15,448,218	11,286,777	4,161,441
8800	Local Income	3,808,257	14,186,528	12,505,458	12,462,234	43,224
8900	Reserves		579,668	1,032,819		1,032,819
Total for 8000:	Revenue	24,725,858	25,651,947	31,086,855	23,749,011	7,337,844
1000	Academic Salaries	8,416,095	9,006,372	9,697,473	7,977,942	1,719,531
Total for 1000:	Academic Salaries	8,416,095	9,006,372	9,697,473	7,977,942	1,719,531
2000	Classified Salaries	5,788,949	5,794,299	6,308,061	4,609,935	1,698,126
Total for 2000:	Classified Salaries	5,788,949	5,794,299	6,308,061	4,609,935	1,698,126
3000	Staff Benefits	5,057,855	5,382,498	6,131,792	4,947,132	1,184,660
Total for 3000:	Employee Benefits	5,057,855	5,382,498	6,131,792	4,947,132	1,184,660
4100	Textbooks	9,264	26,705	7,319	3,800	3,519
4200	Magazines / Periodicals	960	964	1,126	1,126	-
4300	Supplies (All categories)	751,785	635,183	798,783	421,474	377,309
4400	Food Supplies	25,484	23,019	29,675	23,575	6,100
Total for 4000:	Supplies and Materials	787,493	685,871	836,903	449,975	386,928

Object Code	Description	2013 / 2014 Actual	2014 / 2015 Estimated Actuals	2015 / 2016 COMBINED Budget	2015 / 2016 UNRESTRICTED Budget	2015 / 2016 RESTRICTED Budget
5200	Dues and Memberships	75,637	109,596	118,494	104,494	14,000
5300	Insurance	160,776	171,499	159,000	159,000	,000
5400	Legal, Election & Audit Expenses	91,404	126,650	267,464	267,464	•
5500	Personal & Consulting Services	587,536	405,306	514,953	182,138	332,815
5600	Rents, Leases & Repairs	2,855,538	2,975,641	2,682,393	1,941,713	740,680
5700	Travel & Conference Expenses	332,020	396,551	362,223	242,672	119,551
5800	Utilities / Housekeeping Services	522,875	505,226	535,270	516,770	18,500
5900	Other Operating Expenses	251,749	931,916	931,586	779,681	151,905
Total for 5000	: Operating Expenses and Services	4,877,535	5,622,385	5,571,383	4,193,932	1,377,451
6100	Sites and Site Improvements	_	_	3,500	3,500	_
6200	Buildings	20,110	6,038	313,342	15,500	297,842
6300	Library Books and Materials	26,514	16,312	17,000	-	17,000
6400	Equipment	447,226	456,274	504,488	151,324	353,164
Total for 6000	: Capital Outlay	493,850	478,624	838,330	170,324	668,006
7100	Debt Retirement / Other Financing	29,802	15,364	499,150	499,150	
7300	Transfers	520,000	450,000	457,816	457,816	- -
7400	Other Interest / Long-Term Debt	-			437,010	_
7500	Student Financial Aid	15,425	38,751	49,216	-	49,216
7600	Other Student Aid	82,850	65,077	83,176	-	83,176
7900	Reserves / Contingencies		749,130	613,555	442,805	170,750
Total for 7000	Other Outgoing Expenditures	648,077	1,318,322	1,702,913	1,399,771	303,142
		26,069,854	28,288,371	31,086,855	23,749,011	7,337,844
			-	-	-	•
	Net Change in Fund Balance	(1,343,996)				
	Fund Balance, Beginning of Year	8,548,719				
	Prior Period Adjustments	•				
	Fund Balance, End of Year	7,204,723				



West Kern Community College District 2015 /2016 Budget Summary SUPERINTENDENT / PRESIDENT

Object Code	Description	2013 / 2014 Actual	2014 / 2015 Estimated Actuals	2015 / 2016 COMBINED Budget	2015 / 2016 UNRESTRICTED Budget	2015 / 2016 RESTRICTED Budget
1200	Non Instructional Salaries, Regular Teac	331,040	348,476	457,785	457,785	-
1300	Instructional Salaries, Other	1,056	4,533	19,350	-	19,350
1400	Non Instructional Salaries, Other	181,187	87,711	87,366	74,466	12,900
Total for 1000:	Academic Salaries	513,283	440,720	564,501	532,251	32,250
2100	Non Instructional Salaries, Regular Stati	1,134,497	1,224,857	1,194,423	1,164,121	30,302
2200 2300	Instructional Aides, Regular Non Instructional Salaries, Other	20,795	108,822	- 80,000	80,000	-
Total for 2000:	Classified Salaries	1,155,292	1,333,679	1,274,423	1,244,121	30,302
3100	State Teachers Retirement System (STI	15,138	14,050	16,352	14,968	1,384
3200	Public Employees retirement System (P	150,394	170,080	180,922	175,040	5,882
3300	Old Age, Survivors, Disability and Health	559,417	517,114	543,321	539,335	3,986
3400	Health and Welfare Benefits	644,431	789,816	811,869	807,076	4,793
3500	State Unemployment Insurance	754	791	841	810	31
3600	Workers Compensation Insurance	15,113	15,635	18,420	17,736	684
Total for 3000:	Employee Benefits	1,385,247	1,507,486	1,571,725	1,554,965	16,760
4100	Textbooks	352	647	1,000	1,000	-
4200	Magazines / Periodicals	200	221	326	326	-
4300	Supplies (All categories)	41,424	29,821	39,777	33,165	6,612
4400	Food Supplies	5,325	9,735	8,825	8,825	·
Total for 4000:	Supplies and Materials	47,301	40,424	49,928	43,316	6,612

West Kern Community College District 2015 /2016 Budget Summary SUPERINTENDENT / PRESIDENT

Object Code	Deparintion	2013 / 2014	2014 / 2015 Estimated Actuals	2015 / 2016 COMBINED	2015 / 2016 UNRESTRICTED	2015 / 2016 RESTRICTED
5200	Dues and Memberships	Actual 46,424		Budget 71 400	Budget	Budget
	·	•	56,259	71,400	70,900	500
5400	Legal, Election & Audit Expenses	58,465	63,691	181,000	181,000	-
5500	Personal & Consulting Services	136,852	158,060	138,888	138,888	-
5600	Rents, Leases & Repairs	197,703	224,378	241,831	241,831	-
5700	Travel & Conference Expenses	43,834	40,043	32,700	32,700	-
5800	Utilities / Housekeeping Services	13	550	2,000	2,000	-
5900	Other Operating Expenses	93,133	650,885	703,643	649,963	53,680
Total for 5000:	Operating Expenses and Services	576,424	1,193,866	1,371,462	1,317,282	54,180
6400	Equipment	129,344	125,954	208,170	44,120	164,050
Total for 6000:	Capital Outlay	129,344	125,954	208,170	44,120	164,050
		3,806,891	4,642,129	5,040,209	4,736,055	304,154

West Kern Community College District 2015 /2016 Budget Summary INSTRUCTION

Object Code	Description	2013 / 2014 Actual	2014 / 2015 Estimated Actuals	2015 / 2016 COMBINED Budget	2015 / 2016 UNRESTRICTED Budget	2015 / 2016 RESTRICTED Budget
1100	Instructional Salaries, Regular Teaching	3,442,484	3,682,169	3,778,536	3,778,536	-
1200	Non Instructional Salaries, Regular Teac	644,773	708,270	841,377	330,148	511,229
1300	Instructional Salaries, Other	2,128,340	2,160,129	2,266,887	2,257,887	9,000
1400	Non Instructional Salaries, Other	342,866	432,629	495,205	247,458	247,747
Total for 1000:	Academic Salaries	6,558,463	6,983,197	7,382,005	6,614,029	767,976
2100	Non Instructional Salaries, Regular Stati	1,280,179	1,079,281	1,379,581	509,622	869,959
2200	Instructional Aides, Regular	323,371	376,226	346,583	346,583	-
2300	Non Instructional Salaries, Other	85,263	67,516	181,924	113,924	68,000
2400	Instructional Aides, Other	34,552	39,232	89,012	89,012	-
Total for 2000:	Classified Salaries	1,723,365	1,562,255	1,997,100	1,059,141	937,959
3100	State Teachers Retirement System (STI	503,023	655,551	727,537	669,061	58,476
3200	Public Employees retirement System (P	171,071	171,744	186,809	105,272	81,537
3300	Old Age, Survivors, Disability and Health	223,029	198,790	226,433	158,296	68,137
3400	Health and Welfare Benefits	1,235,991	1,212,251	1,487,898	1,090,471	397,427
3500	State Unemployment Insurance	4,011	3,165	4,341	3.626	715
3600	Workers Compensation Insurance	80,208	62,201	96,303	81,174	15,129
Total for 3000:	Employee Benefits	2,217,333	2,303,702	2,729,321	2,107,900	621,421
4100	Textbooks	7,680	1,032	3,000	2,000	1,000
4200	Magazines / Periodicals	760	743	800	800	-
4300	Supplies (All categories)	384,758	302,336	478,412	184,758	293,654
4400	Food Supplies	5,532	4,954	6,600	6,600	
Total for 4000:	Supplies and Materials	398,730	309,065	488,812	194,158	294,654

West Kern Community College District 2015 /2016 Budget Summary INSTRUCTION

Object Code	Description	2013 / 2014 Actual	2014 / 2015 Estimated Actuals	2015 / 2016 COMBINED Budget	2015 / 2016 UNRESTRICTED Budget	2015 / 2016 RESTRICTED Budget
5200	Dues and Memberships	12,266	32,904	30,482	18,482	12,000
5500	Personal & Consulting Services	366,848	163,999	283,659	8,000	275,659
5600	Rents, Leases & Repairs	2,350,168	2,364,879	2,100,005	1,395,169	704,836
5700	Travel & Conference Expenses	111,238	184,158	123,696	61,850	61,846
5800	Utilities / Housekeeping Services	21,853	19,600	20,720	2,220	18,500
5900	Other Operating Expenses	78,728	141,410	11,350	3,950	7,400
Total for 5000:	Operating Expenses and Services	2,941,101	2,906,950	2,569,912	1,489,671	1,080,241
6200	Buildings	-	6,038	297,842	-	297,842
6300	Library Books and Materials	26,514	16,312	17,000	-	17,000
6400	Equipment	237,246	301,340	126,356	44,140	82,216
Total for 6000:	Capital Outlay	263,760	323,690	441,198	44,140	397,058
7100	Debt Retirement / Other Financing		<u> </u>	484,000	484,000	
Total for 7000:	Other Outgoing Expenditures	-	-	484,000	484,000	-
		14,102,752	14,388,859	16,092,348	11,993,039	4,099,309

West Kern Community College District 2015 /2016 Budget Summary STUDENT SERVICES

Object Code	Description	2013 / 2014 Actual	2014 / 2015 Estimated Actuals	2015 / 2016 COMBINED Budget	2015 / 2016 UNRESTRICTED Budget	2015 / 2016 RESTRICTED Budget
1200	Non Instructional Salaries, Regular Tead	977,614	1,034,901	1,306,072	541,687	764,385
1300	Instructional Salaries, Other	166,035	370,429	252,106	97,186	154,920
1400	Non Instructional Salaries, Other	25,664	23,063	34,554	34,554	
Total for 1000:	Academic Salaries	1,169,313	1,428,393	1,592,732	673,427	919,305
2100	Non Instructional Salaries, Regular Stati	1,334,565	1,341,822	1,524,974	1,006,875	518,099
2200	Instructional Aides, Regular	42,648	43,801	43,375	20,229	23,146
2300	Non Instructional Salaries, Other	493,260	473,614	322,755	134,135	188,620
2400	Instructional Aides, Other		1,446			-
Total for 2000:	Classified Salaries	1,870,473	1,860,683	1,891,104	1,161,239	729,865
3100	State Teachers Retirement System (STF	70,848	81,761	101,667	52,427	49,240
3200	Public Employees retirement System (Pl	172,225	194,615	251.982	139,167	112,815
3300	Old Age, Survivors, Disability and Health	153,890	166,631	153,468	90,342	63,126
3400	Health and Welfare Benefits	511,172	579,325	701,985	398,407	303,578
3500	State Unemployment Insurance	1,309	1,480	2,016	1,250	766
3600	Workers Compensation Insurance	29,717	31,518	36,648	19,694	16,954
Total for 3000:	Employee Benefits	939,161	1,055,330	1,247,766	701,287	546,479
4100	Textbooks	1,232	24,958	3,219	700	2,519
4200	Magazines / Periodicals	-	-	-	-	-
4300	Supplies (All categories)	184,231	146,241	133,941	56,898	77,043
4400	Food Supplies	14,006	7,707	12,600	6,500	6,100
Total for 4000:	Supplies and Materials	199,469	178,906	149,760	64,098	85,662

West Kern Community College District 2015 /2016 Budget Summary STUDENT SERVICES

Object Code	Description	2013 / 2014 Actual	2014 / 2015 Estimated Actuals	2015 / 2016 COMBINED Budget	2015 / 2016 UNRESTRICTED Budget	2015 / 2016 RESTRICTED Budget
5200	Dues and Memberships	15,498	18,196	14,407	12,907	1,500
5500	Personal & Consulting Services	74,577	55,302	65,156	8,000	57,156
5600	Rents, Leases & Repairs	143,667	169,535	146,642	110,798	35,844
5700	Travel & Conference Expenses	111,101	102,620	126,902	69,197	57,705
5800	Utilities / Housekeeping Services	3,126	2,987	3,000	3,000	- -
5900	Other Operating Expenses	30,168	89,238	165,773	74,948	90,825
Total for 5000:	Operating Expenses and Services	378,137	437,878	521,880	278,850	243,030
6100	Sites and Site Improvements	_	_	_	_	_
6200	Buildings	-	_	_	_	_
6400	Equipment	68,779	22,696	45,565	13,514	32,051
Total for 6000:	Capital Outlay	68,779	22,696	45,565	13,514	32,051
7100	Debt Retirement / Other Financing	26,970	12,000	12,000	12,000	_
7500	Student Financial Aid	15,425	38,751	49,216	12,000	49,216
7600	Other Student Aid	82,850	65,077	83,176		83,176
Total for 7000:	Other Outgoing Expenditures	125,245	115,828	144,392	12,000	132,392
		4,750,577	5,099,714	5,593,199	2,904,415	2,688,784

West Kern Community College District 2015 /2016 Budget Summary ADMINISTRATIVE SERVICES

Object Code	Description	2013 / 2014 Actual	2014 / 2015 Estimated Actuals	2015 / 2016 COMBINED Budget	2015 / 2016 UNRESTRICTED Budget	2015 / 2016 RESTRICTED Budget
1200	Non Instructional Salaries, Regular Teac	175,036	154,062	158,235	158,235	
Total for 1000:	Academic Salaries	175,036	154,062	158,235	158,235	-
2100	Non Instructional Salaries, Regular Statı	939,953	912,404	1,014,283	1,014,283	-
2300	Non Instructional Salaries, Other	99,866	125,278	131,151	131,151	-
Total for 2000:	Classified Salaries	1,039,819	1,037,682	1,145,434	1,145,434	-
3100	State Teachers Retirement System (STI	12,710	13,943	16,979	16,979	-
3200	Public Employees retirement System (P	107,165	104,541	121,138	121,138	-
3300	Old Age, Survivors, Disability and Health	75,297	73,569	91,934	91,934	-
3400	Health and Welfare Benefits	308,534	311,880	337,948	337,948	-
3500	State Unemployment Insurance	553	543	658	658	-
3600	Workers Compensation Insurance	11,855	11,504	14,323	14,323	-
Total for 3000:	Employee Benefits	516,114	515,980	582,980	582,980	-
4100	Textbooks	-	68	100	100	-
4300	Supplies (All categories)	141,372	156,785	146,653	146,653	-
4400	Food Supplies	621	623	1,650	1,650	-
Total for 4000:	Supplies and Materials	141,993	157,476	148,403	148,403	-

West Kern Community College District 2015 /2016 Budget Summary ADMINISTRATIVE SERVICES

Object		2013 / 2014	2014 / 2015	2015 / 2016 COMBINED	2015 / 2016 UNRESTRICTED	2015 / 2016 RESTRICTED
Code	Description	Actual	Estimated Actuals	Budget	Budget	Budget
5200	Dues and Memberships	1,449	2,237	2,205	2,205	-
5300	Insurance	160,776	171,499	159,000	159,000	-
5400	Legal, Election & Audit Expenses	32,939	62,959	86,464	86,464	-
5500	Personal & Consulting Services	9,259	27,945	27,250	27,250	-
5600	Rents, Leases & Repairs	164,000	216,849	193,915	193,915	-
5700	Travel & Conference Expenses	65,847	69,730	78,925	78,925	-
5800	Utilities / Housekeeping Services	497,883	482,089	509,550	509,550	-
5900	Other Operating Expenses	49,720	50,383	50,820	50,820	-
Total for 5000:	Operating Expenses and Services	981,873	1,083,691	1,108,129	1,108,129	-
6100	Sites and Site Improvements	-	-	3,500	3,500	-
6200	Buildings	20,110	-	15,500	15,500	•
6400	Equipment	11,857	6,284	124,397	49,550	74,847
Total for 6000:	Capital Outlay	31,967	6,284	143,397	68,550	74,847
7100	Debt Retirement / Other Financing	2,832	3,364	3,150	3,150	
7300	Transfers	520,000	450,000	457,816	457,816	-
7400	Other Interest / Long-Term Debt	520,000	450,000	757,010	-	_
7500	Student Financial Aid	_	_	_	-	_
7600	Other Student Aid	_	_	_	_	_
7900	Reserves / Contingencies		749,130	613,555	442,805	170,750
Total for 7000:	Other Outgoing Expenditures	522,832	1,202,494	1,074,521	903,771	170,750
		3,409,634	4,157,669	4,361,099	4,115,502	245,597

West Kern Community College District 2015/2016 Budget Summary Bookstore - Fund 31

Object Code	Description	2013 / 2014 Actual	2014 / 2015 Estimated Actuals	2015 / 2016 Budget
8841	Bookstore Sales	1,027,825	1,075,275	1,222,639
8600	State Revenue	-	-	-
8800	Local Revenue	703	69,432	100,200
	Interfund Transfers			-
Total for 8000:	Revenue	1,028,528	1,144,707	1,322,839
1200	Non Instructional Salaries, Regular Teaching	9,724	8,559	8,791
	Academic Salaries	9,724	8,559	8,791
2000	Classified Salaries	180,757	176,602	222,302
	Classified Salaries	180,757	176,602	222,302
3000	Staff Benefits	66,780	70,154	108,176
	Employee Benefits	66,780	70,154	108,176
4100	Books	558,861	656,598	660,000
4300	Supplies (All categories)	57,313	77,892	74,750
	Food Supplies	210	195	450
	Supplies and Materials	616,384	734,685	735,200
5200	Dues and Memberships	670	1,104	1,200
5600	Rents, Leases & Repairs	72,205	78,544	73,984
	Travel & Conference Expenses			1,250
5800	Utilities / Housekeeping Services	11,441	11,041	17,011
	Other Operating Expenses	18,111	82,287	102,825
	Operating Expenses and Services	102,427	172,976	196,270
6200	Buildings	-	-	500
	Equipment	697	1,150	11,600
Total for 6000:		697	1,150	12,100
7100	Debt Retirement / Other Financing	21,120	30,276	40,000
Total for 7000:	Other Outgoing Expenditures	21,120	30,276	40,000
		997,889	1,194,402	1,322,839
	Net Change in Fund Balance	30,639	(49,695)	-
	Fund Balance, Beginning of Year	1,477,706	1,508,345	
	Prior Period Adjustments	-		
	Fund Balance, End of Year	1,508,345	1,458,650	

West Kern Community College District 2015/2016 Budget Summary Cafeteria - Fund 32

Object Code	Description	2013 / 2014 Actual	2014 / 2015 Estimated Actuals	2015 / 2016 Budget
8841	Cafeteria Sales	206,767	192,261	205,000
8889	Dorm Student Sales	310,522	359,940	380,744
8800	Local Revenue	328	295	230
8981	Interfund Transfers	152,784	450,000	457,816
Total for 8000:	Revenue	670,401	1,002,496	1,043,790
1200	Non Instructional Salaries, Popular Teaching	9,724	8,559	8,791
	Non Instructional Salaries, Regular Teaching Academic Salaries	9,724	8,559	8,791
		5,	2,222	5,. 5 .
2000	Classified Salaries	326,941	334,015	362,367
Total for 2000:	Classified Salaries	326,941	334,015	362,367
3000	Staff Benefits	137,584	142,723	151,157
	Employee Benefits	137,584	142,723	151,157
4300	Supplies (All categories)	9,251	1,980	8,225
4400	Food Supplies	491,208	516,697	500,000
	Supplies and Materials	500,459	518,677	508,225
5200	Dues and Memberships	55	66	125
5600	Rents, Leases & Repairs	3,912	2,733	3,500
5700	Travel & Conference Expenses	238	_,	-
5800	Utilities / Housekeeping Services	-	-	300
5900	Other Operating Expenses	419	4,563	6,325
Total for 5000:	Operating Expenses and Services	4,624	7,362	10,250
6400	Equipment	_	848	3,000
	Capital Outlay	-	848	3,000
	-	979,332	1,012,184	1,043,790
	Net Change in Fund Balance	(308,931)	(9,688)	-
	Fund Balance, Beginning of Year	238,364	(70,567)	
	Prior Period Adjustments Fund Balance, End of Year	(70,567)	(80,255)	
	r and building, bild of 1001	(10,001)	(00,200)	

West Kern Community College District 2015/2016 Budget Summary Child Development Center - Fund 33

Object Code	Description	2013 / 2014 Actual	2014 / 2015 Estimated Actuals	2015 / 2016 Budget
8100	Federal Revenue / Food Program	150,000	150,000	150,000
8600	State Revenue / Contracts	1,585,547	1,570,997	1,647,137
8800	Local Revenue	17,896	12,219	450
8981	Interfund Transfers	-	-	-
Total for 8000	Revenue	1,753,443	1,733,216	1,797,587
1000	Academic Salaries	181,482	93,862	160,807
Total for 1000	Academic Salaries	181,482	93,862	160,807
2000	Classified Salaries	1,098,427	1,281,673	929,717
	Classified Salaries	1,098,427	1,281,673	929,717
3000	Staff Benefits	471,482	516,067	483,154
Total for 3000	: Employee Benefits	471,482	516,067	483,154
4300	Supplies (All categories)	30,172	22,252	6,646
4400	Food Supplies	154,074	112,166	150,000
	Supplies and Materials	184,246	134,418	156,646
5600	Rents, Leases & Repairs	8,235	21,089	610
5700	Travel & Conference Expenses	43	, -	-
5800	Utilities / Housekeeping Services	67,385	49,670	62,765
5900	Other Operating Expenses	4,332	2,501	2,188
Total for 5000	Operating Expenses and Services	79,995	73,260	65,563
6100	Site Improvements	-	-	-
6400	Equipment	7,910	535	1,700
Total for 6000	Capital Outlay	7,910	535	1,700
		2,023,542	2,099,815	1,797,587
	Net Change in Fund Balance	(270,099)	(366,599)	-
	Fund Balance, Beginning of Year	(796,334)	(1,066,433)	
	Prior Period Adjustments	-	-	
	Fund Balance, End of Year	(1,066,433)	(1,433,032)	

West Kern Community College District 2015/2016 Budget Summary Dormitories - Fund 35

Object Code	Description 2013 / 2014 Actual		2014 / 2015 Estimated Actuals	2015 / 2016 Budget	
8873	Local Revenue / Dorm Fees	219,406	298,080	350,000	
8800	Local Revenue	4,244	975	200	
Total for 8000:	Revenue	223,650	299,055	350,200	
4300	Supplies (All categories)	9,056	8,060	19,000	
Total for 4000:	Supplies and Materials	9,056	8,060	19,000	
5500	Consulting	463,433	-	-	
5600	Rents, Leases & Repairs	79,133	140,174	190,000	
5700	Travel & Conference Expenses	6,667	3,643	6,000	
5800	Utilities / Housekeeping Services	25,198	37,749	62,000	
5900	Other Operating Expenses	354	96	, -	
Total for 5000:	Operating Expenses and Services	574,785	181,662	258,000	
6400	Equipment	17,942	728,214	28,000	
Total for 6000:	Capital Outlay	17,942	728,214	28,000	
7900	Reserve for Contingencies	-	-	45,200	
Total for 7000:	Other Outgoing Expenditures	-	-	45,200	
		601,783	917,936	350,200	
	Net Change in Fund Balance	(378,133)	(618,881)	-	
	Fund Balance, Beginning of Year	1,265,529	887,396		
	Prior Period Adjustments	. ,	-		
	Fund Balance, End of Year	887,396	268,515		

West Kern Community College District 2015/2016 Budget Summary Parking - Fund 36

Object Code	Description	2013 / 2014 Actual	2014 / 2015 Estimated Actuals	2015 / 2016 Budget
8800	Local Revenue	316	220	275
RES	Parking Revenue Carryover	-	-	1,280
Total for 8000:	Revenue	316	220	1,555
4300	Supplies (All categories)	1,264	1,536	1,535
Total for 4000:	Supplies and Materials	1,264	1,536	1,535
5000	Operating Expenses	-	-	20
Total for 5000:	Operating Expenses and Services	<u>-</u>	-	20
6100	Site Improvements	-	-	-
Total for 6000:	Capital Outlay	-	-	_
		1,264	1,536	1,555
	Net Change in Fund Balance	(948)	(1,316)	-
	Fund Balance, Beginning of Year	68,457	67,509	
	Prior Period Adjustments		_ _	
	Fund Balance, End of Year	67,509	66,193	

West Kern Community College District 2015/2016 Budget Summary Transition to Independent Living - Fund 39

Object Code	Description	2013 / 2014 Actual	2014 / 2015 Estimated Actuals	2015 / 2016 Budget
8600	State Revenue / Regional Center Fees	1,401,543	1,659,210	1,934,731
8800	Local Revenue	440,656	163,450	30,750
8900	Interfund Transfers	•	· -	, <u> </u>
Total for 8000:	Revenue	1,842,199	1,822,660	1,965,481
1000	Academic Salaries	112,195	132,500	142,627
Total for 1000:	Academic Salaries	112,195	132,500	142,627
2000	Classified Salaries	1,063,323	1,058,239	1,073,846
Total for 2000:	Classified Salaries	1,063,323	1,058,239	1,073,846
3000	Staff Benefits	408,649	411,448	473,216
Total for 3000:	Employee Benefits	408,649	411,448	473,216
4200	Magazines / Periodicals	_	115	_
4300	Supplies (All categories)	61,988	31,030	62,070
4400	Food Supplies	769	55	1,500
Total for 4000:	Supplies and Materials	62,757	31,200	63,570
5200	Dues and Memberships	350	941	1,000
5400	Legal, Election & Audit Expenses	7,477	-	· •
5500	Consulting	4,215	220	4,500
5600	Rents, Leases & Repairs	26,461	30,978	31,500
5700	Travel & Conference Expenses	39,745	28,762	32,500
5800	Utilities / Housekeeping Services	64,786	44,328	60,959
5900	Other Operating Expenses	7,064	12,143	2,250
Total for 5000:	Operating Expenses and Services	150,098	117,372	132,709
6100	Site Improvements	_	-	-
6400	Equipment	2,922	7,326	4,823
Total for 6000:	Capital Outlay	2,922	7,326	4,823
7100	Debt Retirement / Other Financing			
7200	Intrafund Transfers	2,100,000	60,000	74,690
Total for 7000:	Other Outgoing Expenditures	2,100,000	60,000	74,690
		3,899,944	1,818,085	1,965,481
	Net Change in Fund Balance	(2,057,745)	4,575	-
	Fund Balance, Beginning of Year Prior Period Adjustments	17,621	(2,040,124)	
	Fund Balance, End of Year	(2,040,124)	(2,035,549)	
	i una Dalance, Liiu vi Teal	(2,040,124)	(Z,U30,0 48)	

West Kern Community College District 2015/2016 Budget Summary Restricted Purpose - Fund 43

Object Code	Description	2013 / 2014 2014 / 201 Actual Estimated Ac		2015 / 2016 Budget	
8800	Local Revenue	341,143	298,471	255,800	
RES	Parking Revenue Carryover	-	-	1,640,803	
Total for 8000:	Revenue	341,143	298,471	1,896,603	
7100 Total for 7000:	Debt Retirement / Other Financing Other Outgoing Expenditures	2,205,266 2,205,266 2,205,266	2,202,714 2,202,714 2,202,714	1,896,603 1,896,603 1,896,603	
	Net Change in Fund Balance Fund Balance, Beginning of Year Prior Period Adjustments Fund Balance, End of Year	(1,864,123) 21,632,565 - 19,768,442	(1,904,243) 19,768,442 	-	

WEST KERN COMMUNITY COLLEGE DISTRICT ANNUAL BUDGET BY ORGANIZATION CODE 2015 / 2016

*** DISTRICT / GOVERNING BOARD *** 2014 /2015 2015 /2016

Account N	Number			2014 /2015	2015 /2016		
Fund C)rganiz. A	CCOUNT	Program Description	Est. Actuals	Budget	Unrestricted	Restricted
11000	101	1210	66004 ACAD SALARIES REG ADMIN & SUPERV	100,216	93,316	93,316	-
11000	101	2110	66004 SALARY CLASS ADMIN & SUPERV	46,766	47,505	47,505	-
11000	101	3210	66004 PERS BENEFITS - INSTRUCTIONAL	13,470	•	•	-
11000	101	3220	66004 PERS BENEFITS - NONINSTRUCTIONAL	6,325	16,683	16,683	-
11000	101	3310	66004 OASDI INSTRUCTIONAL	3,632	-	•	-
11000	101	3320	66004 OASDI NONINSTRUCTIONAL	3,578	10,773	10,773	-
11000	101	3410	66004 HEALTH - INSTRUCTIONAL	7,919	-	•	•
11000	101	3420	66004 HEALTH - NONINSTRUCTIONAL	9,018	17,831	17,831	-
11000	101	3510	66004 STATE UNEMPLOYMENT - INSTRUCTIONAL	43	-	-	•
11000	101	3520	66004 STATE UNEMPLOYMENT - NONINSTRUCTIONAL	23	70	70	-
11000	101	3610	66004 WORKERS COMP - INSTRUCTIONAL	845	-	-	•
11000	101	3620	66004 WORKERS COMP - NONINSTRUCTIONAL	454	1,540	1,540	-
11000	101	4320	66004 OTHER SUPPLIES	303	300	300	-
11000	101	4410	66004 FOOD SUPPLIES	1,000	1,000	1,000	-
11000	101	5410	66004 ELECTION EXPENSES	31	1,000	1,000	-
11000	101	5510	66004 CONSULTANT	3,000	3,000	3,000	-
11000	101	5710	66004 EMPLOYEES TRAVEL / CONFERENCE	47	1,000	1,000	-
11000	101	5720	66004 GOVERNING BOARD	10,310	10,000	10,000	-
11000	101	5970	66004 ADVERTISING	-	1,000	1,000	-
11000	101	6415	66004 COMPUTER EQUIPMENT	-	3,370	3,370	-
			Total for District / Governing Board:	206,980	208,388	208,388	-

*** SUPERINTENDENT / PRESIDENT ***

Accoun	t Number			2014 /2015	2015 /2016		
Fund	Organiz. A	\ccount F	Program Description	Est. Actuals	Budget	Unrestricted	Restricted
11000	110	1210	66004 ACAD SALARIES REG ADMIN & SUPERV	54,887	56,552	56,552	•
11000	110	1210	68400 ACAD SALARIES REG ADMIN & SUPERV	18,438	19,185	19,185	-
11000	110	1210	68900 ACAD SALARIES REG ADMIN & SUPERV	18,438	19,185	19,185	-
11000	110	1210	71005 ACAD SALARIES REG ADMIN & SUPERV	27,658	28,777	28,777	-
11000	110	2110	66003 SALARY CLASS ADMIN & SUPERV	43,104	43,704	43,704	-
11000	110	2110	68900 SALARY CLASS ADMIN & SUPERV	1,831	1,900	1,900	-
11000	110	2110	71005 SALARY CLASS ADMIN & SUPERV	1,831	1,900	1,900	-
11000	110	2180	66003 FULL BENEFITS EMPLOYEES	17,789	18,581	18,581	-
11000	110	2190	66003 SALARY CLASS NONINSTR LIMBEN	93	-	-	-
11000	110	2370	66003 SHORT-TERM SUBSTITUTES	387	-	-	-
11000	110	3210	66004 PERS BENEFITS - INSTRUCTIONAL	5,012	-	-	-
11000	110	3210	68400 PERS BENEFITS - INSTRUCTIONAL	2,170	-	-	-
11000	110	3210	68900 PERS BENEFITS - INSTRUCTIONAL	2,170	-	-	-
11000	110	3210	71005 PERS BENEFITS - INSTRUCTIONAL	3,256	-	-	-

Account N	Number			2014 /2015	2015 /2016		
Fund C	rganiz. A	Account	Program Description	Est. Actuals	Budget	Unrestricted	Restricted
11000	110	3220	66003 PERS BENEFITS - NONINSTRUCTIONAL	7,212	7,379	7,379	-
11000	110	3220	66004 PERS BENEFITS - NONINSTRUCTIONAL	-	6,700	6,700	-
11000	110	3220	68400 PERS BENEFITS - NONINSTRUCTIONAL	-	2,228	2,228	-
11000	110	3220	68900 PERS BENEFITS - NONINSTRUCTIONAL	216	2,498	2,498	_
11000	110	3220	71005 PERS BENEFITS - NONINSTRUCTIONAL	216	3,634	3,634	-
11000	110	3310	66004 OASDI INSTRUCTIONAL	2,213	-	•	-
11000	110	3310	68400 OASDI INSTRUCTIONAL	743	-	-	-
11000	110	3310	68900 OASDI INSTRUCTIONAL	743	-	_	-
11000	110	3310	71005 OASDI INSTRUCTIONAL	1,115	-	-	-
11000	110	3320	66003 OASDI NONINSTRUCTIONAL	4,695	4,765	4,765	-
11000	110	3320	66004 OASDI NONINSTRUCTIONAL	-	4,326	4,326	-
11000	110	3320	68400 OASDI NONINSTRUCTIONAL	-	1,439	1,439	-
11000	110	3320	68900 OASDI NONINSTRUCTIONAL	140	1,613	1,613	-
11000	110	3320	71005 OASDI NONINSTRUCTIONAL	140	2,347	2,347	-
11000	110	3410	66004 HEALTH - INSTRUCTIONAL	4,052	· -	· -	-
11000	110	3410	68400 HEALTH - INSTRUCTIONAL	1,842	-	-	_
11000	110	3410	68900 HEALTH - INSTRUCTIONAL	1,842	-	-	-
11000	110	3410	71005 HEALTH - INSTRUCTIONAL	2,763	-	-	-
11000	110	3420	66003 HEALTH - NONINSTRUCTIONAL	17,702	18,091	18,091	-
11000	110	3420	66004 HEALTH - NONINSTRUCTIONAL	-	4,218	4,218	-
11000	110	3420	68400 HEALTH - NONINSTRUCTIONAL	-	1,917	1,917	-
11000	110	3420	68900 HEALTH - NONINSTRUCTIONAL	361	2,301	2,301	•
11000	110	3420	71005 HEALTH - NONINSTRUCTIONAL	361	3,259	3,259	-
11000	110	3510	66004 STATE UNEMPLOYMENT - INSTRUCTIONAL	25	-	•	-
11000	110	3510	68400 STATE UNEMPLOYMENT - INSTRUCTIONAL	9	-	-	-
11000	110	3510	68900 STATE UNEMPLOYMENT - INSTRUCTIONAL	9	-	-	_
11000	110	3510	71005 STATE UNEMPLOYMENT - INSTRUCTIONAL	14	-	-	-
11000	110	3520	66003 STATE UNEMPLOYMENT - NONINSTRUCTIONAL	31	31	31	-
11000	110	3520	66004 STATE UNEMPLOYMENT - NONINSTRUCTIONAL	-	28	28	-
11000	110	3520	68400 STATE UNEMPLOYMENT - NONINSTRUCTIONAL	-	9	9	-
11000	110	3520	68900 STATE UNEMPLOYMENT - NONINSTRUCTIONAL	1	11	11	-
11000	110	3520	71005 STATE UNEMPLOYMENT - NONINSTRUCTIONAL	1	15	15	-
11000	110	3610	66004 WORKERS COMP - INSTRUCTIONAL	493	-	-	-
11000	110	3610	68400 WORKERS COMP - INSTRUCTIONAL	179	-	-	-
11000	110	3610	68900 WORKERS COMP - INSTRUCTIONAL	179	-	-	-
11000	110	3610	71005 WORKERS COMP - INSTRUCTIONAL	269	_	-	-
11000	110	3620	66003 WORKERS COMP - NONINSTRUCTIONAL	596	681	681	-
11000	110	3620	66004 WORKERS COMP - NONINSTRUCTIONAL	-	618	618	-
11000	110	3620	68400 WORKERS COMP - NONINSTRUCTIONAL	-	206	206	-
11000	110	3620	68900 WORKERS COMP - NONINSTRUCTIONAL	18	231	231	-
11000	110	3620	71005 WORKERS COMP - NONINSTRUCTIONAL	18	335	335	_
11000	110	4120	66003 PROFESSIONAL BOOKS	147	325	325	-
11000	110	4211	66003 PERIODICALS	70	200	200	-
11000	110	4310	66003 SUPPLIES, NONINSTRUCTIONAL	3,200	3,000	3,000	_
11000	110	4316	66003 SUPPLIES, GAS, OIL	23	-	-	-
11000	110	4318	66003 PRINTING SUPPLIES	1,846	2,000	2,000	-
11000	110	4410	66003 FOOD SUPPLIES	273	325	325	-
11000	110	5430	66003 LEGAL EXPENSE (INCLUDING LEGAL ADS)	-	25,000	25,000	-
		_	· · · · · · · · · · · · · · · · · · ·		,		

Account I	Number			2014 /2015	2015 /2016		
Fund C	Organiz. A	ccount	Program Description	Est. Actuals	Budget	Unrestricted	Restricted
11000	110	5505	66003 IN HOUSE TRAINING / CONFERENCE	-	1,500	1,500	_
11000	110	5510	66003 CONSULTANT	30	14,800	14,800	-
11000	110	5513	66003 COLLECTIVE BARGAINING	-	500	500	-
11000	110	5641	66003 CONTRACTS	119	350	350	-
11000	110	5710	66003 EMPLOYEES TRAVEL / CONFERENCE	11,861	10,000	10,000	-
11000	110	5940	66003 POSTAGE, FREIGHT	248	250	250	-
11000	110	5970	66003 ADVERTISING	474	600	600	-
11000	110	5990	66003 OTHER SERVICES	6,000	10,000	10,000	-
11000	110	6415	66005 COMPUTER EQUIPMENT	308	500	500	-
11972	110	5430	66003 LEGAL EXPENSES	•	50,000	50,000	<u> </u>
			Total for Superintendent / President:	269,861	378,014	378,014	-

*** INSTITUTIONAL DEVELOPMENT ***

Account	Number			2014 /2015	2015 /2016		
Fund (Organiz. A	ccountf	Program Description	Est. Actuals	Budget	Unrestricted	Restricted
11000	111	1490	66002 NONINSTRUCTIONAL SALARIES, OTHER	9,846	10,466	10,466	-
11000	111	3110	66002 STRS BENEFITS - INSTRUCTIONAL	874	1,123	1,123	_
11000	111	3310	66002 OASDI INSTRUCTIONAL	143	152	152	-
11000	111	3510	66002 STATE UNEMPLOYMENT - INSTRUCTIONAL	5	5	5	-
11000	111	3610	66002 WORKERS COMP - INSTRUCTIONAL	96	114	114	-
11000	111	4120	66002 PROFESSIONAL BOOKS	-	175	175	-
11000	111	4310	66002 SUPPLIES, NONINSTRUCTIONAL	1,500	2,000	2,000	-
11000	111	4318	66002 PRINTING SUPPLIES	3,441	7,000	7,000	-
11000	111	4410	66002 FOOD SUPPLIES	6,000	7,000	7,000	-
11000	111	5210	66002 DUES AND MEMBERSHIPS	55,455	70,000	70,000	-
11000	111	5510	66002 CONSULTANT	76,500	59,588	59,588	-
11000	111	5710	66002 EMPLOYEES TRAVEL / CONFERENCE	2,200	2,200	2,200	-
11000	111	5940	66002 POSTAGE, FREIGHT (SHIPPING IN)	· -	150	150	-
11972	111	5415	66002 ACCREDITATION EXPENSES	2,500	30,000	30,000	
			Total for Institutional Development:	158,560	189,973	189,973_	

*** ITS DEVELOPMENT ***

Accoun	t Number			2014 /2015	2015 /2016		
Fund	Organiz. A	\ccount F	Program Description	Est. Actuals	Budget	Unrestricted	Restricted
11000	112	2110	67800 SALARY CLASS ADMIN & SUPERV	30,689	31,516	31,516	-
11000	112	2180	67800 NONINSTRUCTION FULL BENEFIT EMPLOYEES	331,144	341,448	341,448	-
11000	112	2180	71005 NONINSTRUCTION FULL BENEFIT EMPLOYEES	3	-	-	-
11000	112	3220	67800 PERS BENEFITS - NONINSTRUCTIONAL	42,561	44,185	44,185	-
11000	112	3320	67800 OASDI NONINSTRUCTIONAL	27,543	28,532	28,532	-
11000	112	3420	67800 HEALTH - NONINSTRUCTIONAL	95,016	105,452	105,452	-
11000	112	3520	67800 STATE UNEMPLOYMENT - NONINSTRUCTIONAL	180	186	186	-
11000	112	3620	67800 WORKERS COMP - NONINSTRUCTIONAL	3,494	4,078	4,078	-

Account N	Number			2014 /2015	2015 /2016		
Fund O)rganiz. A	ccount	Program Description	Est. Actuals	Budget	Unrestricted	Restricted
11000	112	4120	67800 PROFESSIONAL BOOKS	500	500	500	_
11000	112	4310	67800 SUPPLIES, NONINSTRUCTIONAL	100	100	100	-
11000	112	5710	67800 EMPLOYEES TRAVEL / CONFERENCE	1,187	2,000	2,000	-
11000	112	6412	67800 NEW EQUIPMENT (UNDER \$5,000)	10,648	4,000	4,000	-
			Total for	ITS Development: 543,065	561.997	561,997	

*** ITS OPERATIONS ***

Account	Number		113 OFEIGHOR	2014 /2015	2015 /2016		
Fund (Organiz. A	ccount	Program Description	Est. Actuals	Budget	Unrestricted	Restricted
11000	113	2110		79,931	81,941	81,941	-
11000	113	2110	71005 SALARY CLASS ADMIN & SUPERV	12,223	12,606	12,606	-
11000	113	2180	67801 NONINSTRUCTION FULL BENEFIT EMPLOYEES	259,167	272,513	272,513	-
11000	113	2180	71005 NONINSTRUCTION FULL BENEFIT EMPLOYEES	7,444	7,581	7,581	-
11000	113	2361	67801 STUDENT WORKER SALARIES	23,886	-	-	-
11000	113	2365	67801 STUDENTS - SUMMER	4,149	-	-	-
11000	113	3220	67801 PERS BENEFITS - NONINSTRUCTIONAL	39,135	41,992	41,992	•
11000	113	3220	71005 PERS BENEFITS - NONINSTRUCTIONAL	2,312	2,392	2,392	=
11000	113	3320	67801 OASDI NONINSTRUCTIONAL	25,570	27,116	27,116	-
11000	113	3320	71005 OASDI NONINSTRUCTIONAL	1,455	1,544	1,544	-
11000	113	3420	67801 HEALTH - NONINSTRUCTIONAL	95,020	101,059	101,059	-
11000	113	3420	71005 HEALTH - NONINSTRUCTIONAL	3,622	3,823	3,823	-
11000	113	3520	67801 STATE UNEMPLOYMENT - NONINSTRUCTIONAL	168	177	177	-
11000	113	3520	71005 STATE UNEMPLOYMENT - NONINSTRUCTIONAL	10	10	10	-
11000	113	3620	67801 WORKERS COMP - NONINSTRUCTIONAL	3,528	3,876	3,876	-
11000	113	3620	71005 WORKERS COMP - NONINSTRUCTIONAL	189	221	221	•
11000	113	4310	67801 SUPPLIES, NONINSTRUCTIONAL	5,619	4,000	4,000	=
11000	113	4311	67801 SUPPLIES, NONINSTRUCTIONAL	200	1,000	1,000	-
11000	113	4312	67801 SUPPLIES FOR EQUIP. REPAIR	147	500	500	-
11000	113	4315	67801 SUPPLIES, COMPUTER SOFTWARE	193	500	500	-
11000	113	4316	67801 SUPPLIES, GAS, OIL	352	600	600	-
11000	113	4318	67801 PRINTING SUPPLIES	2,351	3,500	3,500	-
11000	113	5210	67800 DUES AND MEMBERSHIPS	-	100	100	-
11000	113	5510	67800 CONSULTANT	(3,414)	-	•	-
11000	113	5510	67801 CONSULTANT	25,909	9,500	9,500	-
11000	113	5613	67801 OTHER SERVICES	2,160	2,950	2,950	-
11000	113	5631	67801 OUTSIDE WORK FOR BUILDINGS	8,072	2,100	2,100	-
11000	113	5632	67801 REPAIRS, OUTSIDE WORK FOR EQUIPMENT	6,153	6,606	6,606	•
11000	113	5641	67801 CONTRACTS	8,069	7,500	7,500	•
11000	113	5642	67801 COMPUTER LICENSE FEES	(43,999)	42,000	42,000	-
11000	113	5643	67801 CONTRACTS, COMPUTER SOFTWARE	140,525	44,225	44,225	-
11000	113	5644	67801 CONTRACTS, COMPUTER HARDWARE	26,393	52,000	52,000	-
11000	113	5710	67801 EMPLOYEES TRAVEL / CONFERENCE	8,651	2,500	2,500	-
11000	113	5840	67801 UTILITIES, TELEPHONE	550	2,000	2,000	-
11000	113	5940	67801 POSTAGE, FREIGHT	204	-	-	-
11000	113	5980	67801 PHYSICAL EXAMS	48	100	100	-

Account N	Number			2014 /2015	2015 /2016		
Fund O	Organiz. A	ccountl	Program Description	Est. Actuals	Budget	Unrestricted	Restricted
11000	113	5990	67801 OTHER SERVICES	38	100	100	-
11000	113	6411	67801 FURNITURE - UNDER \$5,000	503	-	-	-
11000	113	6412	67801 NEW EQUIPMENT (UNDER \$5,000)	(801)	-	-	-
11000	113	6415	67801 COMPUTER EQUIPMENT	(677)	1,000	1,000	-
11972	113	5632	67801 REPAIRS, OUTSIDE WORK FOR EQUIPMENT	•	9,000	9,000	-
11972	113	6415	67801 COMPUTER EQUIPMENT	-	34,000	34,000	-
12060	113	4310	67801 SUPPLIES, NONINSTRUCTIONAL	2,509	-	-	-
12060	113	5940	67801 POSTAGE, FREIGHT	553	-	-	-
12060	113	6415	67801 COMPUTER EQUIPMENT	112,588	164,050	-	164,050
			Total for ITS Operations:	860,705	946,682	782,632	164,050

*** TAFT COLLEGE FOUNDATION ***

Account	Account Number 2014 /2015 2015 /2016								
Fund (Organiz. A	ccount	Program Description	Est. Actuals	Budget	Unrestricted	Restricted		
11000	114	2110	70999 SALARY CLASS ADMIN & SUPERV	105,051	52,603	52,603	-		
11972	114	2110	70999 SALARY CLASS ADMIN & SUPERV	•	26,302	26,302	-		
12000	114	2110	70999 SALARY CLASS ADMIN & SUPERV	-	26,302	-	26,302		
11000	114	3220	70999 PERS BENEFITS - NONINSTRUCTIONAL	12,366	6,232	6,232	-		
11972	114	3220	70999 PERS BENEFITS - NONINSTRUCTIONAL	-	3,116	3,116	-		
12000	114	3220	70999 PERS BENEFITS - NONINSTRUCTIONAL	-	3,116	_	3,116		
11000	114	3320	70999 OASDI NONINSTRUCTIONAL	8,039	4,024	4,024	-		
11972	114	3320	70999 OASDI NONINSTRUCTIONAL	-	2,012	2,012	-		
12000	114	3320	70999 OASDI NONINSTRUCTIONAL	-	2,012	-	2,012		
11000	114	3420	70999 HEALTH - NONINSTRUCTIONAL	18,036	9,587	9,587	-		
11972	114	3420	70999 HEALTH - NONINSTRUCTIONAL	-	4,793	4,793	-		
12000	114	3420	70999 HEALTH - NONINSTRUCTIONAL	-	4,793	-	4,793		
11000	114	3520	70999 STATE UNEMPLOYMENT - NONINSTRUCTIONAL	53	27	27	-		
11972	114	3520	70999 STATE UNEMPLOYMENT - NONINSTRUCTIONAL	-	13	13	-		
12000	114	3520	70999 STATE UNEMPLOYMENT - NONINSTRUCTIONAL	-	13	-	13		
11000	114	3620	70999 WORKERS COMP - NONINSTRUCTIONAL	1,020	575	575	-		
11972	114	3620	70999 WORKERS COMP - NONINSTRUCTIONAL	-	288	288	-		
12000	114	3620	70999 WORKERS COMP - NONINSTRUCTIONAL	-	288	-	288		
11000	114	4310	70999 SUPPLIES, NONINSTRUCTIONAL	476	400	400	-		
11000	114	4318	70999 PRINTING SUPPLIES	559	1,200	1,200	-		
11000	114	5641	66005 CONTRACTS	505	-	-	-		
11000	114	5641	70999 CONTRACTS	717	500	500	-		
11000	114	5642	70999 COMPUTER LICENSE FEES	-	17,000	17,000			
			Total for Taft College Foundation:	146,822	165,196	128,672	36,524		

Account	Account Number				2015 /2016		
_ Fund C	Organiz. A	ccount	Program Description	Est. Actuals	Budget	Unrestricted	Restricted
			*** INSTITUTIONAL RESE	ARCH ***			
Account l	Number			2014 /2015	2015 /2016		
Fund (Organiz. A	ccount	Program Description	Est. Actuals	Budget	Unrestricted	Restricted
11000	120	1210	66002 SALARIES, REGULAR TEACHING	128,839	129,031	129,031	-
11000	120	2180	66002 NONINSTRUCTION FULL BENEFIT EMPLOYEES	23,279	63,255	63,255	-
11000	120	3110	66002 STRS BENEFITS - INSTRUCTIONAL	11,441	13,845	13,845	-
11000	120	3220	66002 PERS BENEFITS - NONINSTRUCTIONAL	2,740	5,717	5,717	-
11000	120	3310	66002 OASDI INSTRUCTIONAL	1,868	1,871	1,871	-
11000	120	3320	66002 OASDI NONINSTRUCTIONAL	1,782	3,692	3,692	-
11000	120	3410	66002 HEALTH - INSTRUCTIONAL	18,417	19,053	19,053	-
11000	120	3420	66002 HEALTH - NONINSTRUCTIONAL	9,200	19,173	19,173	-
11000	120	3510	66002 STATE UNEMPLOYMENT - INSTRUCTIONAL	64	65	65	-
11000	120	3520	66002 STATE UNEMPLOYMENT - NONINSTRUCTIONAL	12	24	24	-
11000	120	3610	66002 WORKERS COMP - INSTRUCTIONAL	1,251	1,411	1,411	-
11000	120	3620	66002 WORKERS COMP - NONINSTRUCTIONAL	226	528	528	-
11000	120	4310	66002 SUPPLIES, NONINSTRUCTIONAL	143	650	650	-
11000	120	4318	66002 PRINTING SUPPLIES	498	415	415	-
11000	120	5642	66002 COMPUTER LICENSE FEES	13,402	11,000	11,000	-
			Total for Institutional Research:	213,162	269,730	269,730	-

*** AB 86 - CONSORTIUM PLANNING GRANT ***

Account	Account Number				2015 /2016		
Fund	Organiz. A	ccount	Program Description	Est. Actuals	Budget	Unrestricted	Restricted
12603	125	1340	68900 SUBSTITUTES (INCLUDES MASTER TEACHER SUBS)	4,154	19,350	-	19,350
12603	125	1490	68900 NONINSTRUCTIONAL SALARIES, OTHER	16,331	12,900	-	12,900
12603	125	2190	68900 SALARY CLASS NONINSTR LIMBEN	1,425	4,000	-	4,000
12603	125	3110	68900 STRS BENEFITS - INSTRUCTIONAL	1,735	1,384	-	1,384
12603	125	3220	68900 PERS BENEFITS - NONINSTRUCTIONAL	15	2,766	-	2,766
12603	125	3310	68900 OASDI INSTRUCTIONAL	351	188	-	188
12603	125	3320	68900 OASDI NONINSTRUCTIONAL	109	1,786	-	1,786
12603	125	3510	68900 STATE UNEMPLOYMENT - INSTRUCTIONAL	10	6	-	6
12603	125	3520	68900 STATE UNEMPLOYMENT - NONINSTRUCTIONAL	1	12	-	12
12603	125	3610	68900 WORKERS COMP - INSTRUCTIONAL	199	141	-	141
12603	125	3620	68900 WORKERS COMP - NONINSTRUCTIONAL	14	255	-	255
12603	125	4310	68900 SUPPLIES, NONINSTRUCTIONAL	504	3,500	-	3,500
12603	125	4318	68900 PRINTING SUPPLIES	1,118	3,112	-	3,112
12603	125	4410	68900 FOOD SUPPLIES	2,346	-	-	-
12603	125	5210	68900 DUES AND MEMBERSHIPS	90	500	-	500
12603	125	5510	68900 CONSULTANT	14,700	-	-	-
12603	125	5641	68900 CONTRACTS	11,100	-	-	_
12603	125	5710	68900 EMPLOYEES TRAVEL / CONFERENCE	479	-	-	-
12603	125	5940	68900 POSTAGE, FREIGHT (SHIPPING IN)	23	100	-	100

Account N	Number			2014 /2015	2015 /2016		
Fund Organiz. Account Program Description				Est. Actuals	Budget	Unrestricted	Restricted
12603	125	5990	68900 OTHER SERVICES	6,338	50,000	-	50,000
12603	125	6415	68900 COMPUTER EQUIPMENT	1,555		•	-
			Total for AB 86 - Consortium Planning Grant;	62,597	100,000	-	100,000

*** VICE PRESIDENT OF INSTRUCTION ***

Account	Number				2014 /2015	2015 /2016		
Fund (Organiz. A	Account P	ogram Description	1	Est. Actuals	Budget	Unrestricted	Restricted
11000	201	1210	60100 ACAD SALARI	ES REG ADMIN & SUPERV	92,737	124,627	124,627	-
11000	201	3110	60100 STRS BENEFI	TS - INSTRUCTIONAL	8,235	13,372	13,372	-
11000	201	3310	60100 OASDI INSTRI	JCTIONAL	1,345	1,807	1,807	-
11000	201	3410	60100 HEALTH - INS	TRUCTIONAL	13,122	18,214	18,214	-
11000	201	3510	60100 STATE UNEM	PLOYMENT - INSTRUCTIONAL	46	63	63	-
11000	201	3610	60100 WORKERS CO	DMP - INSTRUCTIONAL	900	1,363	1,363	-
11000	201	5610	60100 RENTS & LEA	SES	24,500	-	-	-
11000	201	5645	60100 ONLINE ACCE	SS / SERVICES	889	-	-	-
11000	201	5710	60100 EMPLOYEES	TRAVEL / CONFERENCE	45	-	-	-
11000	201	5810	60100 UTILITIES: WA	ATER	550	-	_	-
11000	201	5820	60100 UTILITIES: GA	S	106	_	_	-
11000	201	5830	60100 UTILITIES: EL	ECTRICITY	169	•	•	_
11000	201	5990	60100 OTHER SERV	ICES	1,581	-	-	-
				Total for Vice President of Instruction	n: 144.225	159.446	159.446	-

*** INSTRUCTIONAL ADMINISTRATION ***

Account	Number			2014 /2015	2015 /2016		
Fund	Organiz. A	\ccount F	Program Description	Est. Actuals	Budget	Unrestricted	Restricted
11000	202	1110	00000 SALARIES, REGULAR TEACHING	-	166,000	166,000	-
11000	202	1110	04010 SALARIES, REGULAR TEACHING	70,410	-	-	-
11000	202	1110	04011 SALARIES, REGULAR TEACHING	73,892	83,926	83,926	-
11000	202	1110	04012 SALARIES, REGULAR TEACHING	72,483	81,388	81,388	-
11000	202	1110	04013 SALARIES, REGULAR TEACHING	108,552	72,785	72,785	-
11000	202	1110	04014 SALARIES, REGULAR TEACHING	88,121	92,109	92,109	•
11000	202	1110	05020 SALARIES, REGULAR TEACHING	27	-	-	-
11000	202	1110	05061 SALARIES, REGULAR TEACHING	87,513	99,116	99,116	-
11000	202	1110	05062 SALARIES, REGULAR TEACHING	63,965	83,926	83,926	-
11000	202	1110	07010 SALARIES, REGULAR TEACHING	(183)	-	-	-
11000	202	1110	07011 SALARIES, REGULAR TEACHING	55,402	72,785	72,785	-
11000	202	1110	08351 SALARIES, REGULAR TEACHING	24,917	29,684	29,684	-
11000	202	1110	08352 SALARIES, REGULAR TEACHING	93,557	106,074	106,074	-
11000	202	1110	08353 SALARIES, REGULAR TEACHING	18,420	62,347	62,347	-
11000	202	1110	08354 SALARIES, REGULAR TEACHING	86,579	87,266	87,266	-
11000	202	1110	11051 SALARIES, REGULAR TEACHING	103,607	106,074	106,074	-
11000	202	1110	12043 SALARIES, REGULAR TEACHING	56,095	82,726	82,726	-

Account N	Number			2014 /2015	2015 /2016		
Fund C	Organiz. A	ccountf	Program Description	Est. Actuals	Budget	Unrestricted	Restricted
11000	202	1110	12044 SALARIES, REGULAR TEACHING	95,272	95,561	95,561	•
11000	202	1110	12045 SALARIES, REGULAR TEACHING	76,821	87,573	87,573	-
11000	202	1110	12046 SALARIES, REGULAR TEACHING	78,921	90,184	90,184	-
11000	202	1110	13051 SALARIES, REGULAR TEACHING	51	-	-	-
11000	202	1110	13052 SALARIES, REGULAR TEACHING	105,244	108,195	108,195	-
11000	202	1110	13053 SALARIES, REGULAR TEACHING	86,338	86,960	86,960	-
11000	202	1110	15010 SALARIES, REGULAR TEACHING	32,420	-	-	-
11000	202	1110	15011 SALARIES, REGULAR TEACHING	80,174	89,760	89,760	-
11000	202	1110	15012 SALARIES, REGULAR TEACHING	103,977	109,604	109,604	-
11000	202	1110	15013 SALARIES, REGULAR TEACHING	80,962	87,719	87,719	-
11000	202	1110	15014 SALARIES, REGULAR TEACHING	79,224	58,956	58,956	_
11000	202	1110	15015 SALARIES, REGULAR TEACHING	56,874	61,518	61,518	_
11000	202	1110	15016 SALARIES, REGULAR TEACHING	93,556	106,074	106,074	-
11000	202	1110	15017 SALARIES, REGULAR TEACHING	59,635	68,173	68,173	_
11000	202	1110	15091 SALARIES, REGULAR TEACHING	106,363	109,604	109,604	-
11000	202	1110	16011 SALARIES, REGULAR TEACHING	4,247	5,981	5,981	_
11000	202	1110	17011 SALARIES, REGULAR TEACHING	92,805	95,586	95,586	_
11000	202	1110	17012 SALARIES, REGULAR TEACHING	86,877	84,859	84,859	_
11000	202	1110	17013 SALARIES, REGULAR TEACHING	97,994	99,733	99,733	_
11000	202	1110	17014 SALARIES, REGULAR TEACHING	84,784	70,065	70,065	_
11000	202	1110	17016 SALARIES, REGULAR TEACHING	103,562	106,074	106,074	_
11000	202	1110	17017 SALARIES, REGULAR TEACHING	83,999	83,926	83,926	_
11000	202	1110	19011 SALARIES, REGULAR TEACHING	71,320	78,777	78,777	_
11000	202	1110	19051 SALARIES, REGULAR TEACHING	95,279	98,205	98,205	_
11000	202	1110	19111 SALARIES, REGULAR TEACHING	92,542	94,837	94,837	
11000	202	1110	20011 SALARIES, REGULAR TEACHING	75,096	80,398	80,398	<u>.</u>
11000	202	1110	20014 SALARIES, REGULAR TEACHING	73,030 72,476	82,001	82,001	-
11000	202	1110	21056 SALARIES, REGULAR TEACHING	66,080	73,935	73,935	_
11000	202	1110	22012 SALARIES, REGULAR TEACHING	88,972	86,654	75,955 86,654	-
11000	202	1110	22013 SALARIES, REGULAR TEACHING	111,083	72,785	72,785	•
11000	202	1110	49031 SALARIES, REGULAR TEACHING	111,554		•	-
11000	202	1110	49308 SALARIES, REGULAR TEACHING	12	72,785 -	72,785 -	•
11000	202	1110	49996 SALARIES, REGULAR TEACHING	49,774	8,612	8,612	-
11000	202	1110	·	63,350	•	•	-
		1210	49997 SALARIES, REGULAR TEACHING	•	93,165 93,736	93,165	•
11000	202	1210	12043 ADMINISTRATORS & SUPERVISORS	56,095	82,726	82,726	•
11000	202		16011 ADMINISTRATORS & SUPERVISORS	66,426	79,468	79,468	-
11000	202	1210	17012 ADMINISTRATORS & SUPERVISORS	43,000	43,327	43,327	•
11000	202	1310	04010 CONTINUING EDUCATION (EVENING OR DAY)	31,360	20,172	20,172	-
11000	202	1310	04990 CONTINUING EDUCATION (EVENING OR DAY)	10,000	13,448	13,448	-
11000	202	1310	05063 CONTINUING EDUCATION (EVENING OR DAY)	2,655	-	-	-
11000	202	1310	06020 CONTINUING EDUCATION (EVENING OR DAY)	6,300	6,374	6,374	-
11000	202	1310	06144 CONTINUING EDUCATION (EVENING OR DAY)	6,620	13,448	13,448	-
11000	202	1310	06146 CONTINUING EDUCATION (EVENING OR DAY)	22,458	20,172	20,172	-
11000	202	1310	07990 CONTINUING EDUCATION (EVENING OR DAY)	2,648	-	•	-
11000	202	1310	08090 CONTINUING EDUCATION (EVENING OR DAY)	3,310		<u>-</u>	-
11000	202	1310	08350 CONTINUING EDUCATION (EVENING OR DAY)	2,889	6,724	6,724	-
11000	202	1310	08355 CONTINUING EDUCATION (EVENING OR DAY)	18,094	17,930	17,930	-
11000	202	1310	08360 CONTINUING EDUCATION (EVENING OR DAY)	3,300	3,362	3,362	-

Account I			Description Description	2014 /2015	2015 /2016	11	5 -44-4-4-1
	Organiz. A			Est. Actuals	Budget	Unrestricted	Restricted
11000	202	1310	08370 CONTINUING EDUCATION (EVENING OR DAY)	14,254	15,689	15,689	-
11000	202	1310	09010 CONTINUING EDUCATION (EVENING OR DAY)	3,089	4,483	4,483	-
11000	202	1310	09340 CONTINUING EDUCATION (EVENING OR DAY)	5,000	4,763	4,763	-
11000	202	1310	09461 CONTINUING EDUCATION (EVENING OR DAY)	8,826	11,907	11,907	-
11000	202	1310	09543 CONTINUING EDUCATION (EVENING OR DAY)	7,728	8,405	8,405	•
11000	202	1310	09560 CONTINUING EDUCATION (EVENING OR DAY)	1,103	16,810	16,810	-
11000	202	1310	09565 CONTINUING EDUCATION (EVENING OR DAY)	939	-	-	-
11000	202	1310	09567 CONTINUING EDUCATION (EVENING OR DAY)	18,013	18,210	18,210	•
11000	202	1310	09580 CONTINUING EDUCATION (EVENING OR DAY)	9,268	10,086	10,086	-
11000	202	1310	10010 CONTINUING EDUCATION (EVENING OR DAY)	12,102	-	-	-
11000	202	1310	10020 CONTINUING EDUCATION (EVENING OR DAY)	48,684	51,941	51,941	-
11000	202	1310	10040 CONTINUING EDUCATION (EVENING OR DAY)	19,578	20,172	20,172	-
11000	202	1310	10070 CONTINUING EDUCATION (EVENING OR DAY)	24,634	23,533	23,533	-
11000	202	1310	11050 CONTINUING EDUCATION (EVENING OR DAY)	7,699	8,965	8,965	-
11000	202	1310	12042 CONTINUING EDUCATION (EVENING OR DAY)	36,259	62,801	62,801	-
11000	202	1310	12500 CONTINUING EDUCATION (EVENING OR DAY)	17,377	22,973	22,973	-
11000	202	1310	13059 CONTINUING EDUCATION (EVENING OR DAY)	984	999	999	-
11000	202	1310	15010 CONTINUING EDUCATION (EVENING OR DAY)	77,697	79,487	79,487	-
11000	202	1310	15060 CONTINUING EDUCATION (EVENING OR DAY)	20,722	14,986	14,986	-
11000	202	1310	15990 CONTINUING EDUCATION (EVENING OR DAY)	3,300	3,362	3,362	-
11000	202	1310	16010 CONTINUING EDUCATION (EVENING OR DAY)	19,450	15,689	15,689	-
11000	202	1310	17010 CONTINUING EDUCATION (EVENING OR DAY)	72,958	78,445	78,445	-
11000	202	1310	20010 CONTINUING EDUCATION (EVENING OR DAY)	51,428	47,067	47,067	-
11000	202	1310	21045 CONTINUING EDUCATION (EVENING OR DAY)	3,300	3,362	3,362	-
11000	202	1310	21050 CONTINUING EDUCATION (EVENING OR DAY)	13,240	20,172	20,172	-
11000	202	1310	21051 CONTINUING EDUCATION (EVENING OR DAY)	11,916	6,724	6,724	-
11000	202	1310	22010 CONTINUING EDUCATION (EVENING OR DAY)	13,230	-	•	-
11000	202	1310	22020 CONTINUING EDUCATION (EVENING OR DAY)	6,600	6,724	6,724	-
11000	202	1310	22040 CONTINUING EDUCATION (EVENING OR DAY)	5,958	10,086	10,086	-
11000	202	1310	22050 CONTINUING EDUCATION (EVENING OR DAY)	50,672	43,705	43,705	-
11000	202	1310	22060 CONTINUING EDUCATION (EVENING OR DAY)	48,535	30,257	30,257	-
11000	202	1310	22070 CONTINUING EDUCATION (EVENING OR DAY)	23,848	36,981	36,981	-
11000	202	1310	22080 CONTINUING EDUCATION (EVENING OR DAY)	47,431	73,097	73,097	-
11000	202	1310	49301 CONTINUING EDUCATION (EVENING OR DAY)	743	999	999	_
11000	202	1310	49303 CONTINUING EDUCATION (EVENING OR DAY)	14,634	10,086	10,086	-
11000	202	1310	49308 CONTINUING EDUCATION (EVENING OR DAY)	42,296	23,533	23,533	-
11000	202	1310	49999 CONTINUING EDUCATION (EVENING OR DAY)	355	10,000	10,000	_
11000	202	1320	04010 SUMMER SESSION	33,593	13,449	13,449	_
11000	202	1320	04990 SUMMER SESSION	3,300	3,362	3,362	-
11000	202	1320	05010 SUMMER SESSION	3,300	3,362	3,362	
11000	202	1320	05050 SUMMER SESSION	3,282	3,362	3,362	_
11000	202	1320	05140 SUMMER SESSION	5,470	0,002	-	_
11000	202	1320	07010 SUMMER SESSION	5,470	5,604	5,604	_
11000	202	1320	07021 SUMMER SESSION	3,300	5,604 5,604	5,604 5,604	-
11000	202	1320	08350 SUMMER SESSION	3,290	6,724	6,724	•
11000	202	1320	08355 SUMMER SESSION	3,290 7,448	10.087	10,087	-
11000	202	1320	08370 SUMMER SESSION	7,446 16,409	• • •	•	•
11000	202	1320		•	16,811	16,811	-
11000	202	1320	09543 SUMMER SESSION	1,094	1,121	1,121	•

Account	Number			2014 /2015	2015 /2016		
Fund	Organiz. A	\ccount1	Program Description	Est. Actuals	Budget	Unrestricted	Restricted
11000	202	1320	09565 SUMMER SESSION	6,600	6,724	6,724	-
11000	202	1320	09567 SUMMER SESSION	6,305	4,623	4,623	-
11000	202	1320	10010 SUMMER SESSION	3,282	-	-	-
11000	202	1320	10020 SUMMER SESSION	3,282	13,449	13,449	-
11000	202	1320	10040 SUMMER SESSION	3,282	3,362	3,362	-
11000	202	1320	10070 SUMMER SESSION	15,859	3,362	3,362	-
11000	202	1320	11050 SUMMER SESSION	13,127	16,811	16,811	_
11000	202	1320	12042 SUMMER SESSION	6,564	6,960	6,960	-
11000	202	1320	13050 SUMMER SESSION	10,000	10,087	10,087	-
11000	202	1320	13051 SUMMER SESSION	9,846	-	-	-
11000	202	1320	13052 SUMMER SESSION	3,282	3,362	3,362	•
11000	202	1320	13059 SUMMER SESSION	-	1,121	1,121	-
11000	202	1320	15010 SUMMER SESSION	36,647	41,467	41,467	-
11000	202	1320	15012 SUMMER SESSION	8,108	-	-	•
11000	202	1320	15013 SUMMER SESSION	3,829	-	-	-
11000	202	1320	15060 SUMMER SESSION	9,846	10,087	10,087	•
11000	202	1320	15091 SUMMER SESSION	3,282	-	-	-
11000	202	1320	15990 SUMMER SESSION	6,600	6,724	6,724	•
11000	202	1320	16010 SUMMER SESSION	4,376	2,241	2,241	-
11000	202	1320	17010 SUMMER SESSION	57,040	61,640	61,640	-
11000	202	1320	19050 SUMMER SESSION	6,600	6,724	6,724	-
11000	202	1320	19140 SUMMER SESSION	7,276	-	-	-
11000	202	1320	20010 SUMMER SESSION	20,393	21,294	21,294	-
11000	202	1320	21050 SUMMER SESSION	10,000	10,087	10,087	-
11000	202	1320	21051 SUMMER SESSION	3,282	3,362	3,362	-
11000	202	1320	22010 SUMMER SESSION	3,282	-	-	-
11000	202	1320	22040 SUMMER SESSION	6,834	6,724	6,724	-
11000	202	1320	22050 SUMMER SESSION	14,921	10,087	10,087	-
11000	202	1320	22060 SUMMER SESSION	9,846	10,087	10,087	-
11000	202	1320	22070 SUMMER SESSION	9,846	10,087	10,087	-
11000	202	1320	22080 SUMMER SESSION	9,846	10,087	10,087	-
11000	202	1320	49301 SUMMER SESSION	547	2,802	2,802	•
11000	202	1320	49303 SUMMER SESSION	246	7,844	7,844	-
11000	202	1320	49308 SUMMER SESSION	6,826	12,590	12,590	-
11000	202	1330	04011 EXTENDED DAY (OVERLOAD)	3,310	3,362	3,362	-
11000	202	1330	04012 EXTENDED DAY (OVERLOAD)	22,250	26,895	26,895	•
11000	202	1330	04013 EXTENDED DAY (OVERLOAD)	4,634	6,620	6,620	-
11000	202	1330	04014 EXTENDED DAY (OVERLOAD)	22,250	26,895	26,895	-
11000	202	1330	05061 EXTENDED DAY (OVERLOAD)	22,250	29,697	29,697	-
11000	202	1330	05062 EXTENDED DAY (OVERLOAD)	4,413	13,448	13,448	•
11000	202	1330	05140 EXTENDED DAY (OVERLOAD)	1,655	8,405	8,405	-
11000	202	1330	07010 EXTENDED DAY (OVERLOAD)	2,207	12,887	12,887	-
11000	202	1330	07011 EXTENDED DAY (OVERLOAD)	14,343	10,000	10,000	-
11000	202	1330	08350 EXTENDED DAY (OVERLOAD)	16,224	21,292	21,292	-
11000	202	1330	08351 EXTENDED DAY (OVERLOAD)	14,541	21,180	21,180	-
11000	202	1330	08352 EXTENDED DAY (OVERLOAD)	12,250	14,008	14,008	-
11000	202	1330	08353 EXTENDED DAY (OVERLOAD)	27,250	25,214	25,214	-
11000	202	1330	08354 EXTENDED DAY (OVERLOAD)	22,250	16,249	16,249	-

	t Number			2014 /2015	2015 /2016		
Fund	Organiz. A	Account	Program Description	Est. Actuals	Budget	Unrestricted	Restricted
11000	202	1330	08355 EXTENDED DAY (OVERLOAD)	2,483	-	-	-
11000	202	1330	08370 EXTENDED DAY (OVERLOAD)	7,944	15,689	15,689	-
11000	202	1330	09010 EXTENDED DAY (OVERLOAD)	10,250	20,172	20,172	-
11000	202	1330	11051 EXTENDED DAY (OVERLOAD)	27,250	34,740	34,740	-
11000	202	1330	12042 EXTENDED DAY (OVERLOAD)	12,357	8,965	8,965	-
11000	202	1330	12043 EXTENDED DAY (OVERLOAD)	22,250	16,249	16,249	-
11000	202	1330	12044 EXTENDED DAY (OVERLOAD)	-	3,362	3,362	-
11000	202	1330	12045 EXTENDED DAY (OVERLOAD)	-	1,121	1,121	-
11000	202	1330	12046 EXTENDED DAY (OVERLOAD)	-	1,121	1,121	-
11000	202	1330	13050 EXTENDED DAY (OVERLOAD)	-	6,724	6,724	-
11000	202	1330	13051 EXTENDED DAY (OVERLOAD)	4,634	•	-	-
11000	202	1330	13052 EXTENDED DAY (OVERLOAD)	14,250	25,775	25,775	-
11000	202	1330	13053 EXTENDED DAY (OVERLOAD)	14,250	14,568	14,568	-
11000	202	1330	15011 EXTENDED DAY (OVERLOAD)	12,250	14,008	14,008	-
11000	202	1330	15012 EXTENDED DAY (OVERLOAD)	-	2,241	2,241	-
11000	202	1330	15013 EXTENDED DAY (OVERLOAD)	5,406	11,206	11,206	-
11000	202	1330	15014 EXTENDED DAY (OVERLOAD)	15,000	11,767	11,767	•
11000	202	1330	15015 EXTENDED DAY (OVERLOAD)	11,034	7,844	7,844	-
11000	202	1330	15016 EXTENDED DAY (OVERLOAD)	17,250	30,257	30,257	-
11000	202	1330	15017 EXTENDED DAY (OVERLOAD)	7,500	5,043	5,043	-
11000	202	1330	15091 EXTENDED DAY (OVERLOAD)	5,000	5,000	5,000	-
11000	202	1330	16011 EXTENDED DAY (OVERLOAD)	7,500	8,965	8,965	-
11000	202	1330	17011 EXTENDED DAY (OVERLOAD)	42,250	36,981	36,981	-
11000	202	1330	17012 EXTENDED DAY (OVERLOAD)	35,310	42,584	42,584	-
11000	202	1330	17013 EXTENDED DAY (OVERLOAD)	27,250	35,860	35,860	-
11000	202	1330	17014 EXTENDED DAY (OVERLOAD)	29,604	42,584	42,584	-
11000	202	1330	17016 EXTENDED DAY (OVERLOAD)	32,504	34,740	34,740	-
11000	202	1330	17017 EXTENDED DAY (OVERLOAD)	21,956	24,654	24,654	-
11000	202	1330	19011 EXTENDED DAY (OVERLOAD)	20,000	20,172	20,172	-
11000	202	1330	19051 EXTENDED DAY (OVERLOAD)	22,250	23,533	23,533	-
11000	202	1330	19111 EXTENDED DAY (OVERLOAD)	14,250	20,172	20,172	-
11000	202	1330	20010 EXTENDED DAY (OVERLOAD)	11,031	6,724	6,724	-
11000	202	1330	20011 EXTENDED DAY (OVERLOAD)	2,000	2,207	2,207	-
11000	202	1330	20014 EXTENDED DAY (OVERLOAD)	3,500	3,310	3,310	-
11000	202	1330	21041 EXTENDED DAY (OVERLOAD)	16,620	6,724	6,724	-
11000	202	1330	22011 EXTENDED DAY (OVERLOAD)	17,250	22,413	22,413	-
11000	202	1330	22012 EXTENDED DAY (OVERLOAD)	12,207	6,724	6,724	•
11000	202	1330	22013 EXTENDED DAY (OVERLOAD)	9,268	6,724	6,724	-
11000	202	1330	49031 EXTENDED DAY (OVERLOAD)	10,250	3,362	3,362	-
11000	202	1330	49301 EXTENDED DAY (OVERLOAD)	11,238	20,067	20,067	-
11000	202	1330	49308 EXTENDED DAY (OVERLOAD)	16,933	15,486	15,486	-
11000	202	1330	49310 EXTENDED DAY (OVERLOAD)	3,300	3,362	3,362	-
11000	202	1330	49997 EXTENDED DAY (OVERLOAD)	22,250	8,125	8,125	-
11000	202	1330	49999 EXTENDED DAY (OVERLOAD)	52	-	-	-
11000		1330	63200 EXTENDED DAY (OVERLOAD)	552	-	-	-
11000		1340	49999 SUBSTITUTES (INCLUDES MASTER TEACHER SUBS)	18,037	18,000	18,000	-
11000		1380	49999 STAFF DEVELOPMENT	33,710	21,000	21,000	-
11000		1385	4999 OFFICE HOURS	39,322	55,000	55,000	-
				77,722	00,000	55,556	

Account Numbe		Description	2014 /2015	2015 /2016	l lana akulaka d	Destricted
Fund Organiz			Est. Actuals	Budget	Unrestricted	Restricted
11000 202		04012 NONINSTRUCTIONAL SALARIES, OTHER	15,621	20,347	20,347	-
11000 202		05061 NONINSTRUCTIONAL SALARIES, OTHER	7	-	-	-
11000 202		07011 NONINSTRUCTIONAL SALARIES, OTHER	43,482	-	-	-
11000 202		07012 NONINSTRUCTIONAL SALARIES, OTHER	4,131	20.005	-	-
11000 202		08351 NONINSTRUCTIONAL SALARIES, OTHER	18,731	29,985	29,985	-
11000 202		08353 NONINSTRUCTIONAL SALARIES, OTHER	37,630	4 000	4 000	-
11000 202		10020 NONINSTRUCTIONAL SALARIES, OTHER	7 704	1,383	1,383	-
11000 202		15011 NONINSTRUCTIONAL SALARIES, OTHER	7,794	9,973	9,973	-
11000 202		15013 NONINSTRUCTIONAL SALARIES, OTHER	15,230	9,747	9,747	-
11000 202		15014 NONINSTRUCTIONAL SALARIES, OTHER	25,000	25,267	25,267	-
11000 202		17012 NONINSTRUCTIONAL SALARIES, OTHER	16,708	21,215	21,215	-
11000 202		20011 NONINSTRUCTIONAL SALARIES, OTHER	16,274	20,099	20,099	-
11000 202		22011 NONINSTRUCTIONAL SALARIES, OTHER	51,770	52,212	52,212	-
11000 202		49031 NONINSTRUCTIONAL SALARIES, OTHER	4,386	-	-	-
11000 202		49999 NONINSTRUCTIONAL SALARIES, OTHER	25,490	47,681	47,681	•
11000 202		60100 NONINSTRUCTIONAL SALARIES, OTHER	3,926	7,241	7,241	-
11000 202		60103 NONINSTRUCTIONAL SALARIES, OTHER	270	-		-
11000 202		60100 SALARY CLASS ADMIN & SUPERV	46,263	51,026	51,026	-
11000 202		60103 SALARY CLASS ADMIN & SUPERV	75,000	72,000	72,000	-
11000 202		60100 NONINSTRUCTION FULL BENEFIT EMPLOYEES	112,862	117,843	117,843	-
11000 202		60200 NONINSTRUCTION FULL BENEFIT EMPLOYEES	60,765	53,104	53,104	-
11000 202		66003 NONINSTRUCTION FULL BENEFIT EMPLOYEES	13	-		-
11000 202		00000 DIRECT INSTRUCTION - FULL BENEFITS EMPLOYEES	65,000	63,066	63,066	-
11000 202		49999 DIRECT INSTRUCTION - FULL BENEFITS EMPLOYEES	34,725	47,016	47,016	-
11000 202		60100 STUDENT WORKER SALARIES	3,814	8,000	8,000	-
11000 202		60103 STUDENT WORKER SALARIES	2,575	5,000	5,000	-
11000 202		60100 SUMMER STUDENT SALARIES	546	-	-	-
11000 202		60100 SHORT-TERM SUBSTITUTES	1,517	-	-	-
11000 202		60100 DIRECT INSTRUCTION - OTHER STUDENTS	1,753	-	-	-
11000 202		60100 DIRECT INSTRUCTION - STUDENTS SUMMER	1,452	<u>.</u>	-	-
11000 202		04010 STRS BENEFITS - INSTRUCTIONAL	10,182	3,607	3,607	-
11000 202		04011 STRS BENEFITS - INSTRUCTIONAL	5,976	9,366	9,366	-
11000 202		04012 STRS BENEFITS -INSTRUCTIONAL	6,936	11,619	11,619	=
11000 202		04013 STRS BENEFITS - INSTRUCTIONAL	8,275	8,520	8,520	•
11000 202		04014 STRS BENEFITS - INSTRUCTIONAL	13,000	12,769	12,769	-
11000 202		04990 STRS BENEFITS - INSTRUCTIONAL	2,000	1,804	1,804	-
11000 202		05010 STRS BENEFITS - INSTRUCTIONAL	-	361	361	-
11000 202		05020 STRS BENEFITS -INSTRUCTIONAL	2	=	-	-
11000 202		05050 STRS BENEFITS -INSTRUCTIONAL	281	361	361	-
11000 202		05061 STRS BENEFITS -INSTRUCTIONAL	16,884	13,822	13,822	-
11000 202		05062 STRS BENEFITS - INSTRUCTIONAL	6,072	10,448	10,448	-
11000 202		05140 STRS BENEFITS - INSTRUCTIONAL	468	902	902	-
11000 202		06020 STRS BENEFITS - INSTRUCTIONAL	-	684	684	-
11000 202		06144 STRS BENEFITS - INSTRUCTIONAL	1,500	1,443	1,443	-
11000 202		06146 STRS BENEFITS - INSTRUCTIONAL	1,008	2,164	2,164	-
11000 202		07010 STRS BENEFITS - INSTRUCTIONAL	1,468	1,984	1,984	-
11000 202		07011 STRS BENEFITS - INSTRUCTIONAL	5,818	8,883	8,883	-
11000 202	3110	07012 STRS BENEFITS - INSTRUCTIONAL	367	_	-	_

	Number Organiz. A	ccount P	Program Description	2014 /2015 Est. Actuals	2015 /2016 Budget	Unrestricted	Restricted
1000	202	3110	07021 STRS BENEFITS - INSTRUCTIONAL	Lot. Motadio	601	601	1103011000
1000	202	3110	08090 STRS BENEFITS - INSTRUCTIONAL	294	-	-	_
1000	202	3110	08350 STRS BENEFITS - INSTRUCTIONAL	957	3,728	3,728	_
1000	202	3110	08351 STRS BENEFITS - INSTRUCTIONAL	4,901	5,458	5,458	_
1000	202	3110	08352 STRS BENEFITS - INSTRUCTIONAL	17,420	12,885	12,885	_
1000	202	3110	08353 STRS BENEFITS -INSTRUCTIONAL	14,089	9,395	9,395	-
1000	202	3110	08354 STRS BENEFITS - INSTRUCTIONAL	5,912	11,107	11,107	-
1000	202	3110	08355 STRS BENEFITS - INSTRUCTIONAL	588	3,006	3,006	-
1000	202	3110	08360 STRS BENEFITS - INSTRUCTIONAL	300	361	3,000	-
1000	202	3110	08370 STRS BENEFITS - INSTRUCTIONAL	2,816	5,171	5,171	•
1000	202	3110			*		-
1000	202	3110	09010 STRS BENEFITS - INSTRUCTIONAL	2,500	2,645	2,645	-
			09340 STRS BENEFITS - INSTRUCTIONAL	-	511	511	-
1000	202	3110	09461 STRS BENEFITS - INSTRUCTIONAL	490	1,278	1,278	-
1000	202	3110	09543 STRS BENEFITS - INSTRUCTIONAL	731	1,022	1,022	-
1000	202	3110	09560 STRS BENEFITS - INSTRUCTIONAL	98	1,804	1,804	-
1000	202	3110	09565 STRS BENEFITS - INSTRUCTIONAL	83	722	722	-
1000	202	3110	09567 STRS BENEFITS - INSTRUCTIONAL	325	2,450	2,450	-
1000	202	3110	09580 STRS BENEFITS - INSTRUCTIONAL	411	1,082	1,082	•
1000	202	3110	10010 STRS BENEFITS - INSTRUCTIONAL	1,106			•
1000	202	3110	10020 STRS BENEFITS - INSTRUCTIONAL	2,128	7,016	7,016	-
1000	202	3110	10040 STRS BENEFITS - INSTRUCTIONAL	3,000	2,525	2,525	
1000	202	3110	10070 STRS BENEFITS - INSTRUCTIONAL	1,398	2,886	2,886	•
1000	202	3110	11050 STRS BENEFITS - INSTRUCTIONAL	1,491	2,766	2,766	•
1000	202	3110	11051 STRS BENEFITS - INSTRUCTIONAL	17,424	15,109	15,109	•
1000	202	3110	12042 STRS BENEFITS - INSTRUCTIONAL	12,855	8,447	8,447	•
1000	202	3110	12043 STRS BENEFITS - INSTRUCTIONAL	8,187	8,438	8,438	
1000	202	3110	12044 STRS BENEFITS - INSTRUCTIONAL	6,684	10,614	10,614	
1000	202	3110	12045 STRS BENEFITS -INSTRUCTIONAL	5,934	9,517	9,517	
1000	202	3110	12046 STRS BENEFITS - INSTRUCTIONAL	6,120	9,797	9,797	
1000	202	3110	12500 STRS BENEFITS - INSTRUCTIONAL	2,500	2,465	2,465	
1000	202	3110	13051 STRS BENEFITS - INSTRUCTIONAL	1,848	1,804	1,804	
1000	202	3110	13052 STRS BENEFITS - INSTRUCTIONAL	17,851	14,736	14,736	•
1000	202	3110	13053 STRS BENEFITS - INSTRUCTIONAL	15,891	10,894	10,894	
1000	202	3110	13059 STRS BENEFITS - INSTRUCTIONAL	87	227	227	
1000	202	3110	15010 STRS BENEFITS - INSTRUCTIONAL	12,041	12,978	12,978	
1000	202	3110	15011 STRS BENEFITS -INSTRUCTIONAL	6,924	11,134	11,134	
1000	202	3110	15012 STRS BENEFITS - INSTRUCTIONAL	5,493	12,001	12,001	
1000	202	3110	15013 STRS BENEFITS - INSTRUCTIONAL	7,562	10,615	10,615	
1000	202	3110	15014 STRS BENEFITS - INSTRUCTIONAL	5,703	10,300	10,300	,
1000	202	3110	15015 STRS BENEFITS - INSTRUCTIONAL	5,142	7,443	7,443	
1000	202	3110	15016 STRS BENEFITS - INSTRUCTIONAL	17,420	14,628	14,628	
1000	202	3110	15017 STRS BENEFITS - INSTRUCTIONAL	4,408	7,856	7,856	
1000	202	3110	15060 STRS BENEFITS - INSTRUCTIONAL	1,795	2,690	2,690	
1000	202	3110	15091 STRS BENEFITS - INSTRUCTIONAL	17,950	12,297	12,297	
1000	202	3110	15990 STRS BENEFITS - INSTRUCTIONAL	1,000	1,082	1,082	
1000	202	3110	16010 STRS BENEFITS - INSTRUCTIONAL	1,881	1,924	1,924	
1000	202	3110	16011 STRS BENEFITS - INSTRUCTIONAL	5,388	1,604	1,604	
	202	3110	10011 OTTO DEIGET TO - INOTITIONAL	7,509	1,004	1,004	_

ccount Nu			Announce Description	2014 /2015	2015 /2016	11	Darketska 1
Fund Org				Est. Actuals	Budget	Unrestricted	Restricted
11000	202	3110	17011 STRS BENEFITS - INSTRUCTIONAL	6,465	14,224	14,224	-
11000	202	3110	17012 STRS BENEFITS - INSTRUCTIONAL	17,716	18,324	18,324	-
11000	202	3110	17013 STRS BENEFITS - INSTRUCTIONAL	16,926	14,549	14,549	-
11000	202	3110	17014 STRS BENEFITS - INSTRUCTIONAL	7,494	12,087	12,087	-
11000	202	3110	17016 STRS BENEFITS - INSTRUCTIONAL	18,531	15,109	15,109	-
11000	202	3110	17017 STRS BENEFITS - INSTRUCTIONAL	7,633	11,651	11,651	-
11000	202	3110	19011 STRS BENEFITS - INSTRUCTIONAL	15,445	10,617	10,617	-
11000	202	3110	19050 STRS BENEFITS - INSTRUCTIONAL	-	722	722	-
11000	202	3110	19051 STRS BENEFITS - INSTRUCTIONAL	6,685	13,063	13,063	-
11000	202	3110	19111 STRS BENEFITS - INSTRUCTIONAL	16,442	12,340	12,340	-
11000	202	3110	19140 STRS BENEFITS - INSTRUCTIONAL	628			-
11000	202	3110	20010 STRS BENEFITS - INSTRUCTIONAL	3,434	8,057	8,057	-
11000	202	3110	20011 STRS BENEFITS -INSTRUCTIONAL	17,226	8,863	8,863	-
11000	202	3110	20014 STRS BENEFITS - INSTRUCTIONAL	5,548	9,154	9,154	-
11000	202	3110	21041 STRS BENEFITS - INSTRUCTIONAL	588	721	721	-
11000	202	3110	21045 STRS BENEFITS - INSTRUCTIONAL	-	361	361	-
11000	202	3110	21050 STRS BENEFITS - INSTRUCTIONAL	882	3,247	3,247	-
11000	202	3110	21051 STRS BENEFITS - INSTRUCTIONAL	1,339	1,082	1,082	-
11000	202	3110	21056 STRS BENEFITS - INSTRUCTIONAL	4,980	7,933	7,933	-
11000	202	3110	22010 STRS BENEFITS - INSTRUCTIONAL	1,034	-	_ -	-
11000	202	3110		3,709	2,405	2,405	-
11000	202	3110	22012 STRS BENEFITS - INSTRUCTIONAL	16,321	10,019	10,019	-
11000	202	3110		8,940	8,531	8,531	-
11000	202	3110	22020 STRS BENEFITS - INSTRUCTIONAL	•	721	721	-
11000	202	3110	22040 STRS BENEFITS - INSTRUCTIONAL	1,586	1,804	1,804	-
11000	202	3110	22050 STRS BENEFITS - INSTRUCTIONAL	3,900	5,772	5,772	-
11000	202	3110	22060 STRS BENEFITS - INSTRUCTIONAL	4,500	4,329	4,329	-
11000	202	3110	22070 STRS BENEFITS - INSTRUCTIONAL	2,961	5,050	5,050	-
11000	202	3110	22080 STRS BENEFITS - INSTRUCTIONAL	5,055	8,926	8,926	-
11000	202	3110	49031 STRS BENEFITS -INSTRUCTIONAL	7,808	8,171	8,171	-
11000	202	3110	49301 STRS BENEFITS - INSTRUCTIONAL	2,393	2,561	2,561	-
11000	202	3110	49303 STRS BENEFITS - INSTRUCTIONAL	1,433	1,924	1,924	•
11000	202	3110	49308 STRS BENEFITS - INSTRUCTIONAL	2,225	5,538	5,538	-
11000	202	3110	49310 STRS BENEFITS - INSTRUCTIONAL	-	361	361	-
11000	202	3110	49996 STRS BENEFITS - INSTRUCTIONAL	3,532	924	924	-
11000	202	3110	49997 STRS BENEFITS - INSTRUCTIONAL	4,737	10,868	10,868	-
11000	202	3110	49999 STRS BENEFITS - INSTRUCTIONAL	5,799	13,842	13,842	-
11000	202	3110	60100 STRS BENEFITS - INSTRUCTIONAL	331	-	-	-
11000	202	3110	60103 STRS BENEFITS - INSTRUCTIONAL	24	-	-	-
11000	202	3110	63200 STRS BENEFITS - INSTRUCTIONAL	49	-	-	-
11000	202	3120	04012 STRS BENEFITS -NONINSTRUCTIONAL	2,000	2,183	2,183	-
11000	202	3120	07011 STRS BENEFITS - NONINSTRUCTIONAL	734	-	-	-
11000	202	3120	08351 STRS BENEFITS - NONINSTRUCTIONAL	3,000	2,895	2,895	-
11000	202	3120	10020 STRS BENEFITS - NONINSTRUCTIONAL	-	148	148	-
11000	202	3120	12043 STRS BENEFITS - NONINSTRUCTIONAL	7,000	6,695	6,695	-
11000	202	3120	15011 STRS BENEFITS - NONINSTRUCTIONAL	1,000	1,070	1,070	-
11000	202	3120	15013 STRS BENEFITS - NONINSTRUCTIONAL	1,000	1,046	1,046	-
11000	202	3120	16011 STRS BENEFITS - NONINSTRUCTIONAL	8,500	8,527	8,527	_

count Numb		Brogram Dagarintian	2014 /2015	2015 /2016		Da -4
	niz. Account		Est. Actuals	Budget	Unrestricted	Restricted
	02 3120	17012 STRS BENEFITS - NONINSTRUCTIONAL	2,300	2,276	2,276	-
	02 3120	20011 STRS BENEFITS - NONINSTRUCTIONAL	2,200	2,157	2,157	-
	02 3120	22011 STRS BENEFITS - NONINSTRUCTIONAL	5,600	5,602	5,602	-
	02 3120	49999 STRS BENEFITS - NONINSTRUCTIONAL	2,700	2,707	2,707	-
	02 3120	60100 STRS BENEFITS - NONINSTRUCTIONAL	1,000	777	777	-
	02 3210	08350 PERS BENEFITS - INSTRUCTIONAL	2	-	-	-
	02 3210	49999 PERS BENEFITS - INSTRUCTIONAL	5,600	5,570	5,570	-
	02 3220	00000 PERS BENEFITS - NONINSTRUCTIONAL	7,500	7,471	7,471	-
	02 3220	49999 PERS BENEFITS - NONINSTRUCTIONAL	4,086	-	-	-
	02 3220	60100 PERS BENEFITS - NONINSTRUCTIONAL	14,019	20,006	20,006	-
	02 3220	60103 PERS BENEFITS - NONINSTRUCTIONAL	8,500	8,530	8,530	-
	02 3220	60200 PERS BENEFITS - NONINSTRUCTIONAL	2,444	6,291	6,291	-
1000 20	02 3220	66003 PERS BENEFITS - NONINSTRUCTIONAL	1	-	-	-
1000 20	02 3310	04010 OASDI INSTRUCTIONAL	1,673	487	487	-
1000 20	02 3310	04011 OASDI INSTRUCTIONAL	976	1,266	1,266	
1000 20	02 3310	04012 OASDI INSTRUCTIONAL	1,133	1,570	1,570	
1000 20	02 3310	04013 OASDI INSTRUCTIONAL	1,000	1,151	1,151	-
1000 20	02 3310	04014 OASDI INSTRUCTIONAL	1,750	1,726	1,726	-
1000 20	02 3310	04990 OASDI INSTRUCTIONAL	· <u>-</u>	244	244	
	02 3310	05010 OASDI INSTRUCTIONAL	-	49	49	
	02 3310	05050 OASDI INSTRUCTIONAL	48	49	49	
	02 3310	05061 OASDI INSTRUCTIONAL	1,124	1,868	1,868	
	02 3310	05062 OASDI INSTRUCTIONAL	992	1,412	1,412	
	02 3310	05063 OASDI INSTRUCTIONAL	127	-	-	
	02 3310	05140 OASDI INSTRUCTIONAL	206	122	122	_
	02 3310	06020 OASDI INSTRUCTIONAL	-	92	92	
	02 3310	06144 OASDI INSTRUCTIONAL	96	195	195	
	02 3310	06146 OASDI INSTRUCTIONAL	181	292	292	
	02 3310	07010 OASDI INSTRUCTIONAL	248	268	268	,
	02 3310	07011 OASDI INSTRUCTIONAL	950		1,200	•
	02 3310	07012 OASDI INSTRUCTIONAL	60	1,200	1,200	•
	02 3310	07021 OASDI INSTRUCTIONAL	80	- 04		•
	02 3310		-	81	81	•
		07990 OASDI INSTRUCTIONAL	38	-	•	•
	02 3310	08090 OASDI INSTRUCTIONAL	48	-	-	•
	02 3310	08350 OASDI INSTRUCTIONAL	974	504	504	•
	02 3310	08351 OASDI INSTRUCTIONAL	800	738	738	•
	02 3310	08352 OASDI INSTRUCTIONAL	1,212	1,741	1,741	•
	02 3310	08353 OASDI INSTRUCTIONAL	668	1,270	1,270	•
	02 3310	08354 OASDI INSTRUCTIONAL	966	1,501	1,501	•
	02 3310	08355 OASDI INSTRUCTIONAL	923	406	406	•
	02 3310	08360 OASDI INSTRUCTIONAL	-	49	49	
	02 3310	08370 OASDI INSTRUCTIONAL	516	699	699	
	02 3310	09010 OASDI INSTRUCTIONAL	236	357	357	
1000 20	02 3310	09340 OASDI INSTRUCTIONAL	-	69	69	
1000 20	02 3310	09461 OASDI INSTRUCTIONAL	333	173	173	
1000 20	02 3310	09543 OASDI INSTRUCTIONAL	162	138	138	
	02 3310	09560 OASDI INSTRUCTIONAL	16	244	244	
	02 3310	09565 OASDI INSTRUCTIONAL	14	98	98	

ount N	umber rganiz. A	ccount F	Program Description	2014 /2015 Est. Actuals	2015 /2016	l ingoctatora	Dontwinter
1000	<u>19aniz. A</u> 202	3310	Program Description 09567 OASDI INSTRUCTIONAL	Est. Actuals	Budget	Unrestricted	Restricted
1000	202	3310	09580 OASDI INSTRUCTIONAL	1,251	331 146	331	-
1000	202	3310	10010 OASDI INSTRUCTIONAL	422 398	146	146	-
1000	202	3310			- 040	-	-
1000		3310	10020 OASDI INSTRUCTIONAL	953	948	948	-
	202		10040 OASDI INSTRUCTIONAL	1,213	341	341	-
1000	202	3310	10070 OASDI INSTRUCTIONAL	297	390	390	•
1000	202	3310	11050 OASDI INSTRUCTIONAL	371	374	374	•
1000	202	3310	11051 OASDI INSTRUCTIONAL	1,213	2,042	2,042	•
1000	202	3310	12042 OASDI INSTRUCTIONAL	655	1,142	1,142	•
1000	202	3310	12043 OASDI INSTRUCTIONAL	1,338	1,140	1,140	-
1000	202	3310	12044 OASDI INSTRUCTIONAL	1,091	1,434	1,434	-
1000	202	3310	12045 OASDI INSTRUCTIONAL	969	1,286	1,286	•
1000	202	3310	12046 OASDI INSTRUCTIONAL	999	1,324	1,324	-
1000	202	3310	12500 OASDI INSTRUCTIONAL	1,329	333	333	•
1000	202	3310	13050 OASDI INSTRUCTIONAL	•	244	244	•
1000	202	3310	13051 OASDI INSTRUCTIONAL	457	· •	- 	•
1000	202	3310	13052 OASDI INSTRUCTIONAL	1,284	1,991	1,991	•
1000	202	3310	13053 OASDI INSTRUCTIONAL	962	1,472	1,472	
1000	202	3310	13059 OASDI INSTRUCTIONAL	51	31	31	
1000	202	3310	15010 OASDI INSTRUCTIONAL	1,983	1,754	1,754	
1000	202	3310	15011 OASDI INSTRUCTIONAL	1,128	1,505	1,505	
1000	202	3310	15012 OASDI INSTRUCTIONAL	900	1,622	1,622	
1000	202	3310	15013 OASDI INSTRUCTIONAL	1,239	1,434	1,434	
1000	202	3310	15014 OASDI INSTRUCTIONAL	932	1,392	1,392	
1000	202	3310	15015 OASDI INSTRUCTIONAL	840	1,006	1,006	
1000	202	3310	15016 OASDI INSTRUCTIONAL	1,183	1,977	1,977	
1000	202	3310	15017 OASDI INSTRUCTIONAL	720	1,062	1,062	
1000	202	3310	15060 OASDI INSTRUCTIONAL	298	364	364	
1000	202	3310	15091 OASDI INSTRUCTIONAL	1,300	1,662	1,662	
1000	202	3310	15990 OASDI INSTRUCTIONAL	· -	146	146	
1000	202	3310	16010 OASDI INSTRUCTIONAL	433	260	260	,
1000	202	3310	16011 OASDI INSTRUCTIONAL	880	217	217	
1000	202	3310	17010 OASDI INSTRUCTIONAL	1,448	2,031	2,031	
1000	202	3310	17011 OASDI INSTRUCTIONAL	1,042	1,922	1,922	
1000	202	3310	17012 OASDI INSTRUCTIONAL	1,258	2,476	2,476	
1000	202	3310	17013 OASDI INSTRUCTIONAL	1,131	1,966	1,966	
1000	202	3310	17014 OASDI INSTRUCTIONAL	1,207	1,633	1,633	
1000	202	3310	17016 OASDI INSTRUCTIONAL	1,387	2,042	2,042	
1000	202	3310	17017 OASDI INSTRUCTIONAL	1,247	1,574	1,574	
1000	202	3310	19011 OASDI INSTRUCTIONAL	889	1,435	1,435	
1000	202	3310	19050 OASDI INSTRUCTIONAL	-	98	98	
1000	202	3310	19051 OASDI INSTRUCTIONAL	1,092	1,765	1,765	
1000	202	3310	19111 OASDI INSTRUCTIONAL	1,052	1,668	1,668	
1000	202	3310	19140 OASDI INSTRUCTIONAL	105	1,000	-	
1000	202	3310	20010 OASDI INSTRUCTIONAL	1,040	1,089	1,089	•
1000	202	3310	20010 CASDI INSTRUCTIONAL	1,283	1,198	1,198	•
1000	202	3310	20011 OASDI INSTRUCTIONAL	906	1,198	1,196	•

Account	Number			2014 /2015	2015 /2016		
Fund (Organiz. A	Accounti	Program Description	Est. Actuals	Budget	Unrestricted	Restricted
11000	202	3310	21045 OASDI INSTRUCTIONAL	-	49	49	-
11000	202	3310	21050 OASDI INSTRUCTIONAL	295	439	439	-
11000	202	3310	21051 OASDI INSTRUCTIONAL	220	146	146	•
11000	202	3310	21056 OASDI INSTRUCTIONAL	814	1,072	1,072	•
11000	202	3310	22010 OASDI INSTRUCTIONAL	527	-	-	•
11000	202	3310	22011 OASDI INSTRUCTIONAL	606	325	325	-
11000	202	3310	22012 OASDI INSTRUCTIONAL	1,032	1,354	1,354	-
11000	202	3310	22013 OASDI INSTRUCTIONAL	1,200	1,153	1,153	•
11000	202	3310	22020 OASDI INSTRUCTIONAL	-	97	97	•
11000	202	3310	22040 OASDI INSTRUCTIONAL	555	244	244	•
11000	202	3310	22050 OASDI INSTRUCTIONAL	661	780	780	•
11000	202	3310	22060 OASDI INSTRUCTIONAL	412	585	585	-
11000	202	3310	22070 OASDI INSTRUCTIONAL	393	682	682	-
11000	202	3310	22080 OASDI INSTRUCTIONAL	831	1,206	1,206	-
11000	202	3310	49031 OASDI INSTRUCTIONAL	1,275	1,104	1,104	-
11000	202	3310	49301 OASDI INSTRUCTIONAL	684	346	346	-
11000	202	3310	49303 OASDI INSTRUCTIONAL	71	260	260	-
11000	202	3310	49308 OASDI INSTRUCTIONAL	450	748	748	-
11000	202	3310	49310 OASDI INSTRUCTIONAL	-	49	49	-
11000	202	3310	49996 OASDI INSTRUCTIONAL	577	125	125	-
11000	202	3310	49997 OASDI INSTRUCTIONAL	773	1,469	1,469	-
11000	202	3310	49999 OASDI INSTRUCTIONAL	1,617	5,467	5,467	-
11000	202	3310	60100 OASDI INSTRUCTIONAL	69	-	-	•
11000	202	3310	60103 OASDI INSTRUCTIONAL	4	-	-	-
11000	202	3310	63200 OASDI INSTRUCTIONAL	8	-	-	-
11000	202	3310	64997 OASDI INSTRUCTIONAL	22	-	-	-
11000	202	3320	00000 OASDI NONINSTRUCTIONAL	5,000	4,825	4,825	•
11000	202	3320	04012 OASDI NONINSTRUCTIONAL	-	295	295	-
11000	202	3320	07011 OASDI NONINSTRUCTIONAL	120	-	-	-
11000	202	3320	08351 OASDI NONINSTRUCTIONAL	-	391	391	-
11000	202	3320	10020 OASDI NONINSTRUCTIONAL	-	20	20	-
11000	202	3320	12043 OASDI NONINSTRUCTIONAL	1,000	857	857	•
11000	202	3320	15011 OASDI NONINSTRUCTIONAL	-	145	145	-
11000	202	3320	15013 OASDI NONINSTRUCTIONAL	-	141	141	-
11000	202	3320	16011 OASDI NONINSTRUCTIONAL	1,200	1,152	1,152	•
11000	202	3320	17012 OASDI NONINSTRUCTIONAL	500	308	308	-
11000	202	3320	20011 OASDI NONINSTRUCTIONAL	300	291	291	-
11000	202	3320	22011 OASDI NONINSTRUCTIONAL	1,000	757	757	•
11000	202	3320	49031 OASDI NONINSTRUCTIONAL	-	1	1	•
11000	202	3320	49999 OASDI NONINSTRUCTIONAL	2,656	366	366	•
11000	202	3320	60100 OASDI NONINSTRUCTIONAL	9,242	13,023	13,023	-
11000	202	3320	60103 OASDI NONINSTRUCTIONAL	5,600	5,508	5,508	-
11000	202	3320	60200 OASDI NONINSTRUCTIONAL	1,589	4,062	4,062	-
11000	202	3320	66003 OASDI NONINSTRUCTIONAL	1	•	•	-
11000	202	3410	04010 HEALTH - INSTRUCTIONAL	13,813	-	-	•
11000	202	3410	04011 HEALTH - INSTRUCTIONAL	13,813	19,053	19,053	•
11000	202	3410	04012 HEALTH - INSTRUCTIONAL	13,813	15,242	15,242	•
11000	202	3410	04013 HEALTH - INSTRUCTIONAL	13,527	19,053	19,053	-

Transmission Tran	Account	Number			2014 /2015	2015 /2016		
11000 202 3410 05661 HEALTH - INSTRUCTIONAL 13,813 19,053 19,053 19,053 1000 202 3410 07011 HEALTH - INSTRUCTIONAL 13,813 19,053 19,053 -	Fund (Organiz. A	ccountl	Program Description	Est. Actuals	Budget	Unrestricted	Restricted
11000 202 3410 05092 HEALTH - INSTRUCTIONAL 13,813 19,053 19,053 19,053 11000 202 3410 07011 HEALTH - INSTRUCTIONAL 772 -	11000	202	3410	04014 HEALTH - INSTRUCTIONAL	20,000	19,053	19,053	-
1000 202 3410 2071 HEALTH - INSTRUCTIONAL 9.087 19.053 19.053 - 19.051 19	11000	202	3410	05061 HEALTH - INSTRUCTIONAL	13,813	19,053	19,053	-
11000 202 3410 07012 HEALTH - INSTRUCTIONAL 5,194 8,002 8,002 - 1,000 1,000 202 3410 08354 HEALTH - INSTRUCTIONAL 13,813 19,053 19,053 - 1,000 1,000 202 3410 08354 HEALTH - INSTRUCTIONAL 14,366 19,053 19,053 - 1,000 202 3410 08354 HEALTH - INSTRUCTIONAL 14,366 19,053 19,053 - 1,000 202 3410 10161 HEALTH - INSTRUCTIONAL 10,717 19,053 19,053 - 1,000 202 3410 10204 HEALTH - INSTRUCTIONAL 12,862 1,000 202 3410 10204 HEALTH - INSTRUCTIONAL 13,813 19,053 19,053 - 1,000 202 3410 10204 HEALTH - INSTRUCTIONAL 13,813 19,053 19,053 - 1,000 202 3410 10204 HEALTH - INSTRUCTIONAL 13,813 19,053 19,053 - 1,000 202 3410 10204 HEALTH - INSTRUCTIONAL 13,813 19,053 19,053 - 1,000 202 3410 10204 HEALTH - INSTRUCTIONAL 13,813 19,053 19,053 - 1,000 202 3410 10204 HEALTH - INSTRUCTIONAL 13,813 19,053 19,053 - 1,000 202 3410 10204 HEALTH - INSTRUCTIONAL 13,813 19,053 19,053 - 1,000 202 3410 10204 HEALTH - INSTRUCTIONAL 13,813 19,053 19,053 - 1,000 202 3410 10204 HEALTH - INSTRUCTIONAL 13,813 19,053 19,053 - 1,000 202 3410 10204 HEALTH - INSTRUCTIONAL 13,813 19,053 19,053 - 1,000 202 3410 10204 HEALTH - INSTRUCTIONAL 13,813 19,053 19,053 - 1,000 202 3410 10204 HEALTH - INSTRUCTIONAL 13,813 19,053 19,053 19,053 - 1,000 202 3410 10204 HEALTH - INSTRUCTIONAL 13,813 19,053 19,053 19,053 19,053 - 1,000 202 3410 10204 HEALTH - INSTRUCTIONAL 13,813 19,053 19,053 19,053 - 1,000 202 3410 10204 HEALTH - INSTRUCTIONAL 13,813 19,053 19,053 19,053 - 1,000 202 3410 10204 HEALTH - INSTRUCTIONAL 13,813 19,053 19,053 19,053 - 1,000 202 3410 10204 HEALTH - INSTRUCTIONAL 13,813 19,053 19,053 19,053 - 1,000 202 3410 20204 HEALTH - INSTRUCTION	11000	202	3410	05062 HEALTH - INSTRUCTIONAL	13,813	19,053	19,053	-
11000 202 23410 0835 HEALTH - INSTRUCTIONAL 5, 194 8,002 8,002 -1	11000	202	3410	07011 HEALTH - INSTRUCTIONAL	9,087	19,053	19,053	-
11000 202 3410 08352 HEALTH - INSTRUCTIONAL 13,813 19,063 19,063 19,063 11000 202 3410 08353 HEALTH - INSTRUCTIONAL 14,306 19,063 19,063 19,053 -1,000 202 3410 10151 HEALTH - INSTRUCTIONAL 12,665 -1,000 202 3410 10204 HEALTH - INSTRUCTIONAL 12,665 -1,000 202 3410 12042 HEALTH - INSTRUCTIONAL 13,527 9,526 9,526 -1,000 202 3410 12043 HEALTH - INSTRUCTIONAL 13,813 19,063 19,053 -1,000 202 3410 12044 HEALTH - INSTRUCTIONAL 13,813 19,063 19,053 -1,000 202 3410 12046 HEALTH - INSTRUCTIONAL 13,813 19,063 19,053 -1,000 202 3410 12046 HEALTH - INSTRUCTIONAL 13,813 19,063 19,053 -1,000 202 3410 12046 HEALTH - INSTRUCTIONAL 13,813 19,063 19,053 -1,000 202 3410 12046 HEALTH - INSTRUCTIONAL 13,813 19,063 19,053 -1,000 202 3410 12052 HEALTH - INSTRUCTIONAL 13,813 19,063 19,053 -1,000 202 3410 12052 HEALTH - INSTRUCTIONAL 13,813 19,063 19,053 -1,000 202 3410 15010 HEALTH - INSTRUCTIONAL 13,813 19,063 19,053 -1,000 202 3410 15011 HEALTH - INSTRUCTIONAL 13,813 17,147 17,147 -1,000 202 3410 15011 HEALTH - INSTRUCTIONAL 13,813 17,147 17,147 -1,000 202 3410 15013 HEALTH - INSTRUCTIONAL 12,052 19,053 19,053 -1,000 202 3410 15013 HEALTH - INSTRUCTIONAL 12,052 19,053 19,053 -1,000 202 3410 15013 HEALTH - INSTRUCTIONAL 13,813 19,053 19,053 -1,000 202 3410 15014 HEALTH - INSTRUCTIONAL 13,813 19,053 19,053 -1,000 202 3410 15014 HEALTH - INSTRUCTIONAL 13,813 19,053 19,053 -1,000 202 3410 15014 HEALTH - INSTRUCTIONAL 13,813 19,053 19,053 -1,000 202 3410 15014 HEALTH - INSTRUCTIONAL 13,813 19,053 19,053 19,053 -1,000 202 3410 2014 HEALTH - INSTRUCTIONAL 13,813 19,053 19,053 19,053 -1,000 202 3410 2014 HEALTH - INSTRUCTIONAL 13,813 19,053 19,053	11000	202	3410			•	· -	-
11000 202 3410 08352 HEALTH - INSTRUCTIONAL 13,813 19,063 19,063 19,063 11000 202 3410 08353 HEALTH - INSTRUCTIONAL 14,306 19,063 19,063 19,053 -1,000 202 3410 10151 HEALTH - INSTRUCTIONAL 12,665 -1,000 202 3410 10204 HEALTH - INSTRUCTIONAL 12,665 -1,000 202 3410 12042 HEALTH - INSTRUCTIONAL 13,527 9,526 9,526 -1,000 202 3410 12043 HEALTH - INSTRUCTIONAL 13,813 19,063 19,053 -1,000 202 3410 12044 HEALTH - INSTRUCTIONAL 13,813 19,063 19,053 -1,000 202 3410 12046 HEALTH - INSTRUCTIONAL 13,813 19,063 19,053 -1,000 202 3410 12046 HEALTH - INSTRUCTIONAL 13,813 19,063 19,053 -1,000 202 3410 12046 HEALTH - INSTRUCTIONAL 13,813 19,063 19,053 -1,000 202 3410 12046 HEALTH - INSTRUCTIONAL 13,813 19,063 19,053 -1,000 202 3410 12052 HEALTH - INSTRUCTIONAL 13,813 19,063 19,053 -1,000 202 3410 12052 HEALTH - INSTRUCTIONAL 13,813 19,063 19,053 -1,000 202 3410 15010 HEALTH - INSTRUCTIONAL 13,813 19,063 19,053 -1,000 202 3410 15011 HEALTH - INSTRUCTIONAL 13,813 17,147 17,147 -1,000 202 3410 15011 HEALTH - INSTRUCTIONAL 13,813 17,147 17,147 -1,000 202 3410 15013 HEALTH - INSTRUCTIONAL 12,052 19,053 19,053 -1,000 202 3410 15013 HEALTH - INSTRUCTIONAL 12,052 19,053 19,053 -1,000 202 3410 15013 HEALTH - INSTRUCTIONAL 13,813 19,053 19,053 -1,000 202 3410 15014 HEALTH - INSTRUCTIONAL 13,813 19,053 19,053 -1,000 202 3410 15014 HEALTH - INSTRUCTIONAL 13,813 19,053 19,053 -1,000 202 3410 15014 HEALTH - INSTRUCTIONAL 13,813 19,053 19,053 -1,000 202 3410 15014 HEALTH - INSTRUCTIONAL 13,813 19,053 19,053 19,053 -1,000 202 3410 2014 HEALTH - INSTRUCTIONAL 13,813 19,053 19,053 19,053 -1,000 202 3410 2014 HEALTH - INSTRUCTIONAL 13,813 19,053 19,053	11000	202	3410	08351 HEALTH - INSTRUCTIONAL	5,194	8,002	8,002	-
1000 202 3410 08584 REALTH - INSTRUCTIONAL 14,306 19,063 19,063 19,063 1000 202 3410 12042 REALTH - INSTRUCTIONAL 2,852 -	11000	202	3410	08352 HEALTH - INSTRUCTIONAL	13,813	19,053		-
11000 202 3410 11051 HEALTH - INSTRUCTIONAL 10,717 19,063 19,063 -1 11000 202 3410 12043 HEALTH - INSTRUCTIONAL 13,827 9,526 9,526 -1 11000 202 3410 12044 HEALTH - INSTRUCTIONAL 13,813 19,053 19,053 -3 11000 202 3410 12044 HEALTH - INSTRUCTIONAL 13,813 19,053 19,053 -3 11000 202 3410 12045 HEALTH - INSTRUCTIONAL 13,813 19,053 19,053 -3 11000 202 3410 13052 HEALTH - INSTRUCTIONAL 13,813 19,053 19,053 -3 11000 202 3410 13053 HEALTH - INSTRUCTIONAL 13,813 19,053 19,053 -3 11000 202 3410 13053 HEALTH - INSTRUCTIONAL 13,813 19,053 19,053 -3 11000 202 3410 15011 HEALTH - INSTRUCTIONAL 13,813 19,053 19,053 -3 11000 202 3410 15011 HEALTH - INSTRUCTIONAL 13,813 17,147 17,147 -7 11000 202 3410 15011 HEALTH - INSTRUCTIONAL 12,052 19,053 19,053 -3 11000 202 3410 15011 HEALTH - INSTRUCTIONAL 12,052 19,053 19,053 -3 11000 202 3410 15011 HEALTH - INSTRUCTIONAL 12,052 19,053 19,053 -3 11000 202 3410 15011 HEALTH - INSTRUCTIONAL 13,813 19,053 19,053 -3 11000 202 3410 15011 HEALTH - INSTRUCTIONAL 13,813 19,053 19,053 -3 11000 202 3410 15011 HEALTH - INSTRUCTIONAL 13,813 19,053 19,053 -3 11000 202 3410 15011 HEALTH - INSTRUCTIONAL 13,813 19,053 19,053 -3 11000 202 3410 15011 HEALTH - INSTRUCTIONAL 13,813 19,053 19,053 -3 11000 202 3410 15011 HEALTH - INSTRUCTIONAL 13,813 19,053 19,053 -3 11000 202 3410 15011 HEALTH - INSTRUCTIONAL 13,813 19,053 19,053 -3 11000 202 3410 15011 HEALTH - INSTRUCTIONAL 13,813 19,053 19,053 -3 11000 202 3410 15011 HEALTH - INSTRUCTIONAL 13,813 19,053 19,053 -3 11000 202 3410 15011 HEALTH - INSTRUCTIONAL 13,813 19,053 19,053 -3 11000 202 3410 2011 HEALTH - INSTRUCTIONAL 13,813 19,053	11000	202	3410	08353 HEALTH - INSTRUCTIONAL	6,764	9,526	9,526	-
11000 202 3410 12042 HEALTH - INSTRUCTIONAL 13,527 9,526 9,526 - 11000 202 3410 12043 HEALTH - INSTRUCTIONAL 13,813 19,053 19,053 - 11000 202 3410 12044 HEALTH - INSTRUCTIONAL 13,813 19,053 19,053 - 11000 202 3410 12046 HEALTH - INSTRUCTIONAL 13,813 19,053 19,053 - 11000 202 3410 13052 HEALTH - INSTRUCTIONAL 13,813 19,053 19,053 - 11000 202 3410 13053 HEALTH - INSTRUCTIONAL 13,813 19,053 19,053 - 11000 202 3410 13053 HEALTH - INSTRUCTIONAL 13,813 19,053 19,053 10,000 202 3410 15011 HEALTH - INSTRUCTIONAL 13,813 19,053 19,053 10,000 202 3410 15011 HEALTH - INSTRUCTIONAL 13,813 17,147 17,147 - 1,7147 -	11000	202	3410	08354 HEALTH - INSTRUCTIONAL	14,306	19,053	19,053	-
11000 202 3410 12042 HEALTH - INSTRUCTIONAL 2,652 -	11000	202	3410	11051 HEALTH - INSTRUCTIONAL	10,717	19,053	19,053	-
11000 202 3410 12044 HEALTH - INSTRUCTIONAL 13,813 19,053 19,053 - 1,000 202 3410 12045 HEALTH - INSTRUCTIONAL 13,813 19,053 19,053 - 1,000 202 3410 13052 HEALTH - INSTRUCTIONAL 13,813 19,053 19,053 - 1,000 202 3410 13052 HEALTH - INSTRUCTIONAL 13,813 19,053 19,053 - 1,000 202 3410 13052 HEALTH - INSTRUCTIONAL 13,813 19,053 19,053 - 1,000 202 3410 15011 HEALTH - INSTRUCTIONAL 13,813 19,053 19,053 1,000 202 3410 15011 HEALTH - INSTRUCTIONAL 13,813 17,147 17,147 - 1,100 202 3410 15012 HEALTH - INSTRUCTIONAL 17,717 19,053 19,053 - 1,000 202 3410 15013 HEALTH - INSTRUCTIONAL 12,052 19,053 19,053 - 1,000 202 3410 15013 HEALTH - INSTRUCTIONAL 13,813 19,053 19,053 - 1,000 202 3410 15014 HEALTH - INSTRUCTIONAL 13,813 19,053 19,053 - 1,000 202 3410 15014 HEALTH - INSTRUCTIONAL 13,813 19,053 19,053 - 1,000 202 3410 15014 HEALTH - INSTRUCTIONAL 13,813 19,053 19,053 - 1,000 202 3410 15014 HEALTH - INSTRUCTIONAL 13,813 19,053 19,053 - 1,000 202 3410 15014 HEALTH - INSTRUCTIONAL 13,813 19,053 19,053 - 1,000 202 3410 15014 HEALTH - INSTRUCTIONAL 13,813 19,053 19,053 - 1,000 202 3410 15014 HEALTH - INSTRUCTIONAL 13,813 19,053 19,053 - 1,000 202 3410 15014 HEALTH - INSTRUCTIONAL 13,813 19,053 19,053 - 1,000 202 3410 17014 HEALTH - INSTRUCTIONAL 13,813 19,053 19,053 - 1,000 202 3410 17014 HEALTH - INSTRUCTIONAL 13,813 19,053 19,053 - 1,000 202 3410 17014 HEALTH - INSTRUCTIONAL 13,813 19,053 19,053 - 1,000 202 3410 17014 HEALTH - INSTRUCTIONAL 13,813 19,053 19,053 - 1,000 202 3410 17014 HEALTH - INSTRUCTIONAL 13,813 19,053 19,053 - 1,000 202 3410 17014 HEALTH - INSTRUCTIONAL 13,813 19,053 19,053 19,053 - 1,000 202 3410 20014 HEAL	11000	202	3410	12042 HEALTH - INSTRUCTIONAL		-		-
11000 202 3410 12045 HEALTH - INSTRUCTIONAL 13,813 19,053 19,053 1,1000 202 3410 12046 HEALTH - INSTRUCTIONAL 13,813 19,053 19,053 1,1000 202 3410 13052 HEALTH - INSTRUCTIONAL 13,813 19,053 19,053 1,1000 202 3410 15010 HEALTH - INSTRUCTIONAL 13,813 19,053 19,053 1,1000 202 3410 15011 HEALTH - INSTRUCTIONAL 13,813 17,147 17,147 1,1	11000	202	3410	12043 HEALTH - INSTRUCTIONAL	13,527	9,526	9,526	-
11000 202 3410 12046 HEALTH - INSTRUCTIONAL 13,527 19,053 19,053 19,053 11000 202 3410 13053 HEALTH - INSTRUCTIONAL 13,813 19,053 19,053 11000 202 3410 15010 HEALTH - INSTRUCTIONAL 6,096	11000	202	3410	12044 HEALTH - INSTRUCTIONAL	13,813	19,053	19,053	-
11000 202 3410 13052 HEALTH - INSTRUCTIONAL 13,813 19,053 19,053 -1	11000	202	3410	12045 HEALTH - INSTRUCTIONAL	13,813	19,053	19,053	-
11000 202 3410 13053 HEALTH - INSTRUCTIONAL 13,813 19,053 19,053 -	11000	202	3410	12046 HEALTH - INSTRUCTIONAL	13,527	19,053	19,053	-
11000 202 3410 15010 HEALTH - INSTRUCTIONAL 13,813 17,147 17,147 1,1000 202 3410 15012 HEALTH - INSTRUCTIONAL 17,117 19,053 19,053 1,1000 202 3410 15012 HEALTH - INSTRUCTIONAL 12,052 19,053 19,053 1,1000 202 3410 15014 HEALTH - INSTRUCTIONAL 13,813 19,053 19,053 1,1000 202 3410 15014 HEALTH - INSTRUCTIONAL 13,813 19,053 19,053 1,1000 202 3410 15016 HEALTH - INSTRUCTIONAL 13,813 19,053 19,053 1,1000 202 3410 15016 HEALTH - INSTRUCTIONAL 13,813 19,053 19,053 1,1000 202 3410 15017 HEALTH - INSTRUCTIONAL 13,813 19,053 19,053 1,1000 202 3410 15017 HEALTH - INSTRUCTIONAL 13,813 19,053 19,053 1,1000 202 3410 15017 HEALTH - INSTRUCTIONAL 13,813 19,053 19,053 1,1000 202 3410 15017 HEALTH - INSTRUCTIONAL 13,813 19,053 19,053 1,1000 202 3410 17011 HEALTH - INSTRUCTIONAL 13,813 19,053 19,053 1,1000 202 3410 17011 HEALTH - INSTRUCTIONAL 13,813 19,053 19,053 1,1000 202 3410 17011 HEALTH - INSTRUCTIONAL 13,813 19,053 19,053 1,1000 202 3410 17014 HEALTH - INSTRUCTIONAL 13,813 19,053 19,053 1,1000 202 3410 17014 HEALTH - INSTRUCTIONAL 10,717 19,053 19,053 1,1000 202 3410 17014 HEALTH - INSTRUCTIONAL 10,717 19,053 19,053 1,1000 202 3410 17016 HEALTH - INSTRUCTIONAL 10,451 19,053 19,053 1,1000 202 3410 17016 HEALTH - INSTRUCTIONAL 10,451 19,053 19,053 1,1000 202 3410 17017 HEALTH - INSTRUCTIONAL 10,451 19,053 19,053 1,1000 202 3410 17016 HEALTH - INSTRUCTIONAL 10,451 19,053 19,053 1,1003 1,1000 202 3410 2010 HEALTH - INSTRUCTIONAL 13,813 19,053 19,053 1,1000 202 3410 2010 HEALTH - INSTRUCTIONAL 13,813 19,053 19,053 1,1000 202 3410 2010 HEALTH - INSTRUCTIONAL 13,813 19,053 19,053 1,1000 202 3410 2010 HEALTH - INSTRUCTIONAL 13,813 19,053	11000	202	3410	13052 HEALTH - INSTRUCTIONAL		19,053	19,053	-
11000 202 3410 15011 HEALTH - INSTRUCTIONAL 13,813 17,147 19,053 19,053 - 11000 202 3410 15013 HEALTH - INSTRUCTIONAL 12,052 19,053 19,053 - 11000 202 3410 15013 HEALTH - INSTRUCTIONAL 12,052 19,053 19,053 19,053 - 11000 202 3410 15014 HEALTH - INSTRUCTIONAL 10,125 13,866 13,866 - 11000 202 3410 15015 HEALTH - INSTRUCTIONAL 13,813 19,053 19,053 19,053 - 11000 202 3410 15015 HEALTH - INSTRUCTIONAL 13,613 19,053 19,053 - 11000 202 3410 15017 HEALTH - INSTRUCTIONAL 13,813 19,053 19,053 - 11000 202 3410 15017 HEALTH - INSTRUCTIONAL 13,813 19,053 19,053 - 11000 202 3410 15017 HEALTH - INSTRUCTIONAL 13,813 19,053 19,053 - 11000 202 3410 15017 HEALTH - INSTRUCTIONAL 13,813 19,053 19,053 - 11000 202 3410 17011 HEALTH - INSTRUCTIONAL 13,813 19,053 19,053 - 11000 202 3410 17011 HEALTH - INSTRUCTIONAL 13,813 19,053 19,053 - 11000 202 3410 17013 HEALTH - INSTRUCTIONAL 13,527 15,242 15,242 - 11000 202 3410 17014 HEALTH - INSTRUCTIONAL 10,717 19,053 19,053 - 11000 202 3410 17014 HEALTH - INSTRUCTIONAL 10,717 19,053 19,053 - 11000 202 3410 17014 HEALTH - INSTRUCTIONAL 13,527 19,053 19,053 - 11000 202 3410 17017 HEALTH - INSTRUCTIONAL 13,527 19,053 19,053 - 11000 202 3410 17017 HEALTH - INSTRUCTIONAL 13,527 19,053 19,053 - 11000 202 3410 17017 HEALTH - INSTRUCTIONAL 13,527 19,053 19,053 - 11000 202 3410 17017 HEALTH - INSTRUCTIONAL 13,813 19,053 19,053 - 11000 202 3410 17017 HEALTH - INSTRUCTIONAL 13,813 19,053 19,053 - 11000 202 3410 20010 HEALTH - INSTRUCTIONAL 13,813 19,053 19,053 - 11000 202 3410 20010 HEALTH - INSTRUCTIONAL 13,813 19,053 19,053 - 11000 202 3410 20010 HEALTH - INSTRUCTIONAL 13,813 19,053 19,053 - 11000 202 3410 2001	11000	202	3410	13053 HEALTH - INSTRUCTIONAL	13,813	19,053	19,053	-
11000 202 3410 15012 HEALTH - INSTRUCTIONAL 12,052 19,053 19,053 -1,005 11,000 202 3410 15013 HEALTH - INSTRUCTIONAL 12,052 19,053 19,053 -1,005 11,000 202 3410 15014 HEALTH - INSTRUCTIONAL 13,813 19,053 19,053 -1,005 11,000 202 3410 15016 HEALTH - INSTRUCTIONAL 13,527 19,053 19,053 19,053 -1,005 11,000 202 3410 15016 HEALTH - INSTRUCTIONAL 13,527 19,053 19,053 19,053 -1,005 11,000 202 3410 15017 HEALTH - INSTRUCTIONAL 13,813 19,053 19,053 19,053 -1,005 11,000 202 3410 15011 HEALTH - INSTRUCTIONAL 13,813 19,053 19,053 -1,005 11,000 202 3410 16011 HEALTH - INSTRUCTIONAL 13,813 19,053 19,053 -1,005 11,000 202 3410 17011 HEALTH - INSTRUCTIONAL 13,813 19,053 19,053 -1,005 11,000 202 3410 17014 HEALTH - INSTRUCTIONAL 13,527 15,242 15,242 -1,005 11,000 202 3410 17014 HEALTH - INSTRUCTIONAL 10,717 19,053 19,053 -1,005 11,000 202 3410 17014 HEALTH - INSTRUCTIONAL 10,717 19,053 19,053 -1,005 11,000 202 3410 17014 HEALTH - INSTRUCTIONAL 13,527 13,966 13,966 -1,005 11,000 202 3410 17014 HEALTH - INSTRUCTIONAL 13,527 19,053 19,053 -1,005 19,053 -1,005 19,053 -1,005 19,053 19,053 -1,005 19,053 19,053 -1,005 19,053 19,053 -1,005	11000	202	3410	15010 HEALTH - INSTRUCTIONAL	6,096	-	-	-
11000 202 3410 15012 HEALTH - INSTRUCTIONAL 12,052 19,053 19,053 -1,005 11,000 202 3410 15013 HEALTH - INSTRUCTIONAL 12,052 19,053 19,053 -1,005 11,000 202 3410 15014 HEALTH - INSTRUCTIONAL 13,813 19,053 19,053 -1,005 11,000 202 3410 15016 HEALTH - INSTRUCTIONAL 13,527 19,053 19,053 19,053 -1,005 11,000 202 3410 15016 HEALTH - INSTRUCTIONAL 13,527 19,053 19,053 19,053 -1,005 11,000 202 3410 15017 HEALTH - INSTRUCTIONAL 13,813 19,053 19,053 19,053 -1,005 11,000 202 3410 15011 HEALTH - INSTRUCTIONAL 13,813 19,053 19,053 -1,005 11,000 202 3410 16011 HEALTH - INSTRUCTIONAL 13,813 19,053 19,053 -1,005 11,000 202 3410 17011 HEALTH - INSTRUCTIONAL 13,813 19,053 19,053 -1,005 11,000 202 3410 17014 HEALTH - INSTRUCTIONAL 13,527 15,242 15,242 -1,005 11,000 202 3410 17014 HEALTH - INSTRUCTIONAL 10,717 19,053 19,053 -1,005 11,000 202 3410 17014 HEALTH - INSTRUCTIONAL 10,717 19,053 19,053 -1,005 11,000 202 3410 17014 HEALTH - INSTRUCTIONAL 13,527 13,966 13,966 -1,005 11,000 202 3410 17014 HEALTH - INSTRUCTIONAL 13,527 19,053 19,053 -1,005 19,053 -1,005 19,053 -1,005 19,053 19,053 -1,005 19,053 19,053 -1,005 19,053 19,053 -1,005	11000	202	3410	15011 HEALTH - INSTRUCTIONAL	13,813	17,147	17,147	-
11000 202 3410 15014 HEALTH - INSTRUCTIONAL 13,813 19,053 19,053 19,053 11000 202 3410 15015 HEALTH - INSTRUCTIONAL 13,527 19,053 19,053 -1,053 11000 202 3410 15017 HEALTH - INSTRUCTIONAL 13,813 19,053 19,053 -1,053 11000 202 3410 15017 HEALTH - INSTRUCTIONAL 13,813 19,053 19,053 -1,053 11000 202 3410 15091 HEALTH - INSTRUCTIONAL 13,813 19,053 19,053 -1,053 11000 202 3410 17011 HEALTH - INSTRUCTIONAL 13,813 19,053 19,053 -1,053 11000 202 3410 17011 HEALTH - INSTRUCTIONAL 13,813 19,053 19,053 -1,053 11000 202 3410 17012 HEALTH - INSTRUCTIONAL 13,527 15,242 15,242 -1,054 1,054 1,054 1,055 1,05	11000	202	3410	15012 HEALTH - INSTRUCTIONAL	7,717	19,053	19,053	-
11000 202 3410 15015 HEALTH - INSTRUCTIONAL 10,125 13,966 13,966 -	11000	202	3410	15013 HEALTH - INSTRUCTIONAL	12,052	19,053	19,053	-
11000 202 3410 15016 HEALTH - INSTRUCTIONAL 13,527 19,053 19,053	11000	202	3410	15014 HEALTH - INSTRUCTIONAL	13,813	19,053	19,053	-
11000 202 3410 15017 HEALTH - INSTRUCTIONAL 13,813 19,053 19,053 19,053 11000 202 3410 15091 HEALTH - INSTRUCTIONAL 13,813 19,053 19,053 19,053 11000 202 3410 16011 HEALTH - INSTRUCTIONAL 13,813 19,053 19,053 19,053 11000 202 3410 17011 HEALTH - INSTRUCTIONAL 13,813 19,053 19,053 19,053 11000 202 3410 17012 HEALTH - INSTRUCTIONAL 13,827 15,242 15,242 - 11000 202 3410 17013 HEALTH - INSTRUCTIONAL 10,717 19,053 19,053 - 11000 202 3410 17014 HEALTH - INSTRUCTIONAL 10,717 19,053 19,053 - 11000 202 3410 17016 HEALTH - INSTRUCTIONAL 13,827 19,053 19,053 - 11000 202 3410 17017 HEALTH - INSTRUCTIONAL 13,827 19,053 19,053 - 11000 202 3410 17017 HEALTH - INSTRUCTIONAL 10,451 19,053 19,053 - 11000 202 3410 19051 HEALTH - INSTRUCTIONAL 13,813 19,053 19,053 - 11000 202 3410 19051 HEALTH - INSTRUCTIONAL 13,813 19,053 19,053 - 11000 202 3410 20014 HEALTH - INSTRUCTIONAL 10,451 19,053 19,053 - 11000 202 3410 20014 HEALTH - INSTRUCTIONAL 10,451 19,053 19,053 - 11000 202 3410 20014 HEALTH - INSTRUCTIONAL 10,451 19,053 19,053 - 11000 202 3410 20014 HEALTH - INSTRUCTIONAL 13,813 19,053 19,053 - 11000 202 3410 20014 HEALTH - INSTRUCTIONAL 13,813 19,053 19,053 - 11000 202 3410 20014 HEALTH - INSTRUCTIONAL 13,813 19,053 19,053 - 11000 202 3410 20014 HEALTH - INSTRUCTIONAL 13,813 19,053 19,053 - 11000 202 3410 20014 HEALTH - INSTRUCTIONAL 13,813 19,053 19,053 - 11000 202 3410 20014 HEALTH - INSTRUCTIONAL 13,813 19,053 19,053 - 11000 202 3410 20014 HEALTH - INSTRUCTIONAL 13,813 19,053 19,053 - 11000 202 3410 20014 HEALTH - INSTRUCTIONAL 13,813 19,053 19,053 - 11000 202 3410 20014 HEALTH - INSTRUCTIONAL 13,813 19,053 19,053 - 11000 202 3410 200	11000	202	3410	15015 HEALTH - INSTRUCTIONAL	10,125	13,966	13,966	-
11000 202 3410 15091 HEALTH - INSTRUCTIONAL 13,813 19,053 19,053 19,053 11000 202 3410 16011 HEALTH - INSTRUCTIONAL 13,813 19,053 19,053 -	11000	202	3410	15016 HEALTH - INSTRUCTIONAL	13,527	19,053	19,053	-
11000 202 3410 16011 HEALTH - INSTRUCTIONAL 13,527 1,334 1,334 1,334 1,1000 202 3410 17011 HEALTH - INSTRUCTIONAL 13,813 19,053 19,053 1,0	11000	202	3410	15017 HEALTH - INSTRUCTIONAL	13,813	19,053	19,053	-
11000 202 3410 17011 HEALTH - INSTRUCTIONAL 13,813 19,053 19,053 -	11000	202	3410	15091 HEALTH - INSTRUCTIONAL	13,813	19,053	19,053	-
11000 202 3410 17012 HEALTH - INSTRUCTIONAL 13,527 15,242 15,242 -	11000	202	3410	16011 HEALTH - INSTRUCTIONAL	13,527	1,334	1,334	-
11000 202 3410 17013 HEALTH - INSTRUCTIONAL 10,717 19,053 19,053 - 1000 202 3410 17014 HEALTH - INSTRUCTIONAL 10,125 13,966 13,966 - 1000 202 3410 17016 HEALTH - INSTRUCTIONAL 13,527 19,053 19,053 - 1000 202 3410 17017 HEALTH - INSTRUCTIONAL 10,451 19,053 19,053 - 1000 202 3410 19011 HEALTH - INSTRUCTIONAL 10,451 19,053 19,053 - 1000 202 3410 19051 HEALTH - INSTRUCTIONAL 13,813 19,053 19,053 - 1000 202 3410 19051 HEALTH - INSTRUCTIONAL 10,451 19,053 19,053 - 1000 202 3410 20010 HEALTH - INSTRUCTIONAL 10,451 19,053 19,053 - 1000 202 3410 20011 HEALTH - INSTRUCTIONAL 10,451 19,053 19,053 - 1000 202 3410 20011 HEALTH - INSTRUCTIONAL 13,813 15,242 15,242 - 1000 202 3410 20011 HEALTH - INSTRUCTIONAL 13,813 19,053 19,053 - 1000 202 3410 20014 HEALTH - INSTRUCTIONAL 13,813 19,053 19,053 - 1000 202 3410 20014 HEALTH - INSTRUCTIONAL 12,295 19,053 19,053 - 1000 202 3410 20014 HEALTH - INSTRUCTIONAL 13,813 19,053 19,053 - 2000 10,000 2000 3410 20014 HEALTH - INSTRUCTIONAL 13,813 19,053 19,053 - 2000 2000 2000 2000 2000 3410 20014 HEALTH - INSTRUCTIONAL 13,813 19,053 19,053 - 2000 2000	11000	202	3410	17011 HEALTH - INSTRUCTIONAL		19,053	19,053	-
11000 202 3410 17014 HEALTH - INSTRUCTIONAL 10,125 13,966 13,966 - 11000 202 3410 17016 HEALTH - INSTRUCTIONAL 13,527 19,053 19,053 - 11000 202 3410 19011 HEALTH - INSTRUCTIONAL 10,451 19,053 19,053 - 11000 202 3410 19011 HEALTH - INSTRUCTIONAL 13,813 19,053 19,053 - 11000 202 3410 19111 HEALTH - INSTRUCTIONAL 10,451 19,053 19,053 - 11000 202 3410 19111 HEALTH - INSTRUCTIONAL 10,451 19,053 19,053 - 11000 202 3410 20010 HEALTH - INSTRUCTIONAL 13,813 15,242 15,242 - 11000 202 3410 20014 HEALTH - INSTRUCTIONAL 13,813 19,053 19,053 - 11000 202 3410 2014 HEALTH - INSTRUCTIONAL 13,813 19,053 19,053 - 11000 202 3410 20211 HEALTH - INSTRUCTIONAL 13,813 19,053 19,053	11000	202	3410	17012 HEALTH - INSTRUCTIONAL			15,242	-
11000 202 3410 17016 HEALTH - INSTRUCTIONAL 13,527 19,053 19,053 -	11000	202	3410	17013 HEALTH - INSTRUCTIONAL	10,717	19,053	19,053	-
11000 202 3410 17017 HEALTH - INSTRUCTIONAL 10,451 19,053 19,053 - 11000 202 3410 19011 HEALTH - INSTRUCTIONAL 9,260 19,053 19,053 - 11000 202 3410 19051 HEALTH - INSTRUCTIONAL 13,813 19,053 19,053 - 11000 202 3410 19111 HEALTH - INSTRUCTIONAL 10,451 19,053 19,053 - 11000 202 3410 20010 HEALTH - INSTRUCTIONAL 10,451 19,053 19,053 - 11000 202 3410 20010 HEALTH - INSTRUCTIONAL 13,813 15,242 15,242 - 11000 202 3410 20014 HEALTH - INSTRUCTIONAL 13,813 19,053 19,053 - 11000 202 3410 22011 HEALTH - INSTRUCTIONAL 12,295 19,053 19,053 - 11000 202 3410 22011 HEALTH - INSTRUCTIONAL 13,813 19,053 19,053 - 11000 202 3410 22013 HEALTH - INSTRUCTIONAL 13,813 19,053 19,053	11000	202	3410	17014 HEALTH - INSTRUCTIONAL		13,966	13,966	-
11000 202 3410 19011 HEALTH - INSTRUCTIONAL 9,260 19,053 19,053 - 11000 202 3410 19051 HEALTH - INSTRUCTIONAL 13,813 19,053 19,053 - 11000 202 3410 19111 HEALTH - INSTRUCTIONAL 10,451 19,053 19,053 - 11000 202 3410 20010 HEALTH - INSTRUCTIONAL 9,575 - - - 11000 202 3410 20011 HEALTH - INSTRUCTIONAL 13,813 19,053 19,053 - 11000 202 3410 20014 HEALTH - INSTRUCTIONAL 13,813 19,053 19,053 - 11000 202 3410 20156 HEALTH - INSTRUCTIONAL 12,295 19,053 19,053 - 11000 202 3410 22011 HEALTH - INSTRUCTIONAL 6,906 - - - 11000 202 3410 22013 HEALTH - INSTRUCTIONAL 13,813 19,053 19,053 - 11000 202 3410 22013 HEALTH - INSTRUCTIONAL 13,813 19,053 19,053 - <td>11000</td> <td>202</td> <td>3410</td> <td>17016 HEALTH - INSTRUCTIONAL</td> <td>13,527</td> <td>19,053</td> <td>19,053</td> <td>-</td>	11000	202	3410	17016 HEALTH - INSTRUCTIONAL	13,527	19,053	19,053	-
11000 202 3410 19051 HEALTH - INSTRUCTIONAL 13,813 19,053 19,053 - 11000 202 3410 19111 HEALTH - INSTRUCTIONAL 10,451 19,053 19,053 - 11000 202 3410 20010 HEALTH - INSTRUCTIONAL 9,575 - - - 11000 202 3410 20011 HEALTH - INSTRUCTIONAL 13,813 15,242 15,242 - 11000 202 3410 20014 HEALTH - INSTRUCTIONAL 13,813 19,053 19,053 - 11000 202 3410 21056 HEALTH - INSTRUCTIONAL 12,295 19,053 19,053 - 11000 202 3410 22011 HEALTH - INSTRUCTIONAL 6,906 - - - - 11000 202 3410 22012 HEALTH - INSTRUCTIONAL 13,813 19,053 19,053 - 11000 202 3410 22013 HEALTH - INSTRUCTIONAL 13,813 19,053 19,053 - 11000 202 3410 49031 HEALTH - INSTRUCTIONAL 13,813 19,053 19,053	11000	202	3410	17017 HEALTH - INSTRUCTIONAL	10,451	19,053	19,053	•
11000 202 3410 19111 HEALTH - INSTRUCTIONAL 10,451 19,053 19,053 - 11000 202 3410 20010 HEALTH - INSTRUCTIONAL 9,575 - - - 11000 202 3410 20011 HEALTH - INSTRUCTIONAL 13,813 19,053 19,053 - 11000 202 3410 2014 HEALTH - INSTRUCTIONAL 13,813 19,053 19,053 - 11000 202 3410 22011 HEALTH - INSTRUCTIONAL 12,295 19,053 19,053 - 11000 202 3410 22011 HEALTH - INSTRUCTIONAL 6,906 - - - - 11000 202 3410 22012 HEALTH - INSTRUCTIONAL 13,813 19,053 19,053 - 11000 202 3410 22013 HEALTH - INSTRUCTIONAL 13,813 19,053 19,053 - 11000 202 3410 49031 HEALTH - INSTRUCTIONAL 13,813 19,053 19,053 - 11000 202 3410 49031 HEALTH - INSTRUCTIONAL 13,813 19,053 19,053 <	11000	202	3410	19011 HEALTH - INSTRUCTIONAL	9,260	19,053	19,053	-
11000 202 3410 20010 HEALTH - INSTRUCTIONAL 9,575 - - - 11000 202 3410 20011 HEALTH - INSTRUCTIONAL 13,813 15,242 15,242 - 11000 202 3410 20014 HEALTH - INSTRUCTIONAL 13,813 19,053 19,053 - 11000 202 3410 21056 HEALTH - INSTRUCTIONAL 12,295 19,053 19,053 - 11000 202 3410 22011 HEALTH - INSTRUCTIONAL 6,906 - - - - 11000 202 3410 22012 HEALTH - INSTRUCTIONAL 13,813 19,053 19,053 - 11000 202 3410 22013 HEALTH - INSTRUCTIONAL 13,813 19,053 19,053 - 11000 202 3410 49031 HEALTH - INSTRUCTIONAL 13,813 19,053 19,053 - 11000 202 3410 49031 HEALTH - INSTRUCTIONAL 13,813 19,053 19,053 - 11000 202 3410 49996 HEALTH - INSTRUCTIONAL 8,096 1,905 1,905 <td< td=""><td>11000</td><td>202</td><td>3410</td><td>19051 HEALTH - INSTRUCTIONAL</td><td>13,813</td><td>19,053</td><td>19,053</td><td>-</td></td<>	11000	202	3410	19051 HEALTH - INSTRUCTIONAL	13,813	19,053	19,053	-
11000 202 3410 20011 HEALTH - INSTRUCTIONAL 13,813 15,242 15,242 - 11000 202 3410 20014 HEALTH - INSTRUCTIONAL 13,813 19,053 19,053 - 11000 202 3410 21056 HEALTH - INSTRUCTIONAL 12,295 19,053 19,053 - 11000 202 3410 22011 HEALTH - INSTRUCTIONAL 6,906 - - - - 11000 202 3410 22012 HEALTH - INSTRUCTIONAL 13,813 19,053 19,053 - 11000 202 3410 22070 HEALTH - INSTRUCTIONAL 13,813 19,053 19,053 - 11000 202 3410 49031 HEALTH - INSTRUCTIONAL 131 - - - - 11000 202 3410 49096 HEALTH - INSTRUCTIONAL 13,813 19,053 19,053 - 11000 202 3410 49096 HEALTH - INSTRUCTIONAL 8,096 1,905 1,905 - 11000 202 3410 49997 HEALTH - INSTRUCTIONAL 8,096 1,905 -	11000	202	3410	19111 HEALTH - INSTRUCTIONAL	10,451	19,053	19,053	-
11000 202 3410 20014 HEALTH - INSTRUCTIONAL 13,813 19,053 19,053 - 11000 202 3410 21056 HEALTH - INSTRUCTIONAL 12,295 19,053 19,053 - 11000 202 3410 22011 HEALTH - INSTRUCTIONAL 6,906 - - - - 11000 202 3410 22012 HEALTH - INSTRUCTIONAL 13,813 19,053 19,053 - 11000 202 3410 22013 HEALTH - INSTRUCTIONAL 13,813 19,053 19,053 - 11000 202 3410 49031 HEALTH - INSTRUCTIONAL 131 - - - 11000 202 3410 49031 HEALTH - INSTRUCTIONAL 13,813 19,053 19,053 - 11000 202 3410 49031 HEALTH - INSTRUCTIONAL 13,813 19,053 19,053 - 11000 202 3410 49096 HEALTH - INSTRUCTIONAL 8,096 1,905 1,905 - 11000 202 3410 49997 HEALTH - INSTRUCTIONAL 10,125 - - -	11000	202	3410	20010 HEALTH - INSTRUCTIONAL	9,575	•	-	-
11000 202 3410 21056 HEALTH - INSTRUCTIONAL 12,295 19,053 19,053 - 11000 202 3410 22011 HEALTH - INSTRUCTIONAL 6,906 - - - - 11000 202 3410 22012 HEALTH - INSTRUCTIONAL 13,813 19,053 19,053 - 11000 202 3410 22013 HEALTH - INSTRUCTIONAL 13,813 19,053 19,053 - 11000 202 3410 49031 HEALTH - INSTRUCTIONAL 13,813 19,053 19,053 - 11000 202 3410 49031 HEALTH - INSTRUCTIONAL 13,813 19,053 19,053 - 11000 202 3410 49096 HEALTH - INSTRUCTIONAL 8,096 1,905 1,905 - 11000 202 3410 49997 HEALTH - INSTRUCTIONAL 10,125 - - -	11000	202	3410	20011 HEALTH - INSTRUCTIONAL	13,813	15,242	15,242	-
11000 202 3410 22011 HEALTH - INSTRUCTIONAL 6,906 - - - - 11000 202 3410 22012 HEALTH - INSTRUCTIONAL 13,813 19,053 19,053 - 11000 202 3410 22013 HEALTH - INSTRUCTIONAL 131 - - - 11000 202 3410 22070 HEALTH - INSTRUCTIONAL 13,813 19,053 19,053 - 11000 202 3410 49996 HEALTH - INSTRUCTIONAL 8,096 1,905 1,905 - 11000 202 3410 49997 HEALTH - INSTRUCTIONAL 10,125 - - -	11000	202	3410	20014 HEALTH - INSTRUCTIONAL	13,813	19,053	19,053	-
11000 202 3410 22012 HEALTH - INSTRUCTIONAL 13,813 19,053 19,053 - 11000 202 3410 22013 HEALTH - INSTRUCTIONAL 13,813 19,053 19,053 - 11000 202 3410 22070 HEALTH - INSTRUCTIONAL 131 - - - - 11000 202 3410 49031 HEALTH - INSTRUCTIONAL 13,813 19,053 19,053 - 11000 202 3410 49996 HEALTH - INSTRUCTIONAL 8,096 1,905 1,905 - 11000 202 3410 49997 HEALTH - INSTRUCTIONAL 10,125 - - -	11000	202	3410	21056 HEALTH - INSTRUCTIONAL	12,295	19,053	19,053	-
11000 202 3410 22013 HEALTH - INSTRUCTIONAL 13,813 19,053 19,053 - 11000 202 3410 22070 HEALTH - INSTRUCTIONAL 131 - - - - 11000 202 3410 49031 HEALTH - INSTRUCTIONAL 13,813 19,053 19,053 - 11000 202 3410 49996 HEALTH - INSTRUCTIONAL 8,096 1,905 1,905 - 11000 202 3410 49997 HEALTH - INSTRUCTIONAL 10,125 - - -	11000	202	3410	22011 HEALTH - INSTRUCTIONAL	6,906	-	-	-
11000 202 3410 22070 HEALTH - INSTRUCTIONAL 131 - - - - 11000 202 3410 49031 HEALTH - INSTRUCTIONAL 13,813 19,053 19,053 - 11000 202 3410 49996 HEALTH - INSTRUCTIONAL 8,096 1,905 1,905 - 11000 202 3410 49997 HEALTH - INSTRUCTIONAL 10,125 - - -	11000	202	3410	22012 HEALTH - INSTRUCTIONAL	13,813	19,053	19,053	-
11000 202 3410 49031 HEALTH - INSTRUCTIONAL 13,813 19,053 19,053 - 11000 202 3410 49996 HEALTH - INSTRUCTIONAL 8,096 1,905 1,905 - 11000 202 3410 49997 HEALTH - INSTRUCTIONAL 10,125 - - -	11000	202	3410	22013 HEALTH - INSTRUCTIONAL	13,813	19,053	19,053	-
11000 202 3410 49996 HEALTH - INSTRUCTIONAL 8,096 1,905 1,905 - 11000 202 3410 49997 HEALTH - INSTRUCTIONAL 10,125		202	3410	22070 HEALTH - INSTRUCTIONAL	131	-	-	-
11000 202 3410 49997 HEALTH - INSTRUCTIONAL 10,125	11000	202	3410	49031 HEALTH - INSTRUCTIONAL	13,813	19,053	19,053	_
11000 202 3410 49997 HEALTH - INSTRUCTIONAL 10,125		202	3410	49996 HEALTH - INSTRUCTIONAL	8,096	1,905	1,905	-
11000 202 3410 49999 HEALTH - INSTRUCTIONAL 1,605 19,053 19,053 -		202	3410	49997 HEALTH - INSTRUCTIONAL	10,125	-	-	-
	11000	202	3410	49999 HEALTH - INSTRUCTIONAL	1,605	19,053	19,053	-

Accour	nt Number			2014 /2015	2015 /2016		
Fund	Organiz. A	Account F	Program Description	Est. Actuals	Budget	Unrestricted	Restricted
1100		3420	00000 HEALTH - NONINSTRUCTIONAL	30,000	26,674	26,674	-
1100	202	3420	04012 HEALTH - NONINSTRUCTIONAL	5,000	3,811	3,811	-
1100	202	3420	07011 HEALTH - NONINSTRUCTIONAL	1,543	•	•	-
11000	202	3420	12043 HEALTH - NONINSTRUCTIONAL	10,000	9,526	9,526	-
11000	202	3420	15011 HEALTH - NONINSTRUCTIONAL	2,000	1,905	1,905	-
11000	202	3420	16011 HEALTH - NONINSTRUCTIONAL	18,000	17,719	17,719	-
11000	202	3420	17012 HEALTH - NONINSTRUCTIONAL	4,000	3,811	3,811	-
11000	202	3420	20011 HEALTH - NONINSTRUCTIONAL	4,000	3,811	3,811	-
11000	202	3420	22011 HEALTH - NONINSTRUCTIONAL	10,000	9,526	9,526	-
11000	202	3420	49997 HEALTH - NONINSTRUCTIONAL	20,000	19,053	19,053	-
11000	202	3420	49999 HEALTH - NONINSTRUCTIONAL	13,813	-	-	-
11000	202	3420	60100 HEALTH - NONINSTRUCTIONAL	46,687	64,504	64,504	-
11000	202	3420	60103 HEALTH - NONINSTRUCTIONAL	20,000	19,173	19,173	-
11000	202	3420	60200 HEALTH - NONINSTRUCTIONAL	6,096	19,053	19,053	-
11000	202	3420	66003 HEALTH - NONINSTRUCTIONAL	7	-	-	-
11000	202	3510	04010 STATE UNEMPLOYMENT - INSTRUCTIONAL	57	17	17	-
11000		3510	04011 STATE UNEMPLOYMENT - INSTRUCTIONAL	34	44	44	-
11000		3510	04012 STATE UNEMPLOYMENT - INSTRUCTIONAL	39	54	54	-
11000		3510	04013 STATE UNEMPLOYMENT - INSTRUCTIONAL	47	40	40	-
11000		3510	04014 STATE UNEMPLOYMENT - INSTRUCTIONAL	-	60	60	-
11000		3510	04990 STATE UNEMPLOYMENT - INSTRUCTIONAL	-	8	8	•
11000		3510	05010 STATE UNEMPLOYMENT - INSTRUCTIONAL	-	2	2	-
1100		3510	05050 STATE UNEMPLOYMENT - INSTRUCTIONAL	2	2	2	-
1100		3510	05061 STATE UNEMPLOYMENT - INSTRUCTIONAL	39	64	64	-
11000		3510	05062 STATE UNEMPLOYMENT - INSTRUCTIONAL	34	49	49	•
11000		3510	05063 STATE UNEMPLOYMENT - INSTRUCTIONAL	1	-	- ,	-
11000		3510	05140 STATE UNEMPLOYMENT - INSTRUCTIONAL	4	4	4	•
11000		3510	06020 STATE UNEMPLOYMENT - INSTRUCTIONAL	-	3	3	-
11000		3510	06144 STATE UNEMPLOYMENT - INSTRUCTIONAL	3	7	7	-
11000		3510	06146 STATE UNEMPLOYMENT - INSTRUCTIONAL	6	10	10	-
11000		3510	07010 STATE UNEMPLOYMENT - INSTRUCTIONAL	4	9	9	-
11000		3510	07011 STATE UNEMPLOYMENT - INSTRUCTIONAL	33	41	41	•
11000		3510	07012 STATE UNEMPLOYMENT - INSTRUCTIONAL	2	-	-	-
11000		3510	07021 STATE UNEMPLOYMENT - INSTRUCTIONAL	- 4	3	3	-
11000 11000		3510 3510	07990 STATE UNEMPLOYMENT - INSTRUCTIONAL	1 2	-	-	•
11000		3510	08090 STATE UNEMPLOYMENT - INSTRUCTIONAL		- 17	- 17	•
11000		3510	08350 STATE UNEMPLOYMENT - INSTRUCTIONAL	11 28	17 25	17 25	-
11000		3510	08351 STATE UNEMPLOYMENT - INSTRUCTIONAL 08352 STATE UNEMPLOYMENT - INSTRUCTIONAL	42	60	60	•
11000		3510		23	44	44	•
11000		3510	08353 STATE UNEMPLOYMENT - INSTRUCTIONAL 08354 STATE UNEMPLOYMENT - INSTRUCTIONAL	33	52	52	-
11000		3510	08355 STATE UNEMPLOYMENT - INSTRUCTIONAL	14	14	14	•
11000		3510	08360 STATE UNEMPLOYMENT - INSTRUCTIONAL		2	2	•
11000		3510	08370 STATE UNEMPLOYMENT - INSTRUCTIONAL	- 18	24	24	-
11000		3510	09010 STATE UNEMPLOYMENT - INSTRUCTIONAL	2	12	12	<u>-</u>
11000		3510	09461 STATE UNEMPLOYMENT - INSTRUCTIONAL	4	6	6	_
11000		3510	09543 STATE UNEMPLOYMENT - INSTRUCTIONAL	4	5	5	-
11000		3510	09560 STATE UNEMPLOYMENT - INSTRUCTIONAL	1	8	8	_
			TOTAL CHARLES THE TOTAL TOTAL CONTINUE		•	•	

Account if	Number Organiz. A	ccount	Program Description	2014 /2015 Est. Actuals	2015 /2016 Budget	Unrestricted	Restricted
11000	202	3510	09565 STATE UNEMPLOYMENT - INSTRUCTIONAL	-	3	3	-
11000	202	3510	09567 STATE UNEMPLOYMENT - INSTRUCTIONAL	10	11	11	-
11000	202	3510	09580 STATE UNEMPLOYMENT - INSTRUCTIONAL	5	5	5	-
11000	202	3510	10010 STATE UNEMPLOYMENT - INSTRUCTIONAL	8	-	-	-
11000	202	3510	10020 STATE UNEMPLOYMENT - INSTRUCTIONAL	16	33	33	-
11000	202	3510	10040 STATE UNEMPLOYMENT - INSTRUCTIONAL	8	12	12	-
11000	202	3510	10070 STATE UNEMPLOYMENT - INSTRUCTIONAL	10	13	13	-
11000	202	3510	11050 STATE UNEMPLOYMENT - INSTRUCTIONAL	9	13	13	-
11000	202	3510	11051 STATE UNEMPLOYMENT - INSTRUCTIONAL	42	70	70	-
11000	202	3510	12042 STATE UNEMPLOYMENT - INSTRUCTIONAL	23	39	39	_
11000	202	3510	12043 STATE UNEMPLOYMENT - INSTRUCTIONAL	46	39	39	-
11000	202	3510	12044 STATE UNEMPLOYMENT - INSTRUCTIONAL	38	6	6	_
11000	202	3510	12045 STATE UNEMPLOYMENT - INSTRUCTIONAL	33	44	44	_
11000	202	3510	12046 STATE UNEMPLOYMENT - INSTRUCTIONAL	34	46	46	_
11000	202	3510	12500 STATE UNEMPLOYMENT - INSTRUCTIONAL	9	11	11	_
11000	202	3510	13051 STATE UNEMPLOYMENT - INSTRUCTIONAL	7	8	8	-
11000	202	3510	13052 STATE UNEMPLOYMENT - INSTRUCTIONAL	44	69	69	-
11000	202	3510	13053 STATE UNEMPLOYMENT - INSTRUCTIONAL	33	51	51	-
				33			-
11000	202	3510	13059 STATE UNEMPLOYMENT - INSTRUCTIONAL	-	1	1	•
11000	202	3510	15010 STATE UNEMPLOYMENT - INSTRUCTIONAL	68	60	60	-
11000	202	3510	15011 STATE UNEMPLOYMENT - INSTRUCTIONAL	39	52	52	-
11000	202	3510	15012 STATE UNEMPLOYMENT - INSTRUCTIONAL	31	56	56	-
11000	202	3510	15013 STATE UNEMPLOYMENT - INSTRUCTIONAL	43	49	49	-
11000	202	3510	15014 STATE UNEMPLOYMENT - INSTRUCTIONAL	32	48	48	-
11000	202	3510	15015 STATE UNEMPLOYMENT - INSTRUCTIONAL	29	35	35	-
11000	202	3510	15016 STATE UNEMPLOYMENT - INSTRUCTIONAL	41	68	68	-
11000	202	3510	15017 STATE UNEMPLOYMENT - INSTRUCTIONAL	25	37	37	-
11000	202	3510	15060 STATE UNEMPLOYMENT - INSTRUCTIONAL	10	13	13	-
11000	202	3510	15091 STATE UNEMPLOYMENT - INSTRUCTIONAL	45	57	57	-
11000	202	3510	15990 STATE UNEMPLOYMENT - INSTRUCTIONAL	-	5	5	-
11000	202	3510	16010 STATE UNEMPLOYMENT - INSTRUCTIONAL	7	9	9	-
11000	202	3510	16011 STATE UNEMPLOYMENT - INSTRUCTIONAL	30	7	7	-
11000	202	3510	17010 STATE UNEMPLOYMENT - INSTRUCTIONAL	50	70	70	-
11000	202	3510	17011 STATE UNEMPLOYMENT - INSTRUCTIONAL	36	66	66	-
11000	202	3510	17012 STATE UNEMPLOYMENT - INSTRUCTIONAL	43	85	85	-
11000	202	3510	17013 STATE UNEMPLOYMENT - INSTRUCTIONAL	39	68	68	-
11000	202	3510	17014 STATE UNEMPLOYMENT - INSTRUCTIONAL	41	56	56	_
11000	202	3510	17016 STATE UNEMPLOYMENT - INSTRUCTIONAL	48	70	70	-
11000	202	3510	17017 STATE UNEMPLOYMENT - INSTRUCTIONAL	43	54	54	-
11000	202	3510	19011 STATE UNEMPLOYMENT - INSTRUCTIONAL	31	49	49	_
11000	202	3510	19050 STATE UNEMPLOYMENT - INSTRUCTIONAL	-	3	3	_
11000	202	3510	19051 STATE UNEMPLOYMENT - INSTRUCTIONAL	38	61	61	-
11000	202	3510	19111 STATE UNEMPLOYMENT - INSTRUCTIONAL	36	58	58	_
11000	202	3510	19140 STATE UNEMPLOYMENT - INSTRUCTIONAL	4	- -		-
11000	202	3510	20010 STATE UNEMPLOYMENT - INSTRUCTIONAL	26	38	38	-
							-
11000	202	3510	20011 STATE UNEMPLOYMENT - INSTRUCTIONAL	41	41	41	-
11000	202	3510	20014 STATE UNEMPLOYMENT - INSTRUCTIONAL	31	43	43	•
11000	202	3510	21041 STATE UNEMPLOYMENT - INSTRUCTIONAL	3	3	3	-

Fund O	lumber raaniz. A	CCOLINE F	Program Description	2014 /2015 Est. Actuals	2015 /2016 Budget	Unrestricted	Restricted
11000	202	3510		Lat. Actuals	2	2	- Nestricted
11000	202	3510	21050 STATE UNEMPLOYMENT - INSTRUCTIONAL	7	15	15	_
11000	202	3510	21051 STATE UNEMPLOYMENT - INSTRUCTIONAL	8	5	5	_
11000	202	3510	21056 STATE UNEMPLOYMENT - INSTRUCTIONAL	28	37	37	_
11000	202	3510	22010 STATE UNEMPLOYMENT - INSTRUCTIONAL	8	-	-	_
11000	202	3510	22011 STATE UNEMPLOYMENT - INSTRUCTIONAL	21	11	11	_
11000	202	3510	22012 STATE UNEMPLOYMENT - INSTRUCTIONAL	36	47	47	_
11000	202	3510	22013 STATE UNEMPLOYMENT - INSTRUCTIONAL	50	40	40	_
11000	202	3510	22020 STATE UNEMPLOYMENT - INSTRUCTIONAL	-	3	3	_
11000	202	3510	22040 STATE UNEMPLOYMENT - INSTRUCTIONAL	6	8	8	_
11000	202	3510	22050 STATE UNEMPLOYMENT - INSTRUCTIONAL	23	27	27	_
11000	202	3510	22060 STATE UNEMPLOYMENT - INSTRUCTIONAL	14	20	20	_
11000	202	3510	22070 STATE UNEMPLOYMENT - INSTRUCTIONAL	17	24	24	_
11000	202	3510	22080 STATE UNEMPLOYMENT - INSTRUCTIONAL	29	42	42	_
11000	202	3510	49031 STATE UNEMPLOYMENT - INSTRUCTIONAL	44	38	38	_
11000	202	3510	49301 STATE UNEMPLOYMENT - INSTRUCTIONAL	6	12	12	_
11000	202	3510	49303 STATE UNEMPLOYMENT - INSTRUCTIONAL	2	9	9	_
11000	202	3510	49308 STATE UNEMPLOYMENT - INSTRUCTIONAL	13	26	26	-
11000	202	3510	49310 STATE UNEMPLOYMENT - INSTRUCTIONAL		2	2	_
11000	202	3510	49996 STATE UNEMPLOYMENT - INSTRUCTIONAL	20	4	4	_
11000	202	3510	49997 STATE UNEMPLOYMENT - INSTRUCTIONAL	27	51	51	_
11000	202	3510	49999 STATE UNEMPLOYMENT - INSTRUCTIONAL	42	88	88	_
11000	202	3510	60100 STATE UNEMPLOYMENT - INSTRUCTIONAL	2	-	-	_
11000	202	3520	00000 STATE UNEMPLOYMENT - NONINSTRUCTIONAL		31	31	_
11000	202	3520	04012 STATE UNEMPLOYMENT - NONINSTRUCTIONAL	_	10	10	_
11000	202	3520	07011 STATE UNEMPLOYMENT - NONINSTRUCTIONAL	4	-		_
11000	202	3520	08351 STATE UNEMPLOYMENT - NONINSTRUCTIONAL	_ '	13	13	_
11000	202	3520	10020 STATE UNEMPLOYMENT - NONINSTRUCTIONAL		1	1	_
11000	202	3520	12043 STATE UNEMPLOYMENT - NONINSTRUCTIONAL	_	31	31	_
11000	202	3520	15011 STATE UNEMPLOYMENT - NONINSTRUCTIONAL	_	5	5	
11000	202	3520	15013 STATE UNEMPLOYMENT - NONINSTRUCTIONAL	-	5	5	_
11000	202	3520	16011 STATE UNEMPLOYMENT - NONINSTRUCTIONAL	_	40	40	
11000	202	3520	17012 STATE UNEMPLOYMENT - NONINSTRUCTIONAL	_	11	11	_
11000	202	3520	20011 STATE UNEMPLOYMENT - NONINSTRUCTIONAL	-	10	10	_
11000	202	3520	22011 STATE UNEMPLOYMENT - NONINSTRUCTIONAL	_	26	26	_
11000	202	3520	49031 STATE UNEMPLOYMENT - INSTRUCTIONAL	_	1	1	_
11000	202	3520	49999 STATE UNEMPLOYMENT - NONINSTRUCTIONAL	17	49	49	_
11000	202	3520	60100 STATE UNEMPLOYMENT - NONINSTRUCTIONAL	60	88	88	_
11000	202	3520	60102 STATE UNEMPLOYMENT - NONINSTRUCTIONAL	-	36	36	_
11000	202	3520	60200 STATE UNEMPLOYMENT - NONINSTRUCTIONAL	10	27	27	_
11000	202	3610	04010 WORKERS COMP - INSTRUCTIONAL	1,110	368	368	_
11000	202	3610	04011 WORKERS COMP - INSTRUCTIONAL	653	954	954	<u>-</u>
11000	202	3610	04012 WORKERS COMP - INSTRUCTIONAL	758	1,184	1,184	
11000	202	3610	04013 WORKERS COMP - INSTRUCTIONAL	905	868	868	-
11000	202	3610	04014 WORKERS COMP - INSTRUCTIONAL	505	1,301	1,301	-
11000	202	3610	04990 WORKERS COMP - INSTRUCTIONAL	-	•	•	-
11000		3610	05010 WORKERS COMP - INSTRUCTIONAL	-	184 37	184 37	-
11000	202						

ccount N Fund O		.ccount F	Program Description	2014 /2015 Est. Actuals	2015 /2016 Budget	Unrestricted	Restricted
11000	202	3610	05061 WORKERS COMP - INSTRUCTIONAL	753	1,408	1,408	- I TOSHINGU
11000	202	3610	05062 WORKERS COMP - INSTRUCTIONAL	664	1,065	1,065	_
11000	202	3610	05063 WORKERS COMP - INSTRUCTIONAL	16	1,000	1,000	_
11000	202	3610	05140 WORKERS COMP - INSTRUCTIONAL	69	92	92	_
11000	202	3610	06020 WORKERS COMP - INSTRUCTIONAL	-	70	70	_
11000	202	3610	06144 WORKERS COMP - INSTRUCTIONAL	64	147	147	_
11000	202	3610	06146 WORKERS COMP - INSTRUCTIONAL	121	221	221	_
11000	202	3610	07010 WORKERS COMP - INSTRUCTIONAL	75	202	202	_
11000	202	3610	07011 WORKERS COMP - INSTRUCTIONAL	636	905	905	_
11000	202	3610	07012 WORKERS COMP - INSTRUCTIONAL	40	-	-	_
11000	202	3610	07021 WORKERS COMP - INSTRUCTIONAL		61	61	_
11000	202	3610	07990 WORKERS COMP - INSTRUCTIONAL	26	-	-	_
11000	202	3610	08090 WORKERS COMP - INSTRUCTIONAL	32	_	_	_
11000	202	3610	08350 WORKERS COMP - INSTRUCTIONAL	217	380	380	_
11000	202	3610	08351 WORKERS COMP - INSTRUCTIONAL	536	556	556	_
11000	202	3610	08352 WORKERS COMP - INSTRUCTIONAL	811	1,313	1,313	_
11000	202	3610	08353 WORKERS COMP - INSTRUCTIONAL	447	957	957	_
11000	202	3610	08354 WORKERS COMP - INSTRUCTIONAL	646	1,132	1,132	_
11000	202	3610	08355 WORKERS COMP - INSTRUCTIONAL	272	306	306	_
11000	202	3610	08360 WORKERS COMP - INSTRUCTIONAL	-	37	37	-
11000	202	3610	08370 WORKERS COMP - INSTRUCTIONAL	346	527	527	-
11000	202	3610	09010 WORKERS COMP - INSTRUCTIONAL	30	270	270	-
11000	202	3610	09340 WORKERS COMP - INSTRUCTIONAL	-	54	54	_
11000	202	3610	09461 WORKERS COMP - INSTRUCTIONAL	86	130	130	
11000	202	3610	09543 WORKERS COMP - INSTRUCTIONAL	86	104	104	-
11000	202	3610	09560 WORKERS COMP - INSTRUCTIONAL	11	184	184	-
11000	202	3610	09565 WORKERS COMP - INSTRUCTIONAL	9	74	74	_
11000	202	3610	09567 WORKERS COMP - INSTRUCTIONAL	188	250	250	-
11000	202	3610	09580 WORKERS COMP - INSTRUCTIONAL	90	110	110	-
11000	202	3610	10010 WORKERS COMP - INSTRUCTIONAL	149	•	-	-
11000	202	3610	10020 WORKERS COMP - INSTRUCTIONAL	310	715	715	-
11000	202	3610	10040 WORKERS COMP - INSTRUCTIONAL	154	257	257	_
11000	202	3610	10070 WORKERS COMP - INSTRUCTIONAL	199	294	294	_
11000	202	3610	11050 WORKERS COMP - INSTRUCTIONAL	183	282	282	-
11000	202	3610	11051 WORKERS COMP - INSTRUCTIONAL	812	1,540	1,540	-
11000	202	3610	12042 WORKERS COMP - INSTRUCTIONAL	439	861	861	-
11000	202	3610	12043 WORKERS COMP - INSTRUCTIONAL	889	860	860	-
11000	202	3610	12044 WORKERS COMP - INSTRUCTIONAL	731	1,082	1,082	-
11000	202	3610	12045 WORKERS COMP - INSTRUCTIONAL	649	970	970	_
11000	202	3610	12046 WORKERS COMP - INSTRUCTIONAL	669	998	998	_
11000	202	3610	12500 WORKERS COMP - INSTRUCTIONAL	169	251	251	_
11000	202	3610	13051 WORKERS COMP - INSTRUCTIONAL	141	184	184	_
11000	202	3610	13052 WORKERS COMP - INSTRUCTIONAL	846	1,502	1,502	_
11000	202	3610	13053 WORKERS COMP - INSTRUCTIONAL	634	1,110	1,110	-
11000	202	3610	13059 WORKERS COMP - INSTRUCTIONAL	10	23	23	_
11000	202	3610	15010 WORKERS COMP - INSTRUCTIONAL	1,328	1,323	1,323	_
11000	202	3610	15011 WORKERS COMP - INSTRUCTIONAL	750	1,135	1,135	-
11000	202	3610	15012 WORKERS COMP - INSTRUCTIONAL	603	1,223	1,223	

	lumber Irganiz. A	ccount F	Program Description	2014 /2015 Est. Actuals	2015 /2016 Budget	Unrestricted	Restricted
11000	202	3610	15013 WORKERS COMP - INSTRUCTIONAL	829	1,082	1,082	- 11001110104
11000	202	3610	15014 WORKERS COMP - INSTRUCTIONAL	624	1,050	1,050	_
11000	202	3610	15015 WORKERS COMP - INSTRUCTIONAL	562	758	758	_
11000	202	3610	15016 WORKERS COMP - INSTRUCTIONAL	792	1,491	1,491	_
11000	202	3610	15017 WORKERS COMP - INSTRUCTIONAL	482	801	801	_
11000	202	3610	15060 WORKERS COMP - INSTRUCTIONAL	200	274	274	_
11000	202	3610	15091 WORKERS COMP - INSTRUCTIONAL	870	1,253	1,253	_
11000	202	3610	15990 WORKERS COMP - INSTRUCTIONAL	-	110	110	-
11000	202	3610	16010 WORKERS COMP - INSTRUCTIONAL	134	196	196	_
11000	202	3610	16011 WORKERS COMP - INSTRUCTIONAL	589	163	163	-
11000	202	3610	17010 WORKERS COMP - INSTRUCTIONAL	969	1,532	1,532	_
11000	202	3610	17011 WORKERS COMP - INSTRUCTIONAL	697	1,449	1,449	-
11000	202	3610	17012 WORKERS COMP - INSTRUCTIONAL	842	1,867		-
11000	202	3610	17013 WORKERS COMP - INSTRUCTIONAL		•	1,867	-
11000	202	3610		757 702	1,483	1,483	•
11000	202	3610	17014 WORKERS COMP - INSTRUCTIONAL	792	1,232	1,232	-
11000	202		17016 WORKERS COMP - INSTRUCTIONAL	929	1,540	1,540	-
		3610	17017 WORKERS COMP - INSTRUCTIONAL	835	1,187	1,187	-
11000	202	3610	19011 WORKERS COMP - INSTRUCTIONAL	595	1,082	1,082	-
11000	202	3610	19050 WORKERS COMP - INSTRUCTIONAL	-	74	74	-
11000	202	3610	19051 WORKERS COMP - INSTRUCTIONAL	731	1,331	1,331	-
11000	202	3610	19111 WORKERS COMP - INSTRUCTIONAL	704	1,258	1,258	-
11000	202	3610	19140 WORKERS COMP - INSTRUCTIONAL	71	-	-	-
11000	202	3610	20010 WORKERS COMP - INSTRUCTIONAL	513	821	821	-
11000	202	3610	20011 WORKERS COMP - INSTRUCTIONAL	787	903	903	-
11000	202	3610	20014 WORKERS COMP - INSTRUCTIONAL	607	933	933	-
11000	202	3610	21041 WORKERS COMP - INSTRUCTIONAL	64	74	74	-
11000	202	3610	21045 WORKERS COMP - INSTRUCTIONAL	-	37	37	-
11000	202	3610	21050 WORKERS COMP - INSTRUCTIONAL	129	331	331	-
11000	202	3610	21051 WORKERS COMP - INSTRUCTIONAL	148	110	110	-
11000	202	3610	21056 WORKERS COMP - INSTRUCTIONAL	544	808	808	-
11000	202	3610	22010 WORKERS COMP - INSTRUCTIONAL	160	-	-	-
11000	202	3610	22011 WORKERS COMP - INSTRUCTIONAL	406	245	245	•
11000	202	3610	22012 WORKERS COMP - INSTRUCTIONAL	691	1,021	1,021	-
11000	202	3610	22013 WORKERS COMP - INSTRUCTIONAL	977	869	869	-
1000	202	3610	22020 WORKERS COMP - INSTRUCTIONAL	-	74	74	-
1000	202	3610	22040 WORKERS COMP - INSTRUCTIONAL	124	184	184	-
1000	202	3610	22050 WORKERS COMP - INSTRUCTIONAL	443	588	588	-
11000	202	3610	22060 WORKERS COMP - INSTRUCTIONAL	276	441	441	-
11000	202	3610	22070 WORKERS COMP - INSTRUCTIONAL	327	515	515	-
11000	202	3610	22080 WORKERS COMP - INSTRUCTIONAL	556	910	910	-
11000	202	3610	49031 WORKERS COMP - INSTRUCTIONAL	850	833	833	_
11000	202	3610	49301 WORKERS COMP - INSTRUCTIONAL	122	261	261	-
11000	202	3610	49303 WORKERS COMP - INSTRUCTIONAL	47	196	196	-
1000	202	3610	49308 WORKERS COMP - INSTRUCTIONAL	253	564	564	_
11000	202	3610	49310 WORKERS COMP - INSTRUCTIONAL	-	37	37	-
11000	202	3610	49996 WORKERS COMP - INSTRUCTIONAL	386	94	94	_
11000	202	3610	49997 WORKERS COMP - INSTRUCTIONAL	517	1,108	1,108	-
HUUUU				317	1.100		-

Account				2014 /2015	2015 /2016		
Fund (Organiz. A	ccountl	Program Description	Est. Actuals	Budget	Unrestricted	Restricted
11000	202	3610	60100 WORKERS COMP - INSTRUCTIONAL	38	•	-	-
11000	202	3610	60103 WORKERS COMP - INSTRUCTIONAL	3	-	-	-
11000	202	3610	63200 WORKERS COMP - INSTRUCTIONAL	5	-	-	-
11000	202	3620	00000 WORKERS COMP - NONINSTRUCTIONAL	•	690	690	-
11000	202	3620	04012 WORKERS COMP - NONINSTRUCTIONAL	-	222	222	-
11000	202	3620	07011 WORKERS COMP - NONINSTRUCTIONAL	80	-	-	-
11000	202	3620	08351 WORKERS COMP - NONINSTRUCTIONAL	-	295	295	-
11000	202	3620	10020 WORKERS COMP - NONINSTRUCTIONAL	-	15	15	-
11000	202	3620	12043 WORKERS COMP - NONINSTRUCTIONAL	-	682	682	-
11000	202	3620	15011 WORKERS COMP - NONINSTRUCTIONAL	-	109	109	-
11000	202	3620	15013 WORKERS COMP - NONINSTRUCTIONAL	-	107	107	-
11000	202	3620	16011 WORKERS COMP - NONINSTRUCTIONAL	-	869	869	-
11000	202	3620	17012 WORKERS COMP - NONINSTRUCTIONAL	-	232	232	-
11000	202	3620	20011 WORKERS COMP - NONINSTRUCTIONAL	-	220	220	-
11000	202	3620	22011 WORKERS COMP - NONINSTRUCTIONAL	-	571	571	-
11000	202	3620	49031 WORKERS COMP - NONINSTRUCTIONAL	•	1	1	-
11000	202	3620	49999 WORKERS COMP - NONINSTRUCTIONAL	337	276	276	-
11000	202	3620	60100 WORKERS COMP - NONINSTRUCTIONAL	1,245	2,031	2,031	-
11000	202	3620	60103 WORKERS COMP - NONINSTRUCTIONAL	25	836	836	-
11000	202	3620	60200 WORKERS COMP - NONINSTRUCTIONAL	202	581	581	-
11000	202	4110	60100 TEXTBOOKS	568	350	350	-
11000	202	4310	60100 SUPPLIES, NONINSTRUCTIONAL	11,419	10,000	10,000	-
11000	202	4310	60103 SUPPLIES, NONINSTRUCTIONAL	760	1,000	1,000	-
11000	202	4310	60200 SUPPLIES, NONINSTRUCTIONAL	4,190	350	350	-
11000	202	4311	60100 SUPPLIES, INSTRUCTIONAL	2,913	2,500	2,500	-
11000	202	4311	60200 SUPPLIES, INSTRUCTIONAL	5,377	500	500	•
11000	202	4312	60100 SUPPLIES FOR EQUIP. REPAIR	3,500	500	500	-
11000	202	4312	60103 SUPPLIES FOR EQUIP. REPAIR	999	-	-	-
11000	202	4312	60200 SUPPLIES FOR EQUIP. REPAIR	73	150	150	-
11000	202	4314	60200 VIDEO TAPES	500	-	-	-
11000	202	4315	60100 COMPUTER SOFTWARE	2,100	2,000	2,000	-
11000	202	4315	60200 COMPUTER SOFTWARE	750	350	350	-
11000	202	4316	60100 GAS, OIL	124	-	-	-
11000	202	4316	60103 GAS, OIL	26	-	-	-
11000	202	4316	60200 GAS, OIL	631	900	900	-
11000	202	4316	60300 GAS, OIL	•	100	100	-
11000	202	4317	60100 REMODELING SUPPLIES	3,768	3,000	3,000	-
11000	202	4318	60100 PRINTING SUPPLIES	3,722	5,000	5,000	•
11000	202	4318	60103 PRINTING SUPPLIES	1,729	1,000	1,000	-
11000	202	4318	60200 PRINTING SUPPLIES	184	1,200	1,200	-
11000	202	4320	60100 OTHER SUPPLIES	310	-	-	-
11000	202	4320	60103 OTHER SUPPLIES	105	-	-	-
11000	202	4410	60100 FOOD SUPPLIES	1,686	2,000	2,000	-
11000	202	4410	60103 FOOD SUPPLIES	607	1,000	1,000	-
11000	202	4410	60300 FOOD SUPPLIES	1,658	-	-	-
11000	202	5210	60100 DUES AND MEMBERSHIPS	16,264	10,000	10,000	-
11000	202	5210	60103 DUES AND MEMBERSHIPS	1,430	2,000	2,000	-
11000	202	5210	60200 DUES AND MEMBERSHIPS	-	750	750	-

Account I	Account Number			2014 /2015	2015 /2016			
Fund C	Organiz. A	Accountl	Program Description	Est. Actuals	Budget	Unrestricted	Restricted	
11000	202	5505	49999 IN HOUSE TRAINING / CONFERENCE	75	-	-	•	
11000	202	5505	60200 IN HOUSE TRAINING / CONFERENCE	-	2,000	2,000	-	
11000	202	5510	60100 CONSULTANT	35,000	5,000	5,000	_	
11000	202	5510	60103 CONSULTANT	540	-	•	-	
11000	202	5510	60300 CONSULTANT	133	-	-	-	
11000	202	5610	09560 RENTS & LEASES	2,900	8,000	8,000	•	
11000	202	5610	60100 RENTS & LEASES	7,025	-	· -	-	
11000	202	5632	60100 OUTSIDE WORK FOR EQUIPMENT	26	1,000	1,000	-	
11000	202	5632	60200 OUTSIDE WORK FOR EQUIPMENT	1,961	200	200	-	
11000	202	5641	60100 CONTRACTS	7,496	5,000	5,000	-	
11000	202	5642	60100 COMPUTER LICENSE FEES	13,761	15,000	15,000	-	
11000	202	5642	60200 COMPUTER LICENSE FEES	40,408	48,000	48,000	-	
11000	202	5643	60100 COMPUTER SOFTWARE	4,900	2,000	2,000	-	
11000	202	5643	60200 COMPUTER SOFTWARE	975	, <u>-</u>	-	_	
11000	202	5710	60100 EMPLOYEES TRAVEL / CONFERENCE	8,644	5,000	5,000		
11000	202	5710	60103 EMPLOYEES TRAVEL / CONFERENCE	41	2,500	2,500	-	
11000	202	5710	60200 EMPLOYEES TRAVEL / CONFERENCE	500	4,000	4,000	-	
11000	202	5710	60300 EMPLOYEES TRAVEL / CONFERENCE	4,597	•	•	_	
11000	202	5850	60200 UTILITIES: WASTE DISPOSAL	5	20	20	-	
11000	202	5940	60100 POSTAGE, FREIGHT (SHIPPING IN)	513	500	500	-	
11000	202	5940	60200 POSTAGE, FREIGHT (SHIPPING IN)	•	100	100	•	
11000	202	5980	60100 PHYSICAL EXAMS	360	1,000	1,000	_	
11000	202	5980	67300 PHYSICAL EXAMS	200	.,	-	_	
11000	202	5987	60100 TUITION REIMBURSEMENT	150	-	-	-	
11000	202	5990	60100 OTHER SERVICES	958	1,500	1,500	_	
11000	202	6411	21056 FURNITURE - UNDER \$5,000	107	-	-	-	
11000	202	6412	60100 EQUIPMENT - UNDER \$5,000	946	-	_	_	
11000	202	6412	60103 EQUIPMENT - UNDER \$5,000	750	1,000	1,000		
11000	202	6412	60200 EQUIPMENT - UNDER \$5,000	2,750	2,000	2,000	-	
11000	202	6415	60100 COMPUTER EQUIPMENT	175,750	16,000	16,000	_	
11000	202	7130	70990 OTHER PAYMENTS	-	484,000	484,000	_	
11972	202	1110	49303 SALARIES, REGULAR TEACHING	_	4,071	4,071	_	
11972	202	1310	00000 CONTINUING EDUCATION (EVENING OR DAY)	-	25,000	25,000	•	
11972	202	1490	49999 NONINSTRUCTIONAL SALARIES, OTHER	-	1,808	1,808	-	
11972	202	2365	60100 SUMMER STUDENT SALARIES	-	2,880	2,880	_	
11972	202	4410	60300 FOOD SUPPLIES	_	1,600	1,600	_	
11972	202	5710	60300 EMPLOYEES TRAVEL / CONFERENCE	-	6,500	6,500	_	
					0,000	5,556		
			Total for Vice President of Instruction:	8,534,349	9,415,125	9,415,125		

*** STUDENT SUCCESS - STUDENT EQUITY ***

Account	Number				2014 /2015	2015 /2016		
Fund	Organiz. A	ccount	rogram	Description	Est. Actuals	Budget	Unrestricted	Restricted
12563	202	1210	00000	ADMINISTRATORS & SUPERVISORS	-	42,756	-	42,756
12563	202	2180	00000	NONINSTRUCTION FULL BENEFIT EMPLOYEES	3,333	8,523	-	8,523
12563	202	2361	00000	STUDENT WORKER SALARIES	•	30,000	-	30.000

Account	Number			2014 /2015	2015 /2016		
Fund (Organiz. A	ccountf	Program Description	Est. Actuals	Budget	Unrestricted	Restricted
12563	202	3110	00000 STRS BENEFITS - INSTRUCTIONAL	-	3,527	•	3,527
12563	202	3220	00000 PERS BENEFITS - NONINSTRUCTIONAL	392	1,010	-	1,010
12563	202	3310	00000 OASDI INSTRUCTIONAL	-	620	•	620
12563	202	3320	00000 OASDI NONINSTRUCTIONAL	255	652	-	652
12563	202	3410	00000 HEALTH - INSTRUCTIONAL	-	9,580	-	9,580
12563	202	3420	00000 HEALTH - NONINSTRUCTIONAL	1,235	19,053	-	19,053
12563	202	3510	00000 STATE UNEMPLOYMENT - INSTRUCTIONAL	-	21	-	21
12563	202	3520	00000 STATE UNEMPLOYMENT - NONINSTRUCTIONAL	2	4	-	4
12563	202	3610	00000 WORKERS COMP - INSTRUCTIONAL	-	467	•	467
12563	202	3620	00000 WORKERS COMP - NONINSTRUCTIONAL	36	421	-	421
12563	202	4310	00000 SUPPLIES, NONINSTRUCTIONAL	-	12,000	•	12,000
12563	202	5510	00000 CONSULTANT	2,634	30,000	•	30,000
12563	202	5643	00000 COMPUTER SOFTWARE	-	10,000	-	10,000
12563	202	5710	00000 EMPLOYEES TRAVEL / CONFERENCE	524	22,194	•	22,194
			Total for Student Success-Student Equity:	8,411	190,828		190,828

*** LIBRARY & LEARNING RESOURCE CENTER ***

Account	Number		LIDIVANT & LEANNING NEG	2014 /2015	2015 /2016		
	Organiz. A	.ccount F	Program Description	Est. Actuals	Budget	Unrestricted	Restricted
11000	203	2180	61200 NONINSTRUCTION FULL BENEFIT EMPLOYEES	102,430	139,108	139,108	-
11000	203	2190	61200 SALARY CLASS NONINSTR LIMBEN	3,372	· -	•	-
11000	203	2361	61200 STUDENT WORKER SALARIES	6,516	13,600	13,600	-
11000	203	2365	61200 SUMMER STUDENT SALARIES	717	4,000	4,000	•
11000	203	2370	61200 SHORT-TERM SUBSTITUTES	8,731	7,500	7,500	-
11000	203	2380	61200 OVERTIME	-	2,000	2,000	-
11000	203	3220	61200 PERS BENEFITS - NONINSTRUCTIONAL	12,797	17,606	17,606	-
11000	203	3320	61200 OASDI NONINSTRUCTIONAL	8,763	11,368	11,368	-
11000	203	3420	61200 HEALTH - NONINSTRUCTIONAL	39,332	57,158	57,158	•
11000	203	3520	61200 STATE UNEMPLOYMENT - NONINSTRUCTIONAL	56	74	74	-
11000	203	3620	61200 WORKERS COMP - NONINSTRUCTIONAL	1,184	1,817	1,817	-
11000	203	4211	61200 PERIODICALS	743	-	-	-
11000	203	4310	61200 SUPPLIES, NONINSTRUCTIONAL	6,396	836	836	-
11000	203	4318	61200 PRINTING SUPPLIES	2,373	1,500	1,500	-
11000	203	5210	61200 DUES AND MEMBERSHIPS	615	700	700	•
11000	203	5632	61200 OUTSIDE WORK FOR EQUIPMENT	180	-	-	-
11000	203	5641	61200 CONTRACTS	1,899	2,000	2,000	-
11000	203	5642	61200 COMPUTER LICENSE FEES	29,984	-	-	-
11000	203	5643	61200 COMPUTER SOFTWARE	23,061	-	-	-
11000	203	6310	61200 LIBRARY BOOKS	16,312	-	-	-
11000	203	6411	61200 FURNITURE - UNDER \$5,000	8,392	3,200	3,200	-
11000	203	6412	61200 EQUIPMENT - UNDER \$5,000	4,891	-	-	-
12477	203	4310	61200 SUPPLIES, NONINSTRUCTIONAL	-	664	-	664
12477	203	5642	61200 COMPUTER LICENSE FEES	•	44,520	•	44,520
12477	203	5643	61200 COMPUTER SOFTWARE	-	13,500	-	13,500

Account I	Account Number Fund Organiz. Account Program Description			2014 /2015	2015 /2016		
Fund C				Est. Actuals	Budget	Unrestricted	Restricted
12477	203	6310	61200 LIBRARY BOOKS	-	17,000	-	17,000
12477	203	6412	61200 EQUIPMENT - UNDER \$5,000	-	11,216	-	11,216
			Total for Library & Learning Resource Center:	278,744	349,367	262,467	86,900

*** WESTEC ***

Account I	Number				2014 /2015	2015 /2016		
Fund (Organiz. A	ccount	Program Description		Est. Actuals	Budget	Unrestricted	Restricted
11450	204	5641	09543 CONTRACTS		1,236,638	1,236,638	1,236,638	-
11450	204	5990	70990 OTHER OPERATING EXPEN	ISES	88,463	-		-
				Total for WESTEC:	1,325,101	1,236,638	1,236,638	

*** DENTAL HYGIENE ***

Account	Number		DENTAL HIGH	2014 /2015	2015 /2016		
Fund (Organiz. A	ccount	rogram Description	Est. Actuals	Budget	Unrestricted	Restricted
11000	205	2180	12042 NONINSTRUCTION FULL BENEFIT EMPLOYEES	56,795	76,541	76,541	-
11000	205	3220	12042 PERS BENEFITS - NONINSTRUCTIONAL	6,544	9,068	9,068	-
11000	205	3320	12042 OASDI NONINSTRUCTIONAL	4,348	5,855	5,855	-
11000	205	3420	12042 HEALTH - NONINSTRUCTIONAL	20,434	28,580	28,580	-
11000	205	3520	12042 STATE UNEMPLOYMENT - NONINSTRUCTIONAL	28	38	38	-
11000	205	3620	12042 WORKERS COMP - NONINSTRUCTIONAL	551	837	837	-
11000	205	4120	12042 PROFESSIONAL BOOKS	129	200	200	-
11000	205	4310	12042 SUPPLIES, NONINSTRUCTIONAL	3,095	2,000	2,000	-
11000	205	4311	12042 SUPPLIES, INSTRUCTIONAL	22,363	43,000	43,000	-
11000	205	4312	12042 SUPPLIES FOR EQUIP. REPAIR	118	2,000	2,000	-
11000	205	4316	12042 GAS, OIL	-	1,250	1,250	-
11000	205	4318	12042 PRINTING SUPPLIES	127	1,500	1,500	-
11000	205	4320	12042 OTHER SUPPLIES	37	-	-	-
11000	205	4322	12042 SUPPLIES, STUDENTS	9,230	-	-	
11000	205	5210	12042 DUES AND MEMBERSHIPS	1,590	2,600	2,600	-
11000	205	5611	71002 RENTS & LEASES: LAND & BUILDINGS	6,000	6,000	6,000	-
11000	205	5631	12042 OUTSIDE WORK FOR BUILDINGS	26	5,000	5,000	-
11000	205	5632	12042 OUTSIDE WORK FOR EQUIPMENT	2,415	875	875	-
11000	205	5641	12042 CONTRACTS	74,438	51,726	51,726	_
11000	205	5710	12042 EMPLOYEES TRAVEL / CONFERENCE	535	2,500	2,500	-
11000	205	5740	12042 FIELD TRIPS	-	1,000	1,000	=
11000	205	5870	12042 LAUNDRY	228	700	700	-
11000	205	5880	12042 SECURITY SERVICES	129	1,500	1,500	-
11000	205	5940	12042 POSTAGE, FREIGHT (SHIPPING IN)	-	200	200	-
11000	205	5970	12042 ADVERTISING	•	50	50	-
11000	205	5990	12042 OTHER SERVICES	-	500	500	-

Account N	Account Number				2014 /2015	2015 /2016		
Fund C					Est. Actuals	Budget	Unrestricted	Restricted
11000	205	6412	12042 EQUIPMENT - UNDER \$5,000		134	500	500	-
11000	205	6415	12042 COMPUTER EQUIPMENT		2,314	1,500	1,500	-
11837	205	5641	12042 CONTRACTS		301	-	-	-
				Total for Dental Hygiene:	211,909	245,520	245,520	

*** DENTAL HEALTH NETWORK ***

Account				2014 /2015	2015 /2016		
Fund (Organiz. A	AccountF		Est. Actuals	Budget	Unrestricted	Restricted
12460	206	2180	12042 NONINSTRUCTION FULL BENEFIT EMPLOYEES	85,519	99,186	-	99,186
12460	206	3120	12042 STRS BENEFITS - NONINSTRUCTIONAL	5,507	5,600	-	5,600
12460	206	3220	12042 PERS BENEFITS - NONINSTRUCTIONAL	2,767	9,705	-	9,705
12460	206	3320	12042 OASDI NONINSTRUCTIONAL	2,698	9,883	-	9,883
12460	206	3420	12042 HEALTH - NONINSTRUCTIONAL	27,260	34,511	-	34,511
12460	206	3520	12042 STATE UNEMPLOYMENT - NONINSTRUCTIONAL	42	65	-	65
12460	206	3620	12042 WORKERS COMP - NONINSTRUCTIONAL	823	1,413	-	1,413
12460	206	5641	12042 CONTRACTS	429,566	400,000	-	400,000
12460	206	5710	12042 EMPLOYEES TRAVEL / CONFERENCE	1,217	2,000	-	2,000
12460	206	5980	12042 PHYSICAL EXAMS	66	150	-	150
12461	206	2180	12042 NONINSTRUCTION FULL BENEFIT EMPLOYEES	167,717	171,408	-	171,408
12461	206	2190	12042 LIMITED BENEFITS EMPLOYEES	2,216	-	-	-
12461	206	3220	12042 PERS BENEFITS - NONINSTRUCTIONAL	19,978	16,753	-	16,753
12461	206	3320	12042 OASDI NONINSTRUCTIONAL	13,004	10,818	-	10,818
12461	206	3420	12042 HEALTH - NONINSTRUCTIONAL	54,901	57,279	-	57,279
12461	206	3520	12042 STATE UNEMPLOYMENT - NONINSTRUCTIONAL	85	71	-	71
12461	206	3620	12042 WORKERS COMP - NONINSTRUCTIONAL	1,645	1,546	-	1,546
12461	206	4310	12042 SUPPLIES, NONINSTRUCTIONAL	7,871	3,800	-	3,800
12461	206	4311	12042 SUPPLIES, INSTRUCTIONAL	7,693	9,000	-	9,000
12461	206	4312	12042 SUPPLIES FOR EQUIP. REPAIR	1,675	2,000	-	2,000
12461	206	4316	12042 GAS, OIL	662	1,000	-	1,000
12461	206	4318	12042 PRINTING SUPPLIES	6,025	4,000	-	4,000
12461	206	5610	12042 RENTS & LEASES	199	1,000	-	1,000
12461	206	5611	12042 RENTS & LEASES: LAND & BUILDINGS	36,750	36,750	-	36,750
12461	206	5632	12042 OUTSIDE WORK FOR EQUIPMENT	1,772	12,000	-	12,000
12461	206	5641	12042 CONTRACTS	396,683	166,062	-	166,062
12461	206	5710	12042 EMPLOYEES TRAVEL / CONFERENCE	7,628	7,500	-	7,500
12461	206	5840	12042 UTILITIES: TELEPHONE	8,321	8,500	-	8,500
12461	206	5890	12042 UTILITIES: OTHER	9,921	10,000	-	10,000
12461	206	5940	12042 POSTAGE, FREIGHT (SHIPPING IN)	742	1,000	-	1,000
12461	206	5990	12042 OTHER SERVICES	5,941	6,000	-	6,000
12461	206	6412	12042 EQUIPMENT - UNDER \$5,000	317	1,000	•	1,000
			Total for Dental Health Network:	1,307,211	1,090,000	-	1,090,000

Account	Number			2014 /2015	2015 /2016		
Fund	Organiz.	Account	Program Description	Est. Actuals	Budget	Unrestricted	Restricted
	<u>-</u>		*** APPLIED TECHNOLOG	SIES ***			
Account	Number			2014 /2015	2015 /2016		
Fund	Organiz.	Account F	rogram Description	Est. Actuals	Budget	Unrestricted	Restricted
11000	207	2220	05140 DIRECT INSTRUCTION - LIMITED BENEFITS EMPLOYEES	16,123	15,950	15,950	-
11000	207	3210	09480 PERS BENEFITS - INSTRUCTIONAL	3,899	-	-	-
11000	207	3220	05140 PERS BENEFITS - NONINSTRUCTIONAL	1,985	1,220	1,220	-
11000	207	3320	05140 OASDI NONINSTRUCTIONAL	1,301	1,890	1,890	-
11000	207	3520	05140 STATE UNEMPLOYMENT - NONINSTRUCTIONAL	8	8	8	-
11000	207	3620	05140 WORKERS COMP - NONINSTRUCTIONAL	165	175	175	-
11000	207	4310	05062 SUPPLIES, NONINSTRUCTIONAL	-	100	100	-
11000	207	4310	08351 SUPPLIES, NONINSTRUCTIONAL	223	100	100	-
11000	207	4310	49999 SUPPLIES, NONINSTRUCTIONAL	1,138	3,500	3,500	-
11000	207	4311	05061 SUPPLIES, INSTRUCTIONAL	-	500	500	-
11000	207	4311	05062 SUPPLIES, INSTRUCTIONAL	-	200	200	-
11000	207	4311	08351 SUPPLIES, INSTRUCTIONAL	671	600	600	-
11000	207	4311	49999 SUPPLIES, INSTRUCTIONAL	404	-	-	-
11000	207	4318	08350 PRINTING SUPPLIES	168	-	-	-
11000	207	4318	08351 PRINTING SUPPLIES	54	800	800	-
11000	207	4318	49999 PRINTING SUPPLIES	691	-	-	-
11000	207	5611	08351 RENTS & LEASES: LAND & BUILDINGS	147	-	-	-
11000	207	5632	08351 OUTSIDE WORK FOR EQUIPMENT	168	-	-	-
11000	207	5641	08351 CONTRACTS	434	500	500	-
11000	207	5641	49999 CONTRACTS	969	-		<u></u>
			Total for Applied Technologies:	28,548	25,543	25,543	- <u>-</u> -

			*** LIBERAL	ARTS ***			
Account	t Number			2014 /2015	2015 /2016		
Fund	Organiz.	\ccount F	Program Description	Est. Actuals	Budget	Unrestricted	Restricted
11000	208	1110	11010 SALARIES, REGULAR TEACHING	(267)	_	-	-
11000	208	1110	49030 SALARIES, REGULAR TEACHING	(178)	-	-	-
11000	208	1320	22010 SUMMER SESSION	11	-	-	-
11000	208	1490	49999 NONINSTRUCTIONAL SALARIES, OTHER	325	500	500	-
11000	208	2361	10020 STUDENT WORKER SALARIES	4,842	8,000	8,000	-
11000	208	2361	15015 STUDENT WORKER SALARIES	986	-	-	-
11000	208	2361	15017 STUDENT WORKER SALARIES	1,208	-	-	-
11000	208	2370	10021 SHORT-TERM SUBSTITUTES	40	-	-	-
11000	208	2461	10020 DIRECT INSTRUCTION - OTHER STUDENTS	522	-	-	-
11000	208	2461	10021 DIRECT INSTRUCTION - OTHER STUDENTS	1,778	-	-	-
11000	208	2461	11051 DIRECT INSTRUCTION - OTHER STUDENTS	1,215	2,711	2,711	-
11000	208	2461	15011 DIRECT INSTRUCTION - OTHER STUDENTS	2,941	1,902	1,902	-
11000	208	2461	15012 DIRECT INSTRUCTION - OTHER STUDENTS	1,818	2,290	2,290	-
11000	208	2461	15013 DIRECT INSTRUCTION - OTHER STUDENTS	-	1,358	1,358	-
11000	208	2461	15014 DIRECT INSTRUCTION - OTHER STUDENTS	•	2,711	2,711	-
11000	208	2461	15015 DIRECT INSTRUCTION - OTHER STUDENTS	1,031	1,338	1,338	-
11000	208	2461	15017 DIRECT INSTRUCTION - OTHER STUDENTS	-	2,711	2,711	_

Transport Tran	Accoun	t Number			2014 /2015	2015 /2016		
11000 208 2481 4930B DIRECT INSTRUCTION - OTHER STUDENTS 180 -	Fund	Organiz.	Accounti	Program Description	Est. Actuals	Budget	Unrestricted	Restricted
11000 208 2481 4930B DIRECT INSTRUCTION - OTHER STUDENTS 180 -	11000	208	2461	49031 DIRECT INSTRUCTION - OTHER STUDENTS	414	1,338	1,338	-
1000 208 2461 49999 DIRECT INSTRUCTION - OTHER STUDENTS SUMMER 338 800 800 -	11000	208	2461		-	2,711	2,711	-
11000	11000	208	2461	49999 DIRECT INSTRUCTION - OTHER STUDENTS	180		· -	-
11000			2465			800	800	-
11000			3110			-	-	-
11000	11000	208	3110		1	-	_	-
11000 208 3110 49999 STRS BENEFITS - INSTRUCTIONAL 5			3110		2	•	-	•
11000 208 3310 49999 OASDI INSTRUCTIONAL 5 - - -						-	-	-
11000 208 3320 10021 OASDI NONINSTRUCTIONAL 3			3310			-	-	-
111000			3320		3	•	-	
11000					3	_	-	_
11000			3620		52	87	87	-
11000			3620			-	-	-
11000						35	35	-
11000 208 3820 15012 WORKERS COMP - NONINSTRUCTIONAL 18 35 35 -								_
11000 208 3820 15013 WORKERS COMP - NONINSTRUCTIONAL - 18 18 -								_
11000 208 3620 15014 WORKERS COMP - NONINSTRUCTIONAL 20 35 35 35 1000 208 3620 15015 WORKERS COMP - NONINSTRUCTIONAL 12 35 35 35 35 35 35 35 3					•			•
11000 208 3620 15017 WORKERS COMP - NONINSTRUCTIONAL 12 35 35 35 35 35 35 35 3					_			-
11000 208 3620 15017 WORKERS COMP - NONINSTRUCTIONAL 12 35 35 35 35 35 35 35 3					20			-
11000 208 3620 49031 WORKERS COMP - NONINSTRUCTIONAL - 35 35 -								-
11000 208 3620 49308 WORKERS COMP - NONINSTRUCTIONAL					•			_
11000 208 3620 49999 WORKERS COMP - NONINSTRUCTIONAL					-			-
11000 208 4110 10021 TEXTBOOKS - 200 200 -					11	_		_
11000 208					•	200	200	_
11000 208 4110 15011 TEXTBOOKS - 250 250 -					-			-
11000 208 4110 15091 TEXTBOOKS - 150 150 -					-			-
11000 208 4110 49031 TEXTBOOKS - 100 100 - 11000 208 4110 49308 TEXTBOOKS - 50 50 - 11000 208 4211 15014 PERIODICALS - 130 130 - 11000 208 4310 10020 SUPPLIES, NONINSTRUCTIONAL 175 4,200 4,200 - 11000 208 4310 10021 SUPPLIES, NONINSTRUCTIONAL - 100 100 - 11000 208 4310 15011 SUPPLIES, NONINSTRUCTIONAL 241 -					_			-
11000 208 4110 49308 TEXTBOOKS - 50 50 -					-			-
11000 208 4211 15014 PERIODICALS - 130 130 -								-
11000 208 4310 10020 SUPPLIES, NONINSTRUCTIONAL 175 4,200 4,200 - 11000 208 4310 10021 SUPPLIES, NONINSTRUCTIONAL - 100 100 - 11000 208 4310 11051 SUPPLIES, NONINSTRUCTIONAL 241 -					-			_
11000 208 4310 10021 SUPPLIES, NONINSTRUCTIONAL - 100 100 - 11000 208 4310 15015 SUPPLIES, NONINSTRUCTIONAL 241 - - - 11000 208 4310 15011 SUPPLIES, NONINSTRUCTIONAL - 400 400 - 11000 208 4310 15012 SUPPLIES, NONINSTRUCTIONAL 592 50 50 - 11000 208 4310 15015 SUPPLIES, NONINSTRUCTIONAL 37 - - - 11000 208 4310 15016 SUPPLIES, NONINSTRUCTIONAL 224 - - - 11000 208 4310 15016 SUPPLIES, NONINSTRUCTIONAL 201 - - - 11000 208 4310 15017 SUPPLIES, NONINSTRUCTIONAL 661 - - - 11000 208 4310 49031 SUPPLIES, NONINSTRUCTIONAL 65 100 100 - 11000 208 4310 49308 SUPPLIES, NONINSTRUCTIONAL 137 - - - 11000 208 <					175			-
11000 208 4310 11051 SUPPLIES, NONINSTRUCTIONAL 241 - </td <td></td> <td></td> <td>4310</td> <td></td> <td></td> <td></td> <td></td> <td>_</td>			4310					_
11000 208 4310 15010 SUPPLIES, NONINSTRUCTIONAL - 400 400 - 11000 208 4310 15011 SUPPLIES, NONINSTRUCTIONAL 592 50 50 - 11000 208 4310 15012 SUPPLIES, NONINSTRUCTIONAL 37 - - - 11000 208 4310 15015 SUPPLIES, NONINSTRUCTIONAL 224 - - - 11000 208 4310 15016 SUPPLIES, NONINSTRUCTIONAL 201 - - - 11000 208 4310 15017 SUPPLIES, NONINSTRUCTIONAL 661 - - - 11000 208 4310 49031 SUPPLIES, NONINSTRUCTIONAL 65 100 100 - 11000 208 4310 49308 SUPPLIES, NONINSTRUCTIONAL 137 - - - 11000 208 4310 49999 SUPPLIES, NONINSTRUCTIONAL 164 100 100 - 11000 208 4311 10021 INSTRUCTIONAL SUPPLIES 1,387 4,000 4,000 - 11000 208					241	-		_
11000 208 4310 15011 SUPPLIES, NONINSTRUCTIONAL 592 50 50 - 11000 208 4310 15012 SUPPLIES, NONINSTRUCTIONAL 37 - - - 11000 208 4310 15015 SUPPLIES, NONINSTRUCTIONAL 224 - - - 11000 208 4310 15017 SUPPLIES, NONINSTRUCTIONAL 201 - - - - 11000 208 4310 15017 SUPPLIES, NONINSTRUCTIONAL 661 - - - - 11000 208 4310 49031 SUPPLIES, NONINSTRUCTIONAL 137 - - - - 11000 208 4310 49908 SUPPLIES, NONINSTRUCTIONAL 137 - <td></td> <td></td> <td></td> <td></td> <td>•</td> <td>400</td> <td>400</td> <td>-</td>					•	400	400	-
11000 208 4310 15012 SUPPLIES, NONINSTRUCTIONAL 37 - - - 11000 208 4310 15015 SUPPLIES, NONINSTRUCTIONAL 224 - - - 11000 208 4310 15016 SUPPLIES, NONINSTRUCTIONAL 201 - - - 11000 208 4310 15017 SUPPLIES, NONINSTRUCTIONAL 661 - - - 11000 208 4310 49031 SUPPLIES, NONINSTRUCTIONAL 65 100 100 - 11000 208 4310 49308 SUPPLIES, NONINSTRUCTIONAL 137 - - - 11000 208 4310 49999 SUPPLIES, NONINSTRUCTIONAL 164 100 100 - 11000 208 4311 10021 INSTRUCTIONAL SUPPLIES 1,387 4,000 4,000 - 11000 208 4311 15010 INSTRUCTIONAL SUPPLIES 532 1,350 1,350 - 11000 208 4311 15011 INSTRUCTIONAL SUPPLIES 471 450 450 - 11000 208					592			-
11000 208 4310 15015 SUPPLIES, NONINSTRUCTIONAL 224 - - - 11000 208 4310 15016 SUPPLIES, NONINSTRUCTIONAL 201 - - - 11000 208 4310 15017 SUPPLIES, NONINSTRUCTIONAL 661 - - - 11000 208 4310 49031 SUPPLIES, NONINSTRUCTIONAL 137 - - - 11000 208 4310 49999 SUPPLIES, NONINSTRUCTIONAL 164 100 100 - 11000 208 4311 10021 INSTRUCTIONAL SUPPLIES 1,387 4,000 4,000 - 11000 208 4311 11051 INSTRUCTIONAL SUPPLIES - 400 400 - 11000 208 4311 15011 INSTRUCTIONAL SUPPLIES 532 1,350 1,350 - 11000 208 4311 15011 INSTRUCTIONAL SUPPLIES 471 450 450 - 11000 208 4311 15013 INSTRUCTIONAL						-	-	_
11000 208 4310 15016 SUPPLIES, NONINSTRUCTIONAL 201 - - - - 11000 208 4310 15017 SUPPLIES, NONINSTRUCTIONAL 661 - - - 11000 208 4310 49031 SUPPLIES, NONINSTRUCTIONAL 65 100 100 - 11000 208 4310 49308 SUPPLIES, NONINSTRUCTIONAL 137 - - - 11000 208 4310 49999 SUPPLIES, NONINSTRUCTIONAL 164 100 100 - 11000 208 4311 10021 INSTRUCTIONAL SUPPLIES 1,387 4,000 4,000 - 11000 208 4311 11051 INSTRUCTIONAL SUPPLIES - 400 400 - 11000 208 4311 15010 INSTRUCTIONAL SUPPLIES 532 1,350 1,350 - 11000 208 4311 15011 INSTRUCTIONAL SUPPLIES 471 450 450 - 11000 208 4311 15013 INSTRUCTIONAL SUPPLIES 170 845 845 -						-	=	-
11000 208 4310 15017 SUPPLIES, NONINSTRUCTIONAL 661 - - - - 11000 208 4310 49031 SUPPLIES, NONINSTRUCTIONAL 65 100 100 - 11000 208 4310 49308 SUPPLIES, NONINSTRUCTIONAL 137 - - - 11000 208 4311 10021 INSTRUCTIONAL SUPPLIES 164 100 100 - 11000 208 4311 11051 INSTRUCTIONAL SUPPLIES 1,387 4,000 4,000 - 11000 208 4311 15010 INSTRUCTIONAL SUPPLIES - 400 400 - 11000 208 4311 15010 INSTRUCTIONAL SUPPLIES 532 1,350 1,350 - 11000 208 4311 15011 INSTRUCTIONAL SUPPLIES 471 450 450 - 11000 208 4311 15013 INSTRUCTIONAL SUPPLIES 170 845 845 -				·		_	-	_
11000 208 4310 49031 SUPPLIES, NONINSTRUCTIONAL 65 100 100 - 11000 208 4310 49308 SUPPLIES, NONINSTRUCTIONAL 137 - - - - 11000 208 4310 49999 SUPPLIES, NONINSTRUCTIONAL 164 100 100 - 11000 208 4311 10021 INSTRUCTIONAL SUPPLIES 1,387 4,000 4,000 - 11000 208 4311 15010 INSTRUCTIONAL SUPPLIES - 400 400 - 11000 208 4311 15011 INSTRUCTIONAL SUPPLIES 532 1,350 1,350 - 11000 208 4311 15011 INSTRUCTIONAL SUPPLIES 471 450 450 - 11000 208 4311 15013 INSTRUCTIONAL SUPPLIES 170 845 845 -						-	_	-
11000 208 4310 49308 SUPPLIES, NONINSTRUCTIONAL 137 -						100	100	-
11000 208 4310 49999 SUPPLIES, NONINSTRUCTIONAL 164 100 100 - 11000 208 4311 10021 INSTRUCTIONAL SUPPLIES 1,387 4,000 4,000 - 11000 208 4311 11051 INSTRUCTIONAL SUPPLIES - 400 400 - 11000 208 4311 15010 INSTRUCTIONAL SUPPLIES 532 1,350 1,350 - 11000 208 4311 15011 INSTRUCTIONAL SUPPLIES 471 450 450 - 11000 208 4311 15013 INSTRUCTIONAL SUPPLIES 170 845 845 -						-		-
11000 208 4311 10021 INSTRUCTIONAL SUPPLIES 1,387 4,000 4,000 - 11000 208 4311 11051 INSTRUCTIONAL SUPPLIES - 400 400 - 11000 208 4311 15010 INSTRUCTIONAL SUPPLIES 532 1,350 1,350 - 11000 208 4311 15011 INSTRUCTIONAL SUPPLIES 471 450 450 - 11000 208 4311 15013 INSTRUCTIONAL SUPPLIES 170 845 845 -						100	100	-
11000 208 4311 11051 INSTRUCTIONAL SUPPLIES - 400 400 - 11000 208 4311 15010 INSTRUCTIONAL SUPPLIES 532 1,350 1,350 - 11000 208 4311 15011 INSTRUCTIONAL SUPPLIES 471 450 450 - 11000 208 4311 15013 INSTRUCTIONAL SUPPLIES 170 845 845 -								-
11000 208 4311 15010 INSTRUCTIONAL SUPPLIES 532 1,350 1,350 - 11000 208 4311 15011 INSTRUCTIONAL SUPPLIES 471 450 450 - 11000 208 4311 15013 INSTRUCTIONAL SUPPLIES 170 845 845 -					.,007	· ·		-
11000 208 4311 15011 INSTRUCTIONAL SUPPLIES 471 450 450 - 11000 208 4311 15013 INSTRUCTIONAL SUPPLIES 170 845 845 -					532			_
11000 208 4311 15013 INSTRUCTIONAL SUPPLIES 170 845 845 -								_
								-
								•

Account Number	2014 /2015	2015 /2016		
Fund Organiz. Account Program Description	Est. Actuals	Budget	Unrestricted	Restricted
11000 208 4311 15016 INSTRUCTIONAL SUPPLIE	S 46	300	300	-
11000 208 4311 15017 INSTRUCTIONAL SUPPLIE	S -	500	500	-
11000 208 4311 15091 INSTRUCTIONAL SUPPLIE	S -	150	150	-
11000 208 4311 49031 INSTRUCTIONAL SUPPLIE	S -	200	200	-
11000 208 4311 49308 INSTRUCTIONAL SUPPLIE		150	150	-
11000 208 4311 49999 INSTRUCTIONAL SUPPLIE	S -	1,500	1,500	-
11000 208 4314 49031 VIDEO TAPES	-	200	200	-
11000 208 4315 49308 COMPUTER SOFTWARE	-	150	150	-
11000 208 4316 15011 GAS, OIL	-	65	65	-
11000 208 4318 10020 PRINTING SUPPLIES	310	400	400	-
11000 208 4318 10021 PRINTING SUPPLIES	-	200	200	-
11000 208 4318 11051 PRINTING SUPPLIES	54	100	100	-
11000 208 4318 15010 PRINTING SUPPLIES	-	300	300	-
11000 208 4318 15011 PRINTING SUPPLIES	120	200	200	-
11000 208 4318 15012 PRINTING SUPPLIES	71	60	60	-
11000 208 4318 15013 PRINTING SUPPLIES	•	155	155	-
11000 208 4318 15014 PRINTING SUPPLIES	34	60	60	-
11000 208 4318 15015 PRINTING SUPPLIES	613	500	500	-
11000 208 4318 15016 PRINTING SUPPLIES	2,649	6,000	6,000	-
11000 208 4318 15017 PRINTING SUPPLIES	421	500	500	-
11000 208 4318 15091 PRINTING SUPPLIES	-	150	150	-
11000 208 4318 49031 PRINTING SUPPLIES	286	100	100	-
11000 208 4318 49308 PRINTING SUPPLIES	491	100	100	-
11000 208 4318 60103 PRINTING SUPPLIES	120	-	-	-
11000 208 4410 10020 FOOD SUPPLIES	361	600	600	-
11000 208 4410 15010 FOOD SUPPLIES	153	150	150	-
11000 208 4410 15011 FOOD SUPPLIES	57	50	50	-
11000 208 5210 15010 DUES AND MEMBERSHIP	50	400	400	-
11000 208 5210 15011 DUES AND MEMBERSHIP	-	50	50	-
11000 208 5210 15015 DUES AND MEMBERSHIP	-	100	100	-
11000 208 5511 15010 SPECIAL GUESTS	600	1,000	1,000	-
11000 208 5632 15016 OUTSIDE WORK FOR EQI	JIPMENT 175	400	400	-
11000 208 5642 10022 COMPUTER LICENSE FEE	S 4,000	4,000	4,000	-
11000 208 5642 15010 COMPUTER LICENSE FEE		400	400	-
11000 208 5642 49999 COMPUTER LICENSE FEE	S -	500	500	-
11000 208 5643 10022 COMPUTER SOFTWARE	4,000	4,000	4,000	•
11000 208 5643 15010 COMPUTER SOFTWARE	-	300	300	-
11000 208 5710 11051 EMPLOYEES TRAVEL / CO	NFERENCE -	1,000	1,000	-
11000 208 5710 15011 EMPLOYEES TRAVEL / CO	NFERENCE 688	200	200	•
11000 208 5710 49031 EMPLOYEES TRAVEL / CO	NFERENCE -	1,000	1,000	-
11000 208 5710 49308 EMPLOYEES TRAVEL / CO	NFERENCE -	550	550	-
11000 208 5710 49999 EMPLOYEES TRAVEL / CO	NFERENCE -	700	700	•
11000 208 5740 10021 FIELD TRIPS	-	2,000	2,000	-
11000 208 5740 49031 FIELD TRIPS	-	2,000	2,000	-
11000 208 5740 49999 FIELD TRIPS	85	150	150	-
11000 208 6412 10022 EQUIPMENT - UNDER \$5,	1,608	4,000	4,000	-
11000 208 6412 15012 EQUIPMENT - UNDER \$5,	900 137	-	-	-
11000 208 6412 15016 EQUIPMENT - UNDER \$5,	559	3,300	3,300	

Account	Number					2014 /2015	2015 /2016		
Fund (Organiz. A	\ccount F	rogram	Description		Est. Actuals	Budget	Unrestricted	Restricted
11000	208	6415	15011	COMPUTER EQUIPMENT		-	940	940	-
11000	208	6415	15012	COMPUTER EQUIPMENT		1,121	-	-	-
11000	208	6415	15016	COMPUTER EQUIPMENT		275	-	-	-
11000	208	6415	49999	COMPUTER EQUIPMENT		-	500	500	-
11972	208	2461	11051	DIRECT INSTRUCTION - OTHER ST	UDENTS	-	519	519	-
11972	208	2461	15011	DIRECT INSTRUCTION - OTHER ST	UDENTS	-	1,328	1,328	-
11972	208	2461	15012	DIRECT INSTRUCTION - OTHER ST	UDENTS	-	940	940	-
11972	208	2461	15013	DIRECT INSTRUCTION - OTHER ST	UDENTS	-	259	259	-
11972	208	2461	15014	DIRECT INSTRUCTION - OTHER ST	UDENTS	-	519	519	-
11972	208	2461	15015	DIRECT INSTRUCTION - OTHER ST	UDENTS	-	1,892	1,892	-
11972	208	2461	15017	DIRECT INSTRUCTION - OTHER ST	UDENTS	-	519	519	-
11972	208	2461	49031	DIRECT INSTRUCTION - OTHER ST	UDENTS	-	1,892	1,892	-
11972	208	2461	49308	DIRECT INSTRUCTION - OTHER ST	UDENTS	-	519	519	-
12000	208	6412	06020	EQUIPMENT - UNDER \$5,000	-	1,500	-	-	<u>-</u>
					Total for Liberal Arts:	43,060	90,956	90,956	

*** SCIENCES & MATH ***

Account N	Number			2014 /2015	2015 /2016		
Fund C)rganiz. A	Account F	Program Description	Est. Actuals	Budget	Unrestricted	Restricted
11000	209	1330	17010 EXTENDED DAY (OVERLOAD)	9,846	-	-	-
11000	209	1490	04010 NONINSTRUCTIONAL SALARIES, OTHER	302	-	-	-
11000	209	1490	49999 NONINSTRUCTIONAL SALARIES, OTHER	649	-	-	-
11000	209	2210	04010 DIRECT INSTRUCTION - FULL BENEFITS EMPLOYEES	31,002	44,460	44,460	-
11000	209	2361	04011 STUDENT WORKER SALARIES	794	-	-	-
11000	209	2361	08353 STUDENT WORKER SALARIES	1,107	-	-	-
11000	209	2361	17017 STUDENT WORKER SALARIES	459	-	-	-
11000	209	2361	19111 STUDENT WORKER SALARIES	1,157	-	-	-
11000	209	2461	04011 DIRECT INSTRUCTION - OTHER STUDENTS	140	1,338	1,338	-
11000	209	2461	04013 DIRECT INSTRUCTION - OTHER STUDENTS	990	2,711	2,711	-
11000	209	2461	04014 DIRECT INSTRUCTION - OTHER STUDENTS	1,123	2,711	2,711	-
11000	209	2461	08352 DIRECT INSTRUCTION - OTHER STUDENTS	1,926	2,711	2,711	-
11000	209	2461	08353 DIRECT INSTRUCTION - OTHER STUDENTS	-	3,230	3,230	-
11000	209	2461	08354 DIRECT INSTRUCTION - OTHER STUDENTS	1,085	-	-	-
11000	209	2461	17011 DIRECT INSTRUCTION - OTHER STUDENTS	425	2,711	2,711	-
11000	209	2461	17012 DIRECT INSTRUCTION - OTHER STUDENTS	1,431	2,711	2,711	-
11000	209	2461	17014 DIRECT INSTRUCTION - OTHER STUDENTS	504	2,711	2,711	-
11000	209	2461	17016 DIRECT INSTRUCTION - OTHER STUDENTS	90	2,711	2,711	-
11000	209	2461	17017 DIRECT INSTRUCTION - OTHER STUDENTS	-	2,711	2,711	-
11000	209	2461	19011 DIRECT INSTRUCTION - OTHER STUDENTS	1,305	2,711	2,711	-
11000	209	2461	19051 DIRECT INSTRUCTION - OTHER STUDENTS	1,755	2,711	2,711	-
11000	209	2461	19111 DIRECT INSTRUCTION - OTHER STUDENTS	-	3,230	3,230	•
11000	209	2465	04011 DIRECT INSTRUCTION - STUDENTS SUMMER	82	-	-	-
11000	209	3110	04010 STRS BENEFITS - INSTRUCTIONAL	27	-	-	-
11000	209	3110	17010 STRS BENEFITS - INSTRUCTIONAL	843	-	-	-
11000	209	3110	49999 STRS BENEFITS - INSTRUCTIONAL	58	-	•	-

Account				2014 /2015	2015 /2016		
	Organiz. A			Est. Actuals	Budget	Unrestricted	Restricted
11000	209	3220	04010 PERS BENEFITS - NONINSTRUCTIONAL	3,640	5,267	5,267	-
11000	209	3310	04010 OASDI INSTRUCTIONAL	4	-	-	-
11000	209	3310	17010 OASDI INSTRUCTIONAL	143	-	-	-
11000	209	3310	49999 OASDI INSTRUCTIONAL	9	-	-	-
11000	209	3320	04010 OASDI NONINSTRUCTIONAL	2,375	3,401	3,401	-
11000	209	3420	04010 HEALTH - NONINSTRUCTIONAL	13,813	19,053	19,053	-
11000	209	3510	17010 STATE UNEMPLOYMENT - INSTRUCTIONAL	5	-	-	-
11000	209	3520	04010 STATE UNEMPLOYMENT - NONINSTRUCTIONAL	16	22	22	-
11000	209	3610	04010 WORKERS COMP - INSTRUCTIONAL	3	-	-	-
11000	209	3610	17010 WORKERS COMP - INSTRUCTIONAL	96	•	-	-
11000	209	3610	49999 WORKERS COMP - INSTRUCTIONAL	6	-	-	-
11000	209	3620	04010 WORKERS COMP - NONINSTRUCTIONAL	301	486	486	-
11000	209	3620	04011 WORKERS COMP - NONINSTRUCTIONAL	10	35	35	-
11000	209	3620	04013 WORKERS COMP - NONINSTRUCTIONAL	10	35	35	-
11000	209	3620	04014 WORKERS COMP - NONINSTRUCTIONAL	11	35	35	-
11000	209	3620	08352 WORKERS COMP - NONINSTRUCTIONAL	19	35	35	-
11000	209	3620	08353 WORKERS COMP - NONINSTRUCTIONAL	11	35	35	-
11000	209	3620	08354 WORKERS COMP - NONINSTRUCTIONAL	4	-	-	-
11000	209	3620	17011 WORKERS COMP - NONINSTRUCTIONAL	4	35	35	-
11000	209	3620	17012 WORKERS COMP - NONINSTRUCTIONAL	14	35	35	-
11000	209	3620	17014 WORKERS COMP - NONINSTRUCTIONAL	5	35	35	•
11000	209	3620	17016 WORKERS COMP - NONINSTRUCTIONAL	1	35	35	-
11000	209	3620	17017 WORKERS COMP - NONINSTRUCTIONAL	4	35	35	-
11000	209	3620	19011 WORKERS COMP - NONINSTRUCTIONAL	13	35	35	-
11000	209	3620	19051 WORKERS COMP - NONINSTRUCTIONAL	17	35	35	-
11000	209	3620	19111 WORKERS COMP - NONINSTRUCTIONAL	11	40	40	-
11000	209	4310	04011 SUPPLIES, NONINSTRUCTIONAL	392	400	400	-
11000	209	4310	04012 SUPPLIES, NONINSTRUCTIONAL	258	-	-	-
11000	209	4310	04014 SUPPLIES, NONINSTRUCTIONAL	923	500	500	-
11000	209	4310	17011 SUPPLIES, NONINSTRUCTIONAL	-	750	750	-
11000	209	4310	17012 SUPPLIES, NONINSTRUCTIONAL	806	25	25	-
11000	209	4310	17013 SUPPLIES, NONINSTRUCTIONAL	273	1,000	1,000	_
11000	209	4310	17014 SUPPLIES, NONINSTRUCTIONAL	9	50	50	_
11000	209	4310	17016 SUPPLIES, NONINSTRUCTIONAL	570	500	500	-
11000	209	4310	17017 SUPPLIES, NONINSTRUCTIONAL	639	500	500	-
11000	209	4310	19011 SUPPLIES, NONINSTRUCTIONAL	43	50	50	_
11000	209	4310	19051 SUPPLIES, NONINSTRUCTIONAL	256	•	-	-
11000	209	4310	19111 SUPPLIES, NONINSTRUCTIONAL	393	100	100	-
11000	209	4310	49999 SUPPLIES, NONINSTRUCTIONAL	-	500	500	_
11000	209	4311	04011 INSTRUCTIONAL SUPPLIES	862	2,000	2,000	-
11000	209	4311	04012 INSTRUCTIONAL SUPPLIES	10,160	15,000	15,000	-
11000	209	4311	04013 INSTRUCTIONAL SUPPLIES	-	3,000	3,000	_
11000	209	4311	04014 INSTRUCTIONAL SUPPLIES	3,435	5,100	5,100	
11000	209	4311	08352 INSTRUCTIONAL SUPPLIES	747	1,500	1,500	-
11000	209	4311	08353 INSTRUCTIONAL SUPPLIES	•	200	200	_
11000	209	4311	08354 INSTRUCTIONAL SUPPLIES	-	900	900	_
11000	209	4311	17011 INSTRUCTIONAL SUPPLIES	•	150	150	
11000	209	4311	17012 INSTRUCTIONAL SUPPLIES	-	900	900	_
	_00	7011	TOTAL INTO THOU HOLD OF FEEL	•	300	900	-

Account Numb Fund Orgar		Program Description	2014 /2015 Est. Actuals	2015 /2016 Budget	Unrestricted	Restricted
	209 4311	17013 INSTRUCTIONAL SUPPLIES	246	Dauget	Omestricteu	Nestricted
	209 4311	17014 INSTRUCTIONAL SUPPLIES	240	950	950	_
	209 4311	17016 INSTRUCTIONAL SUPPLIES	_	500	500	_
	209 4311	17017 INSTRUCTIONAL SUPPLIES	242	500	500	_
	09 4311	19011 INSTRUCTIONAL SUPPLIES	1,093	4,500	4,500	_
	09 4311	19051 INSTRUCTIONAL SUPPLIES	12,521	14,210	14,210	
	09 4311	19111 INSTRUCTIONAL SUPPLIES	822	2,900	2,900	_
	09 4311	49999 INSTRUCTIONAL SUPPLIES	444	1,500	1,500	
	09 4312	04011 SUPPLIES FOR EQUIP, REPAIR	62	100	100	_
	09 4312	04013 SUPPLIES FOR EQUIP. REPAIR	-	420	420	_
	09 4312	04014 SUPPLIES FOR EQUIP. REPAIR	_	100	100	
	09 4313	04012 SUPPLIES FOR COMPUTERS	130	-	-	_
	09 4313	17016 SUPPLIES FOR COMPUTERS	85	-		-
	09 4313	19051 SUPPLIES FOR COMPUTERS	300	_		_
	209 4316	04013 GAS, OIL	-	20	20	<u>.</u>
	209 4316	08354 GAS, OIL		50	50 50	-
	209 4318	04011 PRINTING SUPPLIES	424	800	800	-
	09 4318	04014 PRINTING SUPPLIES	-	700	700	-
	09 4318	08352 PRINTING SUPPLIES	378	100	100	-
	09 4318	08354 PRINTING SUPPLIES	-	250	250	•
	09 4318	17011 PRINTING SUPPLIES	-	100	100	-
	09 4318	17012 PRINTING SUPPLIES	_	75	75	•
	209 4318	17013 PRINTING SUPPLIES	90	-	-	<u>-</u>
	209 4318	17016 PRINTING SUPPLIES	150	- 250	250	-
	09 4318	19011 PRINTING SUPPLIES	2	100	100	•
	09 4318	19051 PRINTING SUPPLIES	357	500	500	-
	09 4318	49999 PRINTING SUPPLIES	170	400	400	-
	209 5210	08352 DUES AND MEMBERSHIPS	-	50	50	-
	09 5210	19111 DUES AND MEMBERSHIPS	434	50	50	-
	09 5210	49999 DUES AND MEMBERSHIPS	400	500	500	-
	09 5632	04013 OUTSIDE WORK FOR EQUIPMENT	400			-
	09 5641	19051 CONTRACTS	-	630	630	-
			-	3,000	3,000	-
	09 5710 09 5710	17011 EMPLOYEES TRAVEL / CONFERENCE	-	1,000	1,000	-
	09 5710	17012 EMPLOYEES TRAVEL / CONFERENCE	-	1,000	1,000	-
	09 5710	17013 EMPLOYEES TRAVEL / CONFERENCE	-	1,000	1,000	-
	09 5710	17014 EMPLOYEES TRAVEL / CONFERENCE	-	1,000	1,000	-
	09 5740	17016 EMPLOYEES TRAVEL / CONFERENCE 04011 FIELD TRIPS	-	1,000	1,000	-
	09 5740		477	800	800	-
		04013 FIELD TRIPS	-	1,500	1,500	-
	09 5740	04014 FIELD TRIPS	70	750	750 500	-
	09 5740	19011 FIELD TRIPS	527	500	500	-
	09 5740	49999 FIELD TRIPS	-	300	300	-
	09 5940	49999 POSTAGE, FREIGHT (SHIPPING IN)	216	100	100	-
	09 5990	04012 OTHER SERVICES	1,882	-	-	-
	09 5990	04013 OTHER SERVICES	1,164		-	-
	09 6412	04011 EQUIPMENT - UNDER \$5,000	-	2,100	2,100	-
	09 6412	04013 EQUIPMENT - UNDER \$5,000	-	2,000	2,000	-
11000 2	09 6412	19011 EQUIPMENT - UNDER \$5,000	1,024	-	-	-

Account				2014 /2015	2015 /2016		
	Organiz. A	<u>\ccount F</u>	Program Description	Est. Actuals	Budget	Unrestricted	Restricted
11000	209	6412	19111 EQUIPMENT - UNDER \$5,000	•	5,000	5,000	-
11000	209	6412	49999 EQUIPMENT - UNDER \$5,000	-	900	900	-
11000	209	6415	04011 COMPUTER EQUIPMENT	116	-	-	-
11000	209	6415	08352 COMPUTER EQUIPMENT	349	-	-	-
11000	209	6415	17014 COMPUTER EQUIPMENT	458	-	-	-
11972	209	2461	04011 DIRECT INSTRUCTION - OTHER STUDENTS	-	1,892	1,892	-
11972	209	2461	04013 DIRECT INSTRUCTION - OTHER STUDENTS	-	519	519	-
11972	209	2461	04014 DIRECT INSTRUCTION - OTHER STUDENTS	-	51 9	519	-
11972	209	2461	08352 DIRECT INSTRUCTION - OTHER STUDENTS	-	519	519	-
11972	209	2461	08354 DIRECT INSTRUCTION - OTHER STUDENTS	-	3,230	3,230	-
11972	209	2461	17011 DIRECT INSTRUCTION - OTHER STUDENTS	-	519	519	-
11972	209	2461	17012 DIRECT INSTRUCTION - OTHER STUDENTS	-	519	519	-
11972	209	2461	17013 DIRECT INSTRUCTION - OTHER STUDENTS	-	3,230	3,230	•
11972	209	2461	17014 DIRECT INSTRUCTION - OTHER STUDENTS	-	519	519	-
11972	209	2461	17016 DIRECT INSTRUCTION - OTHER STUDENTS	-	519	519	_
11972	209	2461	17017 DIRECT INSTRUCTION - OTHER STUDENTS	-	519	519	-
11972	209	2461	19011 DIRECT INSTRUCTION - OTHER STUDENTS	-	519	519	-
11972	209	2461	19051 DIRECT INSTRUCTION - OTHER STUDENTS	-	519	519	-
			Total for Sciences & Math:	122,044	206,879	206,879	

*** SOCIAL SCIENCES ***

Account	Number				2014 /2015	2015 /2016		
_ Fund	Organiz. A	\ccount F	rogram	Description	Est. Actuals	Budget	Unrestricted	Restricted
11000	210	2370	13051	SHORT-TERM SUBSTITUTES	12,646	18,5 44	18,544	•
11000	210	2461	13052	DIRECT INSTRUCTION - OTHER STUDENTS	909	1,356	1,356	-
11000	210	2461	20010	DIRECT INSTRUCTION - OTHER STUDENTS	122	-	-	-
11000	210	2461	20014	DIRECT INSTRUCTION - OTHER STUDENTS	1,220	2,711	2,711	-
11000	210	2461	21056	DIRECT INSTRUCTION - OTHER STUDENTS	999	-	-	-
11000	210	2461	22010	DIRECT INSTRUCTION - OTHER STUDENTS	167	-	-	-
11000	210	2461	22012	DIRECT INSTRUCTION - OTHER STUDENTS	4,184	2,711	2,711	-
11000	210	2465	22012	DIRECT INSTRUCTION - STUDENTS SUMMER	-	1,000	1,000	-
11000	210	3220	13051	PERS BENEFITS - NONINSTRUCTIONAL	-	2,197	2,197	-
11000	-	3320	13051	OASDI NONINSTRUCTIONAL	967	1,419	1,419	-
11000		3520	13051	STATE UNEMPLOYMENT - NONINSTRUCTIONAL	6	9	9	-
11000	210	3520	13052	STATE UNEMPLOYMENT - NONINSTRUCTIONAL	-	2	2	-
11000	210	3620	13051	WORKERS COMP - NONINSTRUCTIONAL	123	203	203	-
11000	210	3620		WORKERS COMP - NONINSTRUCTIONAL	9	18	18	-
11000	210	3620	20011	WORKERS COMP - NONINSTRUCTIONAL	1	-	-	-
11000		3620	20014	WORKERS COMP - NONINSTRUCTIONAL	12	35	35	•
11000	210	3620	21056	WORKERS COMP - NONINSTRUCTIONAL	10	-	-	-
11000		3620	22010	WORKERS COMP - NONINSTRUCTIONAL	2	-	-	-
11000		3620		WORKERS COMP - NONINSTRUCTIONAL	41	45	45	-
11000	210	4210		MAGAZINES	-	100	100	-
11000		4211		PERIODICALS	-	70	70	-
11000	210	4310	13052	SUPPLIES, NONINSTRUCTIONAL	185	200	200	-

Account N	Number Organiz. A	ooount [Program Description	2014 /2015 Est. Actuals	2015 /2016	Unrestricted	Restricted
11000	210	4310	13053 SUPPLIES, NONINSTRUCTIONAL	ESt. Actuals	Budget 72	72	Restricted
11000	210	4310	20014 SUPPLIES, NONINSTRUCTIONAL	197	72 75	72 75	-
11000	210	4310	21056 SUPPLIES, NONINSTRUCTIONAL	61	300	300	-
11000	210	4310	22012 SUPPLIES, NONINSTRUCTIONAL	242	300	-	-
11000	210	4310	22012 SUPPLIES, NONINSTRUCTIONAL 22013 SUPPLIES, NONINSTRUCTIONAL	242	100	100	-
11000	210	4311		- 151	400	400	-
11000	210	4311	13052 INSTRUCTIONAL SUPPLIES			800	-
11000	210	4311	13053 INSTRUCTIONAL SUPPLIES 20011 INSTRUCTIONAL SUPPLIES	-	800 50	50 50	-
11000	210	4311		83	150	150	-
11000	210	4311	20014 INSTRUCTIONAL SUPPLIES	63	1,600	1,600	-
11000	210	4311	21056 INSTRUCTIONAL SUPPLIES	-			-
	· · · · · -		22012 INSTRUCTIONAL SUPPLIES	29	1,000	1,000	-
11000	210	4311	22013 INSTRUCTIONAL SUPPLIES	-	400	400	-
11000	210	4314	13053 VIDEO TAPES	-	500	500	-
11000	210	4315	13053 COMPUTER SOFTWARE	-	50	50	-
11000	210	4318	13052 PRINTING SUPPLIES	247	400	400	-
11000	210	4318	13053 PRINTING SUPPLIES	84	300	300	-
11000	210	4318	20014 PRINTING SUPPLIES	856	750	750	-
11000	210	4318	22011 PRINTING SUPPLIES	-	150	150	-
11000	210	4318	22012 PRINTING SUPPLIES	225	200	200	-
11000	210	4318	22013 PRINTING SUPPLIES	800	700	700	-
11000	210	5210	13052 DUES AND MEMBERSHIPS	358	400	400	-
11000	210	5210	13053 DUES AND MEMBERSHIPS	-	400	400	-
11000	210	5210	21056 DUES AND MEMBERSHIPS	-	432	432	-
11000	210	5710	03053 EMPLOYEES TRAVEL / CONFERENCE	-	2,000	2,000	-
11000	210	5710	13052 EMPLOYEES TRAVEL / CONFERENCE	387	1,000	1,000	-
11000	210	5710	20011 EMPLOYEES TRAVEL / CONFERENCE	-	1,500	1,500	-
11000	210	5710	21056 EMPLOYEES TRAVEL / CONFERENCE	-	1,500	1,500	-
11000	210	5710	22011 EMPLOYEES TRAVEL / CONFERENCE	-	1,100	1,100	-
11000	210	5710	49999 EMPLOYEES TRAVEL / CONFERENCE	-	5,000	5,000	-
11000	210	5740	13052 FIELD TRIPS	715	800	800	-
11000	210	5740	13053 FIELD TRIPS	-	200	200	-
11000	210	5910	13052 OTHER OPERATING EXPENSES	250	-	-	-
11000	210	6412	13053 EQUIPMENT - UNDER \$5,000	-	1,200	1,200	-
11000	210	6415	22012 COMPUTER EQUIPMENT	1,148	-	-	-
11495	210	2370	61900 SHORT-TERM SUBSTITUTES	797	=	-	-
11495	210	3320	61900 OASDI NONINSTRUCTIONAL	61	-	-	-
11495	210	3620	61900 WORKERS COMP - NONINSTRUCTIONAL	8	-	-	-
11972	210	2461	13052 DIRECT INSTRUCTION - OTHER STUDENTS	-	259	259	-
11972	210	2461	13053 DIRECT INSTRUCTION - OTHER STUDENTS	-	3,230	3,230	-
11972	210	2461	20014 DIRECT INSTRUCTION - OTHER STUDENTS	-	519	519	-
11972	210	2461	22012 DIRECT INSTRUCTION - OTHER STUDENTS	-	519	519	-
12427	210	5910	13052 OTHER OPERATING EXPENSES	2,930	-	-	•
			Total for Social Sciences:	31,300	58,676	58,676	_

Fund O	rganız. Acc	ount Progra	m Description	Est. Actuals	Budget	Unrestricted	Restricted
			*** LEARNING SU	JPPORT ***			
ccount N	lumber			2014 /2015	2015 /2016		
Fund O	rganiz. Acc	ountProgra	m Description	Est. Actuals	Budget	Unrestricted	Restricted
11000	211	1110 4930	3 SALARIES, REGULAR TEACHING	4,071	-	-	-
11000	211 °	1310 4930	3 CONTINUING EDUCATION (EVENING OR DAY)	276	-	-	
11000	211 3	3110 4930	3 STRS BENEFITS - INSTRUCTIONAL	24	-	-	-
11000	211 3	3310 4930	3 OASDI INSTRUCTIONAL	4	-	-	
11000	211 3	3610 4930	3 WORKERS COMP - INSTRUCTIONAL	3	-	-	
11000	211 4	4310 4999	9 SUPPLIES, NONINSTRUCTIONAL	-	200	200	
11000	211	4311 4999	9 INSTRUCTIONAL SUPPLIES	•	700	700	
11000	211	4315 4999	9 COMPUTER SOFTWARE	800	-	-	
11000	211	4318 4999	9 PRINTING SUPPLIES	-	400	400	
11000	211 4	4410 4999	9 FOOD SUPPLIES	•	1,200	1,200	,
11000	211	5710 4999	9 EMPLOYEES TRAVEL / CONFERENCE	1,592	3,000	3,000	
11000	211 8	5740 4999	9 FIELD TRIPS		800	800	
			··· · · · · · · · · · · · · ·	1,592 	•	•	
			Total for Learning Sur	oport: 6,770	6,300	6,300	

			*** TUTORING ***				
Account	Number Organiz. <i>A</i>	Account F		2014 /2015 Est. Actuals	2015 /2016 Budget	Unrestricted	Restricted
11000	212	2210	49999 DIRECT INSTRUCTION - FULL BENEFITS EMPLOYEES		55,520	55,520	-
11000	212	2220	17010 DIRECT INSTRUCTION - LIMITED BENEFITS EMPLOYEES	34,572	42,794	42,794	-
11000	212	2220	49010 DIRECT INSTRUCTION - LIMITED BENEFITS EMPLOYEES	11,973	14,812	14,812	_
11000	212	2361	49999 STUDENT WORKER SALARIES	6,319	•	-	-
11000	212	2370	49999 SHORT-TERM SUBSTITUTES	6,560	10,000	10,000	-
11000	212	2461	49999 DIRECT INSTRUCTION - OTHER STUDENTS	5,033	-	-	_
11000	212	2465	49999 DIRECT INSTRUCTION - STUDENTS SUMMER	140	-	-	-
11000	212	3210	17010 PERS BENEFITS - INSTRUCTIONAL	-	5,070	5,070	_
11000	212	3210	49010 PERS BENEFITS - INSTRUCTIONAL	-	1,755	1,755	-
11000	212	3210	49999 PERS BENEFITS - INSTRUCTIONAL	-	7,762	7,762	-
11000	212	3220	17010 PERS BENEFITS - NONINSTRUCTIONAL	1,458	-	-	-
11000	212	3220	49999 PERS BENEFITS - NONINSTRUCTIONAL	285	-	-	-
11000	212	3310	17010 OASDI INSTRUCTIONAL	-	3,274	3,274	-
11000	212	3310	49010 OASDI INSTRUCTIONAL	•	1,133	1,133	-
11000	212	3310	49999 OASDI INSTRUCTIONAL	-	1,570	1,570	-
11000	212	3320	17010 OASDI NONINSTRUCTIONAL	2,645	•	-	•
11000	212	3320	49010 OASDI NONINSTRUCTIONAL	916	-	-	-
11000	212	3320	49999 OASDI NONINSTRUCTIONAL	502	-	-	-
11000	212	3410	49999 HEALTH - INSTRUCTIONAL	-	19,053	19,053	-
11000	212	3510	17010 STATE UNEMPLOYMENT - INSTRUCTIONAL	-	21	21	-
11000	212	3510	49010 STATE UNEMPLOYMENT - INSTRUCTIONAL	-	7	7	-
11000	212	3510	49999 STATE UNEMPLOYMENT - INSTRUCTIONAL	-	33	33	-
11000	212	3520	17010 STATE UNEMPLOYMENT - NONINSTRUCTIONAL	17	-	-	-
11000	212	3520	49010 STATE UNEMPLOYMENT - NONINSTRUCTIONAL	6	-	-	-
11000	212	3520	49999 STATE UNEMPLOYMENT - NONINSTRUCTIONAL	3	-	-	-

Account N	Number			2014 /2015	2015 /2016		
Fund O	rganiz. A	ccounti	Program Description	Est. Actuals	Budget	Unrestricted	Restricted
11000	212	3610	17010 WORKERS COMP - INSTRUCTIONAL	-	468	468	-
11000	212	3610	49010 WORKERS COMP - INSTRUCTIONAL	-	162	162	-
11000	212	3610	49999 WORKERS COMP - INSTRUCTIONAL	-	716	716	-
11000	212	3620	17010 WORKERS COMP - NONINSTRUCTIONAL	336	-	•	-
11000	212	3620	49010 WORKERS COMP - NONINSTRUCTIONAL	116	-	-	-
11000	212	3620	49999 WORKERS COMP - NONINSTRUCTIONAL	175	339	339	•
11972	212	2361	49999 STUDENT WORKER SALARIES		31,000	31,000	-
			Total for Tutoring:	71,056	195,489	195,489	-

*** BASIC SKILLS ***

Account	Number			2014 /2015	2015 /2016		
Fund	Organiz.	Account F	Program Description	Est. Actuals	Budget	Unrestricted	Restricted
11495	216	2220	61900 DIRECT INSTRUCTION - LIMITED BENEFITS EMPLOYEES	68,103	62,965	62,965	-
11495	216	2361	61900 STUDENT WORKER SALARIES	-	3,400	3,400	-
11495	216	3220	61900 PERS BENEFITS - NONINSTRUCTIONAL	7,864	7,459	7,459	-
11495	216	3320	61900 OASDI NONINSTRUCTIONAL	5,210	5,077	5,077	-
11495	216	3520	61900 STATE UNEMPLOYMENT - NONINSTRUCTIONAL	34	33	33	-
11495	216	3620	61900 WORKERS COMP - NONINSTRUCTIONAL	661	726	726	-
11495	216	4110	61900 TEXTBOOKS	-	500	500	-
11495	216	4210	61900 MAGAZINES	-	500	500	-
11495	216	4310	61900 SUPPLIES, NONINSTRUCTIONAL	1,214	1,500	1,500	-
11495	216	4311	61900 INSTRUCTIONAL SUPPLIES	•	740	740	-
11495	216	5210	61900 DUES AND MEMBERSHIPS	118	100	100	-
11495	216	5710	61900 EMPLOYEES TRAVEL / CONFERENCE	8,189	5,000	5,000	-
11495	216	5740	61900 FIELD TRIPS	· •	2,000	2,000	
			Total for Basic Skills:	91,393	90,000	90,000	-

*** TITLE V - QUEST FOR SUCCESS ***

Accoun	t Number				2014 /2015	2015 /2016		
Fund	Organiz. A	Account P	rogram	Description	Est. Actuals	Budget	Unrestricted	Restricted
12432	218	1110	64952	REGULAR TEACHING	87,548	-	-	•
12432	218	1210	64952	ADMINISTRATORS & SUPERVISORS	176,482	113,126	-	113,126
12432	218	1490	64952	NONINSTRUCTIONAL SALARIES, OTHER	82,306	79,104	-	79,104
12432	218	2110	64952	SALARY CLASS ADMIN & SUPERV	69,894	15,997	-	15,997
12432	218	2210	64952	DIRECT INSTRUCTION - FULL BENEFITS EMPLOYEES	91,568	-	-	-
12432	218	2361	64952	STUDENT WORKER SALARIES	3,240	38,000	-	38,000
12432	218	2365	64952	STUDENTS - SUMMER	1,008	-	•	-
12432	218	2461	64952	DIRECT INSTRUCTION - OTHER STUDENTS	2,160	-	-	-
12432	218	3110	64952	STRS BENEFITS - INSTRUCTIONAL	30,755	15,859	-	15,859
12432	218	3220	64952	PERS BENEFITS - NONINSTRUCTIONAL	18,947	1,895	-	1,895
12432	218	3310	64952	OASDI INSTRUCTIONAL	5,014	2,787	-	2,787
12432	218	3320	64952	OASDI NONINSTRUCTIONAL	12,359	4,132	-	4,132

Account	Number			2014 /2015	2015 /2016		
Fund (Organiz. A	Account	Program Description	Est. Actuals	Budget	Unrestricted	Restricted
12432	218	3410	64952 HEALTH - INSTRUCTIONAL	66,338	19,173	•	19,173
12432	218	3420	64952 HEALTH - NONINSTRUCTIONAL	55,266	8,628	-	8,628
12432	218	3510	64952 STATE UNEMPLOYMENT - INSTRUCTIONAL	172	96	•	96
12432	218	3520	64952 STATE UNEMPLOYMENT - NONINSTRUCTIONAL	81	27	-	27
12432	218	3610	64952 WORKERS COMP - INSTRUCTIONAL	3,349	2,102	-	2,102
12432	218	3620	64952 WORKERS COMP - NONINSTRUCTIONAL	1,630	590	-	590
12432	218	4310	64952 SUPPLIES, NONINSTRUCTIONAL	3,623	1,500	-	1,500
12432	218	4311	64952 INSTRUCTIONAL SUPPLIES	1,637	3,000	-	3,000
12432	218	4313	64952 SUPPLIES FOR COMPUTERS	-	100	-	100
12432	218	4315	64952 COMPUTER SOFTWARE	-	10,000	-	10,000
12432	218	4318	64952 PRINTING SUPPLIES	732	1,000	•	1,000
12432	218	5210	64952 DUES AND MEMBERSHIPS	-	500	-	500
12432	218	5510	64952 CONSULTANT	-	31,380	-	31,380
12432	218	5631	64952 OUTSIDE WORK FOR BUILDINGS	1,603	-	-	-
12432	218	5632	64952 OUTSIDE WORK FOR EQUIPMENT	-	1,004	-	1,004
12432	218	5641	64952 CONTRACTS	4,496	20,000	-	20,000
12432	218	5710	64952 EMPLOYEES TRAVEL / CONFERENCE	3,599	10,000	-	10,000
12432	218	5980	64952 PHYSICAL EXAMS	104	•	-	-
12432	218	6412	64952 EQUIPMENT - UNDER \$5,000	7,359	-	-	-
12432	218	6413	64952 FURNITURE - OVER \$5,000	10,295	•	_	-
12432	218	6415	64952 COMPUTER EQUIPMENT	25,802	20,000	<u>-</u>	20,000
			Total for Quest For Success:	767,367	400,000		400,000

*** TITLE V - PATHWAYS *** 2014 /2015 2015 /2016

Account	Number			2014 /2015	2015 /2016		
Fund	Organiz. A	\ccountF	Program Description	Est. Actuals	Budget	Unrestricted	Restricted
12434	219	1210	17010 ACAD SALARIES REG ADMIN & SUPERV	62,963	90,916	-	90,916
12434	219	1220	17010 NONINSTRUCTIONAL, ADMINISTRATORS & SUPERVISOF	27,642	74,394	-	74,394
12434	219	1490	17010 NONINSTRUCTIONAL SALARIES, OTHER	21,624	37,885	-	37,885
12434	219	2110	17010 SALARY CLASS ADMIN & SUPERV	83,131	270,270	-	270,270
12434	219	2180	17010 FULL TIME SALARIES	59,105	138,641	-	138,641
12434	219	3110	17010 STRS BENEFITS - INSTRUCTIONAL	1,920	9,263	-	9,263
12434	219	3210	17010 PERS BENEFITS - INSTRUCTIONAL	10,665	-	-	-
12434	219	3220	17010 PERS BENEFITS - NONINSTRUCTIONAL	6,957	27,196	-	27,196
12434	219	3310	17010 OASDI INSTRUCTIONAL	7,233	1,628	-	1,628
12434	219	3320	17010 OASDI NONINSTRUCTIONAL	4,522	17,561	-	17,561
12434	219	3410	17010 HEALTH - INSTRUCTIONAL	19,926	20,958	-	20,958
12434	219	3420	17010 HEALTH - NONINSTRUCTIONAL	18,313	85,349	-	85,349
12434	219	3510	17010 STATE UNEMPLOYMENT - INSTRUCTIONAL	56	56	-	56
12434	219	3520	17010 STATE UNEMPLOYMENT - NONINSTRUCTIONAL	30	134	-	134
12434	219	3610	17010 WORKERS COMP - INSTRUCTIONAL	1,088	813	-	813
12434	219	3620	17010 WORKERS COMP - NONINSTRUCTIONAL	574	2,510	-	2,510
12434	219	4310	17010 SUPPLIES, NONINSTRUCTIONAL	74,393	-	-	•
12434	219	4311	17010 INSTRUCTIONAL SUPPLIES	4,045	93,468	-	93,468
12434	219	4313	17010 SUPPLIES FOR COMPUTERS	-	97,122	-	97,122

Account N	Number				2014 /2015	2015 /2016		
Fund O)rganiz. A	\ccount f	Program Description		Est. Actuals	Budget	Unrestricted	Restricted
12434	219	4318	17010 PRINTING SUPPLIES		97	-	-	_
12434	219	5510	17010 CONSULTANT		22,806	99,279	-	99,279
12434	219	5641	17010 CONTRACTS		1,734	-	-	-
12434	219	5710	17010 EMPLOYEES TRAVEL / CONFEREN	CE	121,382	6,120	-	6,120
12434	219	5730	17010 STUDENTS TRAVEL		9,907	· -	-	-
12434	219	5840	17010 UTILITIES: TELEPHONE		171	-	-	-
12434	219	5910	17010 OTHER OPERATING EXPENSES		35,808	-	•	-
12434	219	5980	17010 PHYSICAL EXAMS		24	-	-	-
12434	219	5990	17010 OTHER SERVICES		17	-	-	_
12434	219	6211	17010 BUILDINGS - OVER \$5,000		-	120,311	-	120,311
12434	219	6412	17010 EQUIPMENT - UNDER \$5,000		290	· -	-	· <u>-</u>
12434	219	6415	17010 COMPUTER EQUIPMENT		1,220	•	-	•
				Total for Pathways:	597,643	1,193,874		1,193,874

*** TITLE V - CEED GRANT ***

Accoun	t Number				2014 /2015	2015 /2016		
			ogram Description		Est. Actuals	Budget	Unrestricted	Restricted
12434		2180	19010 FULL TIME SALARIES		4,999	-	-	-
12434		3220	19010 PERS BENEFITS - NOM	NINSTRUCTIONAL	588	-	-	-
12434		3320	19010 OASDI NONINSTRUCT		383	-	-	-
12434		3420	19010 HEALTH - NONINSTRU	ICTIONAL	1,852	-	-	-
12434		3520	19010 STATE UNEMPLOYME		2	-	-	-
12434		3620	19010 WORKERS COMP - NO	NINSTRUCTIONAL	49	-	-	-
12435		1210	19010 ACAD SALARIES REG	ADMIN & SUPERV	106,250	76,663	-	76,663
12435		1220		ADMINISTRATORS & SUPERVISOF	-	37,631	-	37,631
12435		1490	19010 NONINSTRUCTIONAL	SALARIES, OTHER	-	85,853	-	85,853
12435	221	2110	19010 SALARY CLASS ADMIN	N & SUPERV	53,088	-	-	-
12435	221	2180	19010 FULL TIME SALARIES		31,161	106,423	-	106,423
12435	221	2210	19010 DIRECT INSTRUCTION	I - FULL BENEFITS EMPLOYEES	23,160	-	-	-
12435	221	3110	19010 STRS BENEFITS - INS	TRUCTIONAL	6,980	16,100	-	16,100
12435	221	3210	19010 PERS BENEFITS - INS	TRUCTIONAL	3,254	-	-	-
12435	221	3220	19010 PERS BENEFITS - NON	NINSTRUCTIONAL	12,059	12,608	-	12,608
12435	221	3310	19010 OASDI INSTRUCTIONA	NL	3,241	2,830	-	2,830
12435	221	3320	19010 OASDI NONINSTRUCT	IONAL	8,220	8,140	-	8,140
12435	221	3410	19010 HEALTH - INSTRUCTIO	DNAL	25,287	47,632	-	47,632
12435	221	3420	19010 HEALTH - NONINSTRU	ICTIONAL	36,774	38,106	-	38,106
12435	221	3510	19010 STATE UNEMPLOYME	NT - INSTRUCTIONAL	53	98	-	98
12435	221	3520	19010 STATE UNEMPLOYME	NT - NONINSTRUCTIONAL	54	53	-	53
12435	221	3610	19010 WORKERS COMP - IN:	STRUCTIONAL	1,030	2,133	-	2,133
12435	221	3620	19010 WORKERS COMP - NO	NINSTRUCTIONAL	1,043	1,164	-	1,164
12435	221	4110	19010 TEXTBOOKS		-	1,000	-	1,000
12435	221	4120	19010 PROFESSIONAL BOOK	(S	158	-	-	-
12435	221	4310	19010 SUPPLIES, NONINSTR	UCTIONAL	16,934	12,000	-	12,000
12435	221	4311	19010 INSTRUCTIONAL SUPI	PLIES	10,160	30,000	-	30,000
12435	221	4313	19010 SUPPLIES FOR COMP	UTERS	-	2,000	-	2,000

Account I	Number				2014 /2015	2015 /2016		
Fund C	rganiz. A	Account	Program Description		Est. Actuals	Budget	Unrestricted	Restricted
12435	221	4315	19010 COMPUTER SOFTWARE		160	5,000	-	5,000
12435	221	4318	19010 PRINTING SUPPLIES		1,957	1,000	-	1,000
12435	221	5210	19010 DUES AND MEMBERSHIPS		-	11,500	-	11,500
12435	221	5510	19010 CONSULTANT		99,051	100,000	-	100,000
12435	221	5710	19010 EMPLOYEES TRAVEL / CONFERENCE		3,686	4,000	•	4,000
12435	221	5730	19010 TRAVEL-STUDENTS		-	2,000	-	2,000
12435	221	5940	19010 POSTAGE, FREIGHT (SHIPPING IN)		-	250	-	250
12435	221	5980	19010 PHYSICAL EXAMS		24	-	-	-
12435	221	5990	19010 OTHER SERVICES		17	-	-	-
12435	221	6211	19010 BUILDINGS - OVER \$5,000		6,038	177,531	-	177,531
12435	221	6411	19010 FURNITURE - UNDER \$5,000		-	5,000	-	5,000
12435	221	6412	19010 EQUIPMENT - UNDER \$5,000		290	5,000	-	5,000
12435	221	6415	19010 COMPUTER EQUIPMENT	· 	51,438	30,000	<u>-</u>	30,000
				Total for CEED:	509,440	821,715	•	821,715

*** PERKINS ***

Account	Number		FERRINS	2014 /2015	2015 /2016		
	Organiz. A	ccount	Program Description	Est. Actuals	Budget	Unrestricted ·	Restricted
12560	223	1210	60103 ACAD SALARIES REG ADMIN & SUPERV	76,675	75,743	-	75,743
12560	223	1320	60103 SUMMER SESSION	10,325	-	-	•
12560	223	1380	60103 STAFF DEVELOPMENT	-	9,000	-	9,000
12560	223	1490	21050 NONINSTRUCTIONAL SALARIES, OTHER	3,634	-	-	-
12560	223	1490	60103 NONINSTRUCTIONAL SALARIES, OTHER	37,339	44,905	-	44,905
12560	223	2180	60103 FULL TIME SALARIES	56,156	59,511	-	59,511
12560	223	2190	60103 SALARY CLASS NONINSTR LIMBEN	5,462	-	-	-
12560	223	2370	60103 SHORT-TERM SUBSTITUTES	1,937	-	-	-
12560	223	3110	21050 STRS BENEFITS - INSTRUCTIONAL	231	-	-	-
12560	223	3110	60103 STRS BENEFITS - INSTRUCTIONAL	3,031	8,127	-	8,127
12560	223	3210	60103 PERS BENEFITS - INSTRUCTIONAL	9,025	-	-	-
12560	223	3220	60103 PERS BENEFITS - NONINSTRUCTIONAL	6,488	12,370	-	12,370
12560	223	3310	21050 OASDI INSTRUCTIONAL	69	-	-	-
12560	223	3310	60103 OASDI INSTRUCTIONAL	7,400	1,098	-	1,098
12560	223	3320	60103 OASDI NONINSTRUCTIONAL	4,745	7,988	-	7,988
12560	223	3410	21050 HEALTH - INSTRUCTIONAL	437	-	-	-
12560	223	3410	60103 HEALTH - INSTRUCTIONAL	18,417	-	-	-
12560	223	3420	60103 HEALTH - NONINSTRUCTIONAL	18,417	57,158	-	57,158
12560	223	3510	21050 STATE UNEMPLOYMENT - INSTRUCTIONAL	2	-	-	-
12560	223	3510	60103 STATE UNEMPLOYMENT - INSTRUCTIONAL	62	38	-	38
12560	223	3520	60103 STATE UNEMPLOYMENT - NONINSTRUCTIONAL	32	52	-	52
12560	223	3610	21050 WORKERS COMP - INSTRUCTIONAL	35	-	-	-
12560	223	3610	60103 WORKERS COMP - INSTRUCTIONAL	1,207	828	-	828
12560	223	3620	60103 WORKERS COMP - NONINSTRUCTIONAL	617	1,142	-	1,142
12560	223	4110	09567 TEXTBOOKS	177	-	-	-
12560	223	4311	09543 INSTRUCTIONAL SUPPLIES	8,764	-	•	-
12560	223	4311	12042 INSTRUCTIONAL SUPPLIES	2,530	-	-	-

Accoun	t Number				2014 /2015	2015 /2016		
Fund	Organiz. A	\ccount F	Program Description		Est. Actuals	Budget	Unrestricted	Restricted
12560	223	4311	13051 INSTRUCTIONAL SUPPLIES		4,347	•	-	•
12560	223	4311	21050 INSTRUCTIONAL SUPPLIES		1,967	-	-	-
12560	223	4311	60103 INSTRUCTIONAL SUPPLIES		1,604	5,000	-	5,000
12560	223	4410	13051 FOOD SUPPLIES		386	-	-	-
12560	223	4410	60103 FOOD SUPPLIES		46	-	-	•
12560	223	5210	60103 DUES AND MEMBERSHIPS		11,645	•	-	•
12560	223	5510	60103 CONSULTANT		3,160	15,000	-	15,000
12560	223	5643	60103 COMPUTER SOFTWARE		2,400	-	-	-
12560	223	5710	13051 EMPLOYEES TRAVEL / CONFERENC	E	4,227	-	-	-
12560	223	5710	60103 EMPLOYEES TRAVEL / CONFERENC	Ε	4,896	8,032	-	8,032
12560	223	6412	60103 EQUIPMENT - UNDER \$5,000		_	10,000	-	10,000
12563	223	4311	13051 INSTRUCTIONAL SUPPLIES		2,396	<u> </u>	-	<u> </u>
				Total for Perkins:	310,288	315,992		315,992

*** VICE PRESIDENT OF STUDENT SERVICES ***

	VICE PRESIDENT OF STUDENT SERVICES											
Account				2014 /2015	2015 /2016							
	Organiz. A	ccount		Est. Actuals	Budget	Unrestricted	Restricted					
11000	301	1210	64500 ACAD SALARIES REG ADMIN & SUPERV	52,176	57,208	57,208	-					
11000	301	1210	68900 ACAD SALARIES REG ADMIN & SUPERV	5,960	6,356	6,356	-					
11000	301	1210	69500 ACAD SALARIES REG ADMIN & SUPERV	5,960	6,356	6,356	-					
11000	301	1210	69700 ACAD SALARIES REG ADMIN & SUPERV	5,960	6,356	6,356	-					
11000	301	1210	71005 ACAD SALARIES REG ADMIN & SUPERV	5,960	-	-	-					
11000	301	2110	64500 SALARY CLASS ADMIN & SUPERV	55,941	59,667	59,667	-					
11000	301	2110	69500 SALARY CLASS ADMIN & SUPERV	3,291	3,510	3,510	-					
11000	301	2110	69700 SALARY CLASS ADMIN & SUPERV	6,581	7,020	7,020	-					
11000	301	3110	64500 STRS BENEFITS - INSTRUCTIONAL	4,234	6,138	6,138	-					
11000	301	3110	68900 STRS BENEFITS - INSTRUCTIONAL	529	682	682	-					
11000	301	3110	69500 STRS BENEFITS - INSTRUCTIONAL	529	682	682	-					
11000	301	3110	69700 STRS BENEFITS - INSTRUCTIONAL	529	682	682	-					
11000	301	3110	71005 STRS BENEFITS - INSTRUCTIONAL	529	-	-	-					
11000	301	3220	64500 PERS BENEFITS - NONINSTRUCTIONAL	6,585	7,069	7,069	-					
11000	301	3220	69500 PERS BENEFITS - NONINSTRUCTIONAL	387	416	416	-					
11000	301	3220	69700 PERS BENEFITS - NONINSTRUCTIONAL	775	832	832	-					
11000	301	3310	64500 OASDI INSTRUCTIONAL	692	830	830	-					
11000	301	3310	68900 OASDI INSTRUCTIONAL	86	92	92	-					
11000	301	3310	69500 OASDI INSTRUCTIONAL	86	92	92	-					
11000	301	3310	69700 OASDI INSTRUCTIONAL	86	92	92	-					
11000	301	3310	71005 OASDI INSTRUCTIONAL	86	-	-	-					
11000	301	3320	64500 OASDI NONINSTRUCTIONAL	4,288	4,565	4,565	•					
11000	301	3320	69500 OASDI NONINSTRUCTIONAL	252	269	269	-					
11000	301	3320	69700 OASDI NONINSTRUCTIONAL	504	537	537	-					
11000	301	3410	64500 HEALTH - INSTRUCTIONAL	7,382	8,628	8,628	•					
11000	301	3410	68900 HEALTH - INSTRUCTIONAL	923	959	959	•					
11000	301	3410	69500 HEALTH - INSTRUCTIONAL	923	959	959	-					
11000	301	3410	69700 HEALTH - INSTRUCTIONAL	923	959	959	-					

Account Number Fund Organiz. Account Program Description				2014 /2015 Est. Actuals	2015 /2016 Budget	Unrestricted	Restricted
11000	301		71005 HEALTH - INSTRUCTIONAL	923	Duuget	Oniestricted	Restricted
11000	301	3420	64500 HEALTH - NONINSTRUCTIONAL	15,654	16,297	16,297	_
11000	301		69500 HEALTH - NONINSTRUCTIONAL	921	959	959	_
11000	301	3420	69700 HEALTH - NONINSTRUCTIONAL	1,842	1,917	1,917	_
11000	301	3510	64500 STATE UNEMPLOYMENT - INSTRUCTIONAL	24	29	29	_
11000	301	3510	68900 STATE UNEMPLOYMENT - INSTRUCTIONAL	3	3	3	-
11000	301	3510	69500 STATE UNEMPLOYMENT - INSTRUCTIONAL	3	3	3	-
11000	301	3510	69700 STATE UNEMPLOYMENT - INSTRUCTIONAL	3	3	3	-
11000	301	3510	71005 STATE UNEMPLOYMENT - INSTRUCTIONAL	3	-		_
11000	301	3520	64500 STATE UNEMPLOYMENT - NONINSTRUCTIONAL	28	30	30	-
11000	301	3520	69500 STATE UNEMPLOYMENT - NONINSTRUCTIONAL	2	2	2	_
11000	301	3520	69700 STATE UNEMPLOYMENT - NONINSTRUCTIONAL	3	4	4	-
11000	301	3610	64500 WORKERS COMP - INSTRUCTIONAL	463	626	626	-
11000	301	3610	68900 WORKERS COMP - INSTRUCTIONAL	58	70	70	_
11000	301	3610	69500 WORKERS COMP - INSTRUCTIONAL	58	70	70	_
11000	301	3610	69700 WORKERS COMP - INSTRUCTIONAL	58	70	70	-
11000	301	3610	71005 WORKERS COMP - INSTRUCTIONAL	58	-	-	-
11000	301	3620	64500 WORKERS COMP - NONINSTRUCTIONAL	543	652	652	_
11000	301	3620	69500 WORKERS COMP - NONINSTRUCTIONAL	32	38	38	-
11000	301	3620	69700 WORKERS COMP - NONINSTRUCTIONAL	64	77	77	-
11000	301	4120	64500 PROFESSIONAL BOOKS	272	500	500	-
11000	301	4310	64500 SUPPLIES, NONINSTRUCTIONAL	1,255	2,000	2,000	-
11000	301	4315	64500 COMPUTER SOFTWARE	108	200	200	-
11000	301	4316	64500 GAS, OIL	88	-	-	-
11000	301	4318	64500 PRINTING SUPPLIES	984	2,000	2,000	-
11000	301	4410	64500 FOOD SUPPLIES	399	500	500	-
11000	301	5210	64500 DUES AND MEMBERSHIPS	-	750	750	-
11000	301	5632	64500 OUTSIDE WORK FOR EQUIPMENT	-	1,000	1,000	-
11000	301	5641	64500 CONTRACTS	11,279	8,000	8,000	-
11000	301	5642	64500 COMPUTER LICENSE FEES	955	1,000	1,000	-
11000	301	5710	64500 EMPLOYEES TRAVEL / CONFERENCE	2,679	2,000	2,000	-
11000	301	5810	64500 UTILITIES: WATER	1,105	1,500	1,500	-
11000	301	6411	64500 FURNITURE - UNDER \$5,000	-	500	500	-
11000	301	6412	64500 EQUIPMENT - UNDER \$5,000	1,708	500	500	-
11508	301	4310	64500 SUPPLIES, NONINSTRUCTIONAL	-	1,100	1,100	-
11508	301	4318	64500 PRINTING SUPPLIES	-	1,000	1,000	-
11508	301	4410	64500 FOOD SUPPLIES	-	5,000	5,000	-
11508	301	5641	64500 CONTRACTS	-	3,100	3,100	
			Total for Vice President of Student Services:	213,732	232,456	232,456	_

*** COUNSELING ***

Account Number					2014 /2015	2015 /2016		
	Fund C)rganiz. A	ccountf	Program Description	Est. Actuals	Budget	Unrestricted	Restricted
	11000	302	1210	63100 ACAD SALARIES REG ADMIN & SUPERV	61,316	113,198	113,198	-
	11000	302	1220	63100 NONINSTRUCTIONAL ADMINISTRATORS & SUPERVISOR	47 760	_	_	_

Account			.	2014 /2015	2015 /2016		
	Organiz. A			Est. Actuals	Budget	Unrestricted	Restricted
11000	302	1330	63100 EXTENDED DAY (OVERLOAD)	27,460	-	-	-
11000	302	2180	63100 FULL TIME SALARIES	76,706	149,478	149,478	-
11000	302	2180	71005 FULL TIME SALARIES	1,031	1,045	1,045	-
11000	302	2361	63100 STUDENT WORKER SALARIES	3,401	-	-	-
11000	302	2370	63100 SHORT TERM SALARIES	4,601	•		-
11000	302	3110	63100 STRS BENEFITS - INSTRUCTIONAL	11,930	12,146	12,146	-
11000	302	3220	63100 PERS BENEFITS - NONINSTRUCTIONAL	9,290	13,845	13,845	-
11000	302	3220	71005 PERS BENEFITS - NONINSTRUCTIONAL	121	124	124	-
11000	302	3310	63100 OASDI INSTRUCTIONAL	2,176	1,641	1,641	-
11000	302	3320	63100 OASDI NONINSTRUCTIONAL	6,338	8,940	8,940	-
11000	302	3320	71005 OASDI NONINSTRUCTIONAL	78	80	80	-
11000	302	3410	63100 HEALTH - INSTRUCTIONAL	20,927	17,195	17,195	-
11000	302	3420	63100 HEALTH - NONINSTRUCTIONAL	25,847	60,016	60,016	•
11000	302	3420	71005 HEALTH - NONINSTRUCTIONAL	368	381	381	-
11000	302	3510	63100 STATE UNEMPLOYMENT - INSTRUCTIONAL	69	57	57	-
11000	302	3520	63100 STATE UNEMPLOYMENT - NONINSTRUCTIONAL	41	58	58	-
11000	302	3520	71005 STATE UNEMPLOYMENT - NONINSTRUCTIONAL	-	1	1	-
11000	302	3610	63100 WORKERS COMP - INSTRUCTIONAL	1,332	1,238	1,238	-
11000	302	3620	63100 WORKERS COMP - NONINSTRUCTIONAL	834	1,278	1,278	-
11000	302	3620	71005 WORKERS COMP - NONINSTRUCTIONAL	10	11	11	-
11000	302	4310	63100 SUPPLIES, NONINSTRUCTIONAL	4,426	4,000	4,000	-
11000	302	4316	63100 GAS, OIL	295	129	129	-
11000	302	4318	63100 PRINTING SUPPLIES	565	4,000	4,000	-
11000	302	4318	64500 PRINTING SUPPLIES	2,893	· <u>-</u>	· <u>-</u>	-
11000	302	4410	63100 FOOD SUPPLIES	94	-	-	-
11000	302	5210	63100 DUES AND MEMBERSHIPS	150	500	500	_
11000	302	5505	63100 IN HOUSE TRAINING / CONFERENCES	414	-	-	-
11000	302	5512	63100 GRANT WRITING EXPENDITURES	7,140	-	_	-
11000	302	5641	63100 CONTRACTS	4,871	5,000	5,000	_
11000	302	5642	63100 COMPUTER LICENSE FEES	9,120	7,000	7,000	-
11000	302	5643	63100 COMPUTER SOFTWARE	•	10,000	10,000	-
11000	302	5710	63100 EMPLOYEES TRAVEL / CONFERENCE	2,858	2,000	2,000	-
11000	302	5940	63100 POSTAGE, FREIGHT (SHIPPING IN)	_,,	100	100	_
11000	302	6412	63100 EQUIPMENT - UNDER \$5,000	161	1,000	1,000	-
11000	302	6415	63100 COMPUTER EQUIPMENT	-	1,000	1,000	_
		0.10	orio com cratago man	······································	1,000	1,000	
			Total for Counseling:	334,623	415,461	415,461	-

*** EOPS ***

Account N	Number			2014 /2015	2015 /2016		
Fund C	Organiz. A	Accounti	Program Description	Est. Actuals	Budget	Unrestricted	Restricted
11000	303	1210	64300 ACAD SALARIES REG ADMIN & SUPERV	58,007	59,437	59,437	-
11000	303	3210	64300 PERS BENEFITS - INSTRUCTIONAL	6,828	7,041	7,041	-
11000	303	3310	64300 OASDI INSTRUCTIONAL	4,437	862	862	-
11000	303	3410	64300 HEALTH - INSTRUCTIONAL	9,018	9,526	9,526	-
11000	303	3510	64300 STATE UNEMPLOYMENT - INSTRUCTIONAL	29	30	30	_

Account N Fund O		ccount F	Program Description	2014 /2015 Est. Actuals	2015 /2016 Budget	Unrestricted	Restricted
11000	303	3610	64300 WORKERS COMP - INSTRUCTIONAL	560	650	650	-
12000	303	1220	64300 NONINSTRUCTIONAL, ADMINISTRATORS & SUPERVISOR		59,438	-	59,438
12000	303	1330	64300 EXTENDED DAY (OVERLOAD)	36,984	43,648	-	43,648
12000	303	2180 2190 2361	64300 FULL TIME SALARIES	24,273 8,512 5,141 1,176 1,178	35,064	_	35,064
12000	303		64300 SALARY CLASS NONINSTR LIMBEN			-	-
12000	303		64300 STUDENT WORKER SALARIES		3,000	_	3,000
12000	303	2365	5 64300 SUMMER STUDENT SALARIES 0 64300 SHORT TERM SALARIES 0 64300 STRS BENEFITS - INSTRUCTIONAL 0 64300 PERS BENEFITS - INSTRUCTIONAL		800	_	800
12000	303	2370			-	-	-
12000	303	3110		3,263	4,683	-	4,683
12000	303	3210		6,828 2,921	7,041 4,154	-	7,041 4,154
12000	303	3220				-	
	3310		4,974	1,495	_	1,495	
12000	303	3320	64300 OASDI NONINSTRUCTIONAL	2,601	2,682	-	2,682
12000	303	3410	64300 HEALTH - INSTRUCTIONAL	9,018	9,526	-	9,526
12000	303	3420	64300 HEALTH - NONINSTRUCTIONAL	13,324	19,053	_	19,053
12000	303	3510	64300 STATE UNEMPLOYMENT - INSTRUCTIONAL	47	52	_	52
12000	303	3520	64300 STATE UNEMPLOYMENT - NONINSTRUCTIONAL	17	18	_	18
12000	303	3610	64300 WORKERS COMP - INSTRUCTIONAL	919	1,127	-	1,127
12000	303	3620	64300 WORKERS COMP - NONINSTRUCTIONAL	391	424	_	424
12000	303	4310	64300 SUPPLIES, NONINSTRUCTIONAL	303	-	-	-
12000	303	5510	64300 CONSULTANT	-	400	_	400
12000	303	5710	64300 EMPLOYEES TRAVEL / CONFERENCE	2,923	1,000	-	1,000
12000	303	5980 5990	64300 PHYSICAL EXAMS 64300 OTHER OPERATING EXPENSES	24 19 1,108 25,146 - 5,999 7,668 5,752	85,271 - 40,000 2,645 - -	- - - - - - -	85,271 - 40,000 2,645 - -
12000	303						
12478	303	4110	64300 TEXTBOOKS				
12478	303	7601					
12480	303	7510					
12481	303	7601					
12483	303	7601	64300 OTHER STUDENT AID				
12484	303	2180	2180 64300 FULL TIME SALARIES				
12484	303	3220	64300 PERS BENEFITS - NONINSTRUCTIONAL	677	-	-	-
12484	303	3320	64300 OASDI NONINSTRUCTIONAL	441	-	-	-
12484	303	3420	64300 HEALTH - NONINSTRUCTIONAL	3,035	-	-	-
12484	303	3520	64300 STATE UNEMPLOYMENT - NONINSTRUCTIONAL	3	-	-	-
12484	303	3620	64300 WORKERS COMP - NONINSTRUCTIONAL	56	-	-	-
12484	303	4310	64300 SUPPLIES, NONINSTRUCTIONAL	5,308	1,500	-	1,500
12484	303	4318	64300 PRINTING SUPPLIES	14	675	•	675
12484	303	4410	64300 FOOD SUPPLIES	66	600	-	600
12484	303	5980	64300 PHYSICAL EXAMS	24	-	-	-
12484	303	5990	64300 OTHER OPERATING EXPENSES	19	-	-	-
12486	303	5710	64300 EMPLOYEES TRAVEL / CONFERENCE	86	•	•	-
			Total for EOPS:	317,124	401.842	77,546	324,296

	Number Organiz.	Account F	Program	Description	2014 /2015 Est. Actuals	2015 /2016 Budget	Unrestricted	Restricted
A	Manakan			*** MATRICULATION	***			
	Number		3	Description	2014 /2015	2015 /2016	114-7-41	D - 4-2-4-4
11000	Organiz. A			Description	Est. Actuals	Budget	Unrestricted	Restricted
11000	304 304	2361 3620		STUDENT WORKER SALARIES	660	-	-	-
12000	304 304	1210		WORKERS COMP - NONINSTRUCTIONAL	6	-	-	-
				ACAD SALARIES REG ADMIN & SUPERV	87,186	88,000	-	88,000
12000	304	1220	03200 1	NONINSTRUCTIONAL, ADMINISTRATORS & SUPERVISOF		329,631	-	329,631
12000	304	1330		EXTENDED DAY (OVERLOAD)	176,118	111,272	-	111,272
12000	304	2180		FULL TIME SALARIES	113,646	191,415	-	191,415
12000	304	2190		SALARY CLASS NONINSTR LIMBEN	10,265	23,461	-	23,461
12000	304	2361		STUDENT WORKER SALARIES	216	-	-	
12000	304	2361		STUDENT WORKER SALARIES	2,572	11,000	-	11,000
12000	304	2361		STUDENT WORKER SALARIES	244	-	-	-
12000	304	2380		OVERTIME SALARIES	14,684	-	-	-
12000	304	3110		STRS BENEFITS - INSTRUCTIONAL	21,838	23,061	-	23,061
12000	304	3210		PERS BENEFITS - INSTRUCTIONAL	11,798	24,014	-	24,014
12000	304	3220		PERS BENEFITS - NONINSTRUCTIONAL	16,231	25,456	-	25,456
12000	304	3310		DASDI INSTRUCTIONAL	14,560	7,000	-	7,000
12000	304	3320		DASDI NONINSTRUCTIONAL	10,590	17,280	-	17,280
12000	304	3320		OASDI NONINSTRUCTIONAL	19	-	-	-
12000	304	3410	63200 I	HEALTH - INSTRUCTIONAL	46,265	81,927	-	81,927
12000	304	3420	63200 I	HEALTH - NONINSTRUCTIONAL	49,000	94,312	-	94,312
12000	304	3510	63200	STATE UNEMPLOYMENT - INSTRUCTIONAL	195	241	-	241
12000	304	3520		STATE UNEMPLOYMENT - NONINSTRUCTIONAL	69	113	-	113
12000	304	3610	63200 N	WORKERS COMP - INSTRUCTIONAL	3,785	5,278	-	5,278
12000	304	3620	63100 N	WORKERS COMP - NONINSTRUCTIONAL	2	-	-	-
12000	304	3620	63200 V	WORKERS COMP - NONINSTRUCTIONAL	1,360	2,470	-	2,470
12000	304	3620	64951 \	WORKERS COMP - NONINSTRUCTIONAL	2	-	-	-
12000	304	4110	63200	TEXTBOOKS	23,461	2,519	-	2,519
12000	304	4310	63100 \$	SUPPLIES, NONINSTRUCTIONAL	2,322	· -	-	•
12000	304	4310	63200 \$	SUPPLIES, NONINSTRUCTIONAL	-	3,000	-	3,000
12000	304	4410	63200 F	FOOD SUPPLIES	247	· <u>-</u>	-	•
12000	304	5510	63200 (CONSULTANT	2,861	-	-	-
12000	304	5641		CONTRACTS	30,132	-	-	_
12000	304	5710	63200 E	EMPLOYEES TRAVEL / CONFERENCE	1,001	1,500	-	1,500
12000	304	5730		STUDENTS TRAVEL / CONFERENCE	270	-	_	.,
12000	304	5970		ADVERTISING	2,077	-	_	-
12000	304	5980		PHYSICAL EXAMS	144	-	-	-
12000	304	5990		OTHER OPERATING EXPENSES	157	214	_	214
12000	304	6415		COMPUTER EQUIPMENT	4,610	-	_	داع -
12000	304	6415		COMPUTER EQUIPMENT	3,175	2,000	_	2,000
12485	304	2180		FULL TIME SALARIES	538	3,340	-	2,000 3,340
12485	304	3220		PERS BENEFITS - NONINSTRUCTIONAL	229	- -	-	J ₁ 340
12485	304	3320		DASDI NONINSTRUCTIONAL	149	<u>-</u>	<u>-</u>	- -
12485	304	3420		HEALTH - NONINSTRUCTIONAL	792	-	-	-
12485	304	3520		STATE UNEMPLOYMENT - NONINSTRUCTIONAL	192	-	-	•
12400	3U 4	3320	03200 3	STATE UNEWIFLUTWENT - NUMINSTRUCTIONAL	1	-	-	-

Account I	Number			2014 /2015	2015 /2016		
Fund C	Organiz. A	Account	Program Description	Est. Actuals	Budget	Unrestricted	Restricted
12485	304	3620	06320 WORKERS COMP - NONINSTRUCTIONAL	19	•	-	•
12485	304	5641	63200 CONTRACTS	4,496	26,000	•	26,000
			Total for Matriculation:	779.776	1.074.504	-	1.074.504

*** CARE PROGRAM ***

Account	Number					2014 /2015	2015 /2016		
Fund	Organiz. A	Account	rogram	Description		Est. Actuals	Budget	Unrestricted	Restricted
12000	305	4316	64301	GAS, OIL		-	100	-	100
12000	305	5730	64301	STUDENTS TRAVEL / CONFEREN	ICE	-	1,138	-	1,138
12000	305	7601	64301	OTHER STUDENT AID		11,200	15,682	-	15,682
12480	305	7601	64301	OTHER STUDENT AID		-	11,576	-	11,576
12481	305	7601	64301	OTHER STUDENT AID		12,083	7,000	-	7,000
12483	305	7601	64301	OTHER STUDENT AID		55	3,500	-	3,500
								·	
					Total for CARE Program:	23,338	38,996	-	38,996

*** GED / LEARNING SKILLS PROGRAM *** 2014 /2015

Account	Number			2014 /2015	2015 /2016		
-	Organiz. A	ccount		Est. Actuals	Budget	Unrestricted	Restricted
11000	306	1220	49306 NONINSTRUCTIONAL, ADMINISTRATORS & SUPERVISOR	4,025	19,635	19,635	-
11000	306	1220	63200 NONINSTRUCTIONAL, ADMINISTRATORS & SUPERVISOF	6,038	-	-	-
11000	306	2180	49306 FULL TIME SALARIES	33,105	42,588	42,588	-
11000	306	2190	49306 SALARY CLASS NONINSTR LIMBEN	21,379	16,413	16,413	-
11000	306	2370	49306 SHORT-TERM SUBSTITUTES	10,599	8,000	8,000	-
11000	306	3110	49306 STRS BENEFITS - INSTRUCTIONAL	357	2,107	2,107	-
11000	306	3110	63200 STRS BENEFITS - INSTRUCTIONAL	536	•	-	-
11000	306	3220	49306 PERS BENEFITS - NONINSTRUCTIONAL	6,326	8,261	8,261	•
11000	306	3310	49306 OASDI INSTRUCTIONAL	58	285	285	-
11000	306	3310	63200 OASDI INSTRUCTIONAL	88	•	<u></u>	-
11000	306	3320	49306 OASDI NONINSTRUCTIONAL	4,982	5,334	5,334	-
11000	306	3410	49306 HEALTH - INSTRUCTIONAL	823	3,811	3,811	-
11000	306	3410	63200 HEALTH - INSTRUCTIONAL	1,235	-	-	-
11000	306	3420	49306 HEALTH - NONINSTRUCTIONAL	14,775	19,053	19,053	-
11000	306	3510	49306 STATE UNEMPLOYMENT - INSTRUCTIONAL	2	10	10	-
11000	306	3510	63200 STATE UNEMPLOYMENT - INSTRUCTIONAL	3	-	-	-
11000	306	3520	49306 STATE UNEMPLOYMENT - NONINSTRUCTIONAL	33	35	35	-
11000	306	3610	49306 WORKERS COMP - INSTRUCTIONAL	39	215	215	-
11000	306	3610	63200 WORKERS COMP - INSTRUCTIONAL	59	-	-	-
11000	306	3620	49306 WORKERS COMP - NONINSTRUCTIONAL	632	762	762	-
11000	306	4310	49306 SUPPLIES, NONINSTRUCTIONAL	21,396	18,516	18,516	-
11000	306	4310	68900 SUPPLIES, NONINSTRUCTIONAL	240	-	-	-
11000	306	4311	49306 INSTRUCTIONAL SUPPLIES	168	-	-	-

Account N	Number			2014 /2015	2015 /2016		
Fund O	<u>)rganiz. A</u>	Account F	Program Description	Est. Actuals	Budget	Unrestricted	Restricted
11000	306	5710	49306 EMPLOYEES TRAVEL / CONFERENCE	882	1,000	1,000	-
11000	306	5940	49306 POSTAGE, FREIGHT (SHIPPING IN)	601		-	-
			Total for GED / Learning Skills Program:	128,381	146,025	146,025_	

*** CalWORKS / TANF ***

Account	Number			2014 /2015	2015 /2016		
Fund (Organiz. A	ccount	Program Description	Est. Actuals	Budget	Unrestricted	Restricted
12000	309	2361	64992 STUDENT WORKER SALARIES	2,151	•	•	-
12000	309	2365	64992 SUMMER STUDENT SALARIES	629	-	-	-
12000	309	3620	64992 WORKERS COMP - NONINSTRUCTIONAL	27	-	•	-
12599	309	2190	64992 SALARY CLASS NONINSTR LIMBEN	2,325	10,627	-	10,627
12599	309	2361	64992 STUDENT WORKER SALARIES	267	-	-	-
12599	309	2370	64992 SHORT TERM SALARIES	13,070	-	•	-
12599	309	3220	64992 PERS BENEFITS - NONINSTRUCTIONAL	-	1,259	-	1,259
12599	309	3320	64992 OASDI NONINSTRUCTIONAL	1,178	813	•	813
12599	309	3520	64992 STATE UNEMPLOYMENT - NONINSTRUCTIONAL	8	5	-	5
12599	309	3620	64992 WORKERS COMP - NONINSTRUCTIONAL	152	116	-	116
12599	309	4310	64992 SUPPLIES, NONINSTRUCTIONAL	5,117	2,200	-	2,200
12599	309	4311	64992 INSTRUCTIONAL SUPPLIES	1,210	-	-	-
12599	309	4318	64992 PRINTING SUPPLIES	2,239	1,900	•	1,900
12599	309	4410	64992 FOOD SUPPLIES	302	-	-	-
12599	309	5510	64992 CONSULTANT	-	600	-	600
12599	309	5710	64992 EMPLOYEES TRAVEL / CONFERENCE	1,669	3,577	-	3,577
12599	309	5730	64992 STUDENTS TRAVEL / CONFERENCE	-	1,000	-	1,000
12599	309	6415	64992 COMPUTER EQUIPMENT	288	500	=	500
12599	309	7601	64992 OTHER STUDENT AID	2,926	5,418	-	5,418
12600	309	1220	64992 ADMINISTRATORS & SUPERVISORS, OTHER	46,531	50,357	-	50,357
12600	309	2190	64992 SALARY CLASS NONINSTR LIMBEN	1,770	10,628	•	10,628
12600	309	2361	64992 STUDENT WORKER SALARIES	63,727	-	-	-
12600	309	2365	64992 SUMMER STUDENT SALARIES	4,331	-	-	-
12600	309	2370	64992 SHORT TERM SALARIES	5,034	-	-	-
12600	309	3110	64992 STRS BENEFITS - INSTRUCTIONAL	4,132	5,403	•	5,403
12600	309	3220	64992 PERS BENEFITS - NONINSTRUCTIONAL	-	1,259	-	1,259
12600	309	3310	64992 OASDI INSTRUCTIONAL	675	730	-	730
12600	309	3320	64992 OASDI NONINSTRUCTIONAL	520	813	-	813
12600	309	3410	64992 HEALTH - INSTRUCTIONAL	9,208	9,526	-	9,526
12600	309	3510	64992 STATE UNEMPLOYMENT - INSTRUCTIONAL	23	25	-	25
12600	309	3520	64992 STATE UNEMPLOYMENT - NONINSTRUCTIONAL	3	5	-	5
12600	309	3610	64992 WORKERS COMP - INSTRUCTIONAL	452	551	-	551
12600	309	3620	64992 WORKERS COMP - NONINSTRUCTIONAL	727	103	-	103
12601	309	2361	64992 STUDENT WORKER SALARIES	8,362	43,170	•	43,170
12601	309	3320	64992 OASDI NONINSTRUCTIONAL	-	3,483	-	3,483

Account	Number			2014 /2015	2015 /2016		
Fund (Organiz. A	ccountl	Program Description	Est. Actuals	Budget	Unrestricted	Restricted
12601	309	3520	64992 STATE UNEMPLOYMENT - NONINSTRUCTIONAL	-	22	-	22
12601	309	3620	64992 WORKERS COMP - NONINSTRUCTIONAL	81	475		475
			Total for CalWORKS / TANF Program:	179.134	154.565	-	154.565

*** STUDENT SUPPORT SERVICES *** 2014 /2015 2015 /2016

Account I	Number		STUDENT SUPPORT SER	2014 /2015	2015 /2016		
Fund C	Organiz. A	ccount	Program Description	Est. Actuals	Budget	Unrestricted	Restricted
11000	311	1210	64200 ACAD SALARIES REG ADMIN & SUPERV	16,919	26,617	26,617	-
11000	311	1220	64200 NONINSTRUCTIONAL, ADMINISTRATORS & SUPERVISOR	121,337	105,126	105,126	-
11000	311	2220	61900 DIRECT INSTRUCTION - LIMITED BENEFITS EMPLOYEES	19,929	20,229	20,229	-
11000	311	3110	64200 STRS BENEFITS - INSTRUCTIONAL	12,277	14,136	14,136	-
11000	311	3220	61900 PERS BENEFITS - NONINSTRUCTIONAL	2,344	2,068	2,068	-
11000	311	3310	64200 OASDI INSTRUCTIONAL	2,002	1,910	1,910	-
11000	311	3320	61900 OASDI NONINSTRUCTIONAL	1,525	1,611	1,611	-
11000	311	3410	64200 HEALTH - INSTRUCTIONAL	24,348	23,178	23,178	-
11000	311	3510	64200 STATE UNEMPLOYMENT - INSTRUCTIONAL	69	66	66	-
11000	311	3520	61900 STATE UNEMPLOYMENT - NONINSTRUCTIONAL	10	397	397	-
11000	311	3610	64200 WORKERS COMP - INSTRUCTIONAL	1,341	1,440	1,440	-
11000	311	3620	61900 WORKERS COMP - NONINSTRUCTIONAL	193	245	245	-
11000	311	5980	64200 PHYSICAL EXAMS	14	-	-	-
11000	311	5990	64200 OTHER SERVICES	22	-	-	-
11972	311	1210	64200 ACAD SALARIES REG ADMIN & SUPERV	-	10,929	10,929	-
12000	311	1210	64200 ACAD SALARIES REG ADMIN & SUPERV	62,374	62,106	-	62,106
12000	311	1220	64200 NONINSTRUCTIONAL, ADMINISTRATORS & SUPERVISOR	25,268	78,294	-	78,294
12000	311	2180	64200 SALARY CLASS REG NONINSTRUCTIONAL	15,982	24,000	-	24,000
12000	311	2190	64200 SALARY CLASS NONINSTR LIMBEN	11,775	18,348	-	18,348
12000	311	2220	64200 DIRECT INSTRUCTION - LIMITED BENEFITS EMPLOYEES	23,872	23,146	-	23,146
12000	311	2370	64200 SHORT TERM SALARIES	7,566	12,950	-	12,950
12000	311	3110	64200 STRS BENEFITS - INSTRUCTIONAL	5,750	15,065	-	15,065
12000	311	3220	64200 PERS BENEFITS - NONINSTRUCTIONAL	4,578	9,293	-	9,293
12000	311	3310	64200 OASDI INSTRUCTIONAL	933	2,036	-	2,036
12000	311	3320	64200 OASDI NONINSTRUCTIONAL	4,528	6,001	-	6,001
12000	311	3410	64200 HEALTH - INSTRUCTIONAL	13,777	30,484	-	30,484
12000	311	3420	64200 HEALTH - NONINSTRUCTIONAL	6,122	-	-	•
12000	311	3510	64200 STATE UNEMPLOYMENT - INSTRUCTIONAL	32	70	-	70
12000	311	3520	64200 STATE UNEMPLOYMENT - NONINSTRUCTIONAL	29	39	-	39
12000	311	3610	64200 WORKERS COMP - INSTRUCTIONAL	625	1,535	-	1,535
12000	311	3620	64200 WORKERS COMP - NONINSTRUCTIONAL	565	858	-	858
12000	311	4310	64200 SUPPLIES, NONINSTRUCTIONAL	17,662	2,000	-	2,000
12000	311	4311	64200 INSTRUCTIONAL SUPPLIES	62	200	-	200
12000	311	4318	64200 PRINTING SUPPLIES	1,205	1,400	-	1,400
12000	311	5505	64200 IN HOUSE TRAINING / CONFERENCES	519	-	-	-
12000	311	5641	64200 CONTRACTS	25,848	2,000	-	2,000
12000	311	5642	64200 COMPUTER LICENSE FEES	1,500	4,000	-	4,000
12000	311	5710	64200 EMPLOYEES TRAVEL / CONFERENCE	7,839	3,990	-	3,990

Account	Number			2014 /2015	2015 /2016		
Fund (Organiz. A	\ccount f	Program Description	Est. Actuals	Budget	Unrestricted	Restricted
12000	311	5940	64200 POSTAGE, FREIGHT (SHIPPING IN)	-	50	-	50
12000	311	5980	64200 PHYSICAL EXAMS	34	-	-	-
12000	311	5990	64200 OTHER OPERATING EXPENSES	75	40	-	40
12000	311	6415	64200 COMPUTER EQUIPMENT	418	348	-	348
			Total for Student Support Services:	441,268	506,205	207,952	298,253

882,536

*** TRANSFER CENTER ***

Account N	Number			2014 /2015	2015 /2016		
Fund O	rganiz. A	ccountP	rogram Description	Est. Actuals	Budget	Unrestricted	Restricted
11000	313	1220	63300 NONINSTRUCTIONAL, ADMINISTRATORS & SUPERVISOR	F 27,846	-	-	-
11000	313	3110	63300 STRS BENEFITS - INSTRUCTIONAL	2,473	-	-	-
11000	313	3310	63300 OASDI INSTRUCTIONAL	404	-	-	-
11000	313	3410	63300 HEALTH - INSTRUCTIONAL	5,093	-	-	-
11000	313	3510	63300 STATE UNEMPLOYMENT - INSTRUCTIONAL	14	-	-	•
11000	313	3610	63300 WORKERS COMP - INSTRUCTIONAL	270	-	-	-
11000	313	5642	63300 COMPUTER LICENSE FEES	1,800	2,918	2,918	-
11000	313	5710	63300 EMPLOYEES TRAVEL / CONFERENCE	-	1,600	1,600	-
11000	313	5710	63300 EMPLOYEES TRAVEL / CONFERENCE	2,199	1,600	1,600	-
11510	313	1220	63300 NONINSTRUCTIONAL, ADMINISTRATORS & SUPERVISO	F 27,846	52,212	52,212	-
11510	313	3110	63300 STRS BENEFITS - INSTRUCTIONAL	2,473	5,603	5,603	-
11510	313	3310	63300 OASDI INSTRUCTIONAL	404	757	757	-
11510	313	3410	63300 HEALTH - INSTRUCTIONAL	4,116	9,527	9,527	-
11510	313	3510	63300 STATE UNEMPLOYMENT - INSTRUCTIONAL	14	27	27	-
11510	313	3610	63300 WORKERS COMP - INSTRUCTIONAL	270	571	571	-
11510	313	5710	63300 EMPLOYEES TRAVEL / CONFERENCE	2,329	-	-	
			Total for Transfer Center:	77,551	74,815	74,815	

*** CECY GRANT ***

Account	Number			2014 /2015	2015 /2016		
Fund	Organiz. A	ccounti	Program Description	Est. Actuals	Budget	Unrestricted	Restricted
12417	314	4310	64991 SUPPLIES, NONINSTRUCTIONAL	7,381	-	•	-
12417	314	4410	64991 FOOD SUPPLIES	870	500	-	500
12417	314	5710	64991 EMPLOYEES TRAVEL / CONFERENCE	-	1,500	-	1,500
12417	314	5730	64991 STUDENTS TRAVEL / CONFERENCE	-	2,000	-	2,000
12417	314	5740	64991 FIELD TRIPS	137	1,000	•	1,000
			Total for CECY (Frant: 8,388	5,000	-	5,000

Account				2014 /2015	2015 /2016		
Fund	Organiz. A	ccount		Est. Actuals	Budget	Unrestricted	Restricted
Account	Number		*** TRIO GRA	2014 /2015	2015 /2016		
	Organiz. A	ccount	Program Description	Est. Actuals	Budget	Unrestricted	Restricted
12000	340	1210	64951 ACAD SALARIES REG ADMIN & SUPERV	100,831	86,981	-	86,981
12000	340	1330	64951 EXTENDED DAY (OVERLOAD)	15,774	-	-	-
12000	340	2180	64951 FULL TIME SALARIES	23,835	-	-	_
12000	340	2190	64951 SALARY CLASS NONINSTR LIMBEN	1,821	42,511		42,511
12000	340	2361	63100 STUDENT WORKER SALARIES	1,980	-	-	-
12000	340	2361	64951 STUDENT WORKER SALARIES	4,515	15,000	-	15,000
12000	340	2365	64951 STUDENTS - SUMMER	731	-	<u>-</u>	-
12000	340	3210	64951 PERS BENEFITS - INSTRUCTIONAL	11,869	10,305	-	10,305
12000	340	3220	64951 PERS BENEFITS - NONINSTRUCTIONAL	1,200	5,036	-	5,036
12000	340	3310	64951 OASDI INSTRUCTIONAL	8,923	1,261	•	1,261
12000	340	3320	64951 OASDI NONINSTRUCTIONAL	1,961	3,252	-	3,252
12000	340	3410	64951 HEALTH - INSTRUCTIONAL	16,575	19,053	-	19,053
12000	340	3420	64951 HEALTH - NONINSTRUCTIONAL	4,065	-	-	-
12000	340	3510	64951 STATE UNEMPLOYMENT - INSTRUCTIONAL	58	43	•	43
12000	340	3520	64951 STATE UNEMPLOYMENT - NONINSTRUCTIONAL	13	21	-	21
12000	340	3610	64951 WORKERS COMP - INSTRUCTIONAL	1,128	951	-	951
12000	340	3620	63100 WORKERS COMP - NONINSTRUCTIONAL	19	-	•	-
12000	340	3620	64951 WORKERS COMP - NONINSTRUCTIONAL	300	629	-	629
12000	340	4310	64951 SUPPLIES, NONINSTRUCTIONAL	1,230	4,311	•	4,311
12000	340	4311	64951 SUPPLIES, INSTRUCTIONAL	1,395	2,500	-	2,500
12000	340	4318	64951 PRINTING SUPPLIES	335	2,000	-	2,000
12000	340	4410	64951 FOOD SUPPLIES	587	3,000	•	3,000
12000	340	5641	64951 CONTRACTS	359	-	•	-
12000	340	5710	64951 EMPLOYEES TRAVEL / CONFERENCE	1,440	9,000	-	9,000
12000	340	5730	64951 STUDENTS TRAVEL / CONFERENCE	1,872	7,000	-	7,000
12000	340	5740	64951 FIELD TRIPS	758	-	•	-
12000	340	5940	64951 POSTAGE, FREIGHT (SHIPPING IN)	-	100	-	100
12000	340	6412	64951 EQUIPMENT - UNDER \$5,000	4,181	7,046	-	7,046
			Total for TRIO G	rant: 207,755	220,000	-	220,000

I F SID GIVANI	***	TPSID	GRANT	***
----------------	-----	--------------	--------------	-----

Account	Number				2014 /2015	2015 /2016		
Fund	Organiz.	Account F	rogram	Description	Est. Actuals	Budget	Unrestricted	Restricted
12433	341	1220	64991	NONINSTRUCTIONAL, ADMINISTRATORS & SUPERVISOF	8,770	9,578	-	9,578
12433	341	1330	64991	INSTRUCTIONAL-EXTENDED DAY (OVERLOAD)	4,102	-	-	-
12433	341	2110	64991	NONINSTRUCTIONAL-ADMINISTRATORS & SUPERVISOR	4,991	8,437	-	8,437
12433	341	2180	64991	NONINSTRUCTIONAL-FULL TIME SALARIES	56,615	•	-	-
12433	341	2190	64991	NONINSTRUCTIONAL-LIMITED BENEFITS EMPLOYEES	83,719	56,667	-	56,667
12433	341	2370	64991	NONINSTRUCTIONAL-SHORT-TERM SUBSTITUTES	108,639	52,301	-	52,301
12433	341	2390	64991	NONACADEMIC, NONINSTRUCTIONAL SALARIES, OTHER	12,323	-	-	
12433	341	3110	64991	STRS BENEFITS - INSTRUCTIONAL	1,257	1,028	-	1,028
12433	341	3220	64991	PERS BENEFITS - NONINSTRUCTIONAL	12,945	13,909	-	13,909

Account	Number			2014 /2015	2015 /2016		
Fund	Organiz. <i>A</i>	Account	Program Description	Est. Actuals	Budget	Unrestricted	Restricted
12433	341	3310	64991 OASDI INSTRUCTIONAL	206	139	-	139
12433	341	3320	64991 OASDI NONINSTRUCTIONAL	17,955	8,981	-	8,981
12433	341	3410	64991 HEALTH - INSTRUCTIONAL	1,586	1,591	-	1,591
12433	341	3420	64991 HEALTH - NONINSTRUCTIONAL	27,068	-	-	-
12433	341	3510	64991 STATE UNEMPLOYMENT - INSTRUCTIONAL	7	5	-	5
12433	341	3520	64991 STATE UNEMPLOYMENT - NONINSTRUCTIONAL	129	59	-	59
12433	341	3610	64991 WORKERS COMP - INSTRUCTIONAL	137	105	-	105
12433	341	3620	64991 WORKERS COMP - NONINSTRUCTIONAL	2,585	1,284	-	1,284
12433	341	4110	64991 TEXTBOOKS	117	-	-	-
12433	341	4310	64991 SUPPLIES, NONINSTRUCTIONAL	992	7,153	-	7,153
12433	341	4311	64991 SUPPLIES, INSTRUCTIONAL	1,496	1,000	-	1,000
12433	341	4316	64991 GAS, OIL	120	-	-	-
12433	341	5510	64991 CONSULTANT	29,751	10,000	-	10,000
12433	341	5514	64991 ADMINISTRATIVE FEES & SERVICES	9,090	24,956	-	24,956
12433	341	5612	64991 RENTS & LEASES: EQUIPOMENT	1,830	-	-	-
12433	341	5632	64991 OUTSIDE WORK FOR EQUIPMENT	336	-	-	-
12433	341	5710	64991 EMPLOYEES TRAVEL / CONFERENCE	9,643	12,000	-	12,000
12433	341	5980	64991 PHYSICAL EXAMS	360	1,500	-	1,500
12433	341	5990	64991 OTHER SERVICES	1,435	150	-	150
12433	341	6412	64991 NEW EQUIPMENT (UNDER \$5,000)	-	5,000	-	5,000
12433	341	6414	64991 NEW EQUIPMENT - OVER \$5,000	-	9,157	-	9,157
			Total for TPSID Gran	nt: 398,204	225,000	-	225,000

*** ATHLETICS ***

	Number			2014 /2015	2015 /2016		
<u>Fund</u>	Organiz. A	\ccount F	Program Description	Est. Actuals	Budget	Unrestricted	Restricted
11000	352	1210	08350 ACAD SALARIES REG ADMIN & SUPERV	77,040	78,257	78,257	•
11000	352	1370	08350 INSTRUCTIONAL SALARIES-COACHES	109,991	-	-	-
11000	352	1370	69611 INSTRUCTIONAL SALARIES-COACHES	-	13,660	13,660	-
11000	352	1370	69612 INSTRUCTIONAL SALARIES-COACHES	-	20,312	20,312	-
11000	352	1370	69613 INSTRUCTIONAL SALARIES-COACHES	-	20,312	20,312	-
11000	352	1370	69614 INSTRUCTIONAL SALARIES-COACHES	-	6,830	6,830	-
11000	352	1370	69615 INSTRUCTIONAL SALARIES-COACHES	-	18,036	18,036	-
11000	352	1370	69616 INSTRUCTIONAL SALARIES-COACHES	-	18,036	18,036	-
11000	352	1470	08350 NONINSTRUCTIONAL SALARIES-COACHES	18,356	-	-	-
11000	352	1470	69611 NONINSTRUCTIONAL SALARIES-COACHES	-	2,658	2,658	-
11000	352	1470	69612 NONINSTRUCTIONAL SALARIES-COACHES	•	2,658	2,658	-
11000	352	1470	69613 NONINSTRUCTIONAL SALARIES-COACHES	-	2,658	2,658	-
11000	352	1470	69614 NONINSTRUCTIONAL SALARIES-COACHES	-	2,658	2,658	-
11000	352	1470	69615 NONINSTRUCTIONAL SALARIES-COACHES	-	2,658	2,658	-
11000	352	1470	69616 NONINSTRUCTIONAL SALARIES-COACHES	-	3,982	3,982	-
11000	352	2110	08350 ADMINISTRATORS & SUPERVISORS	66,466	69,882	69,882	-
11000	352	2180	08350 FULL TIME SALARIES	51,797	53,459	53,459	-
11000	352	2190	08350 SALARY CLASS NONINSTR LIMBEN	18,161	17,281	17,281	-
11000	352	2361	08350 STUDENT WORKER SALARIES	112,734	80,000	80,000	-

count Nund O	lumber Irganiz. A	ccount	Program Description	2014 /2015 Est. Actuals	2015 /2016 Budget	Unrestricted	Restricted
11000	352	2370	08350 SHORT TERM SALARIES	1,285	4,581	4,581	-
1000	352	2461	08350 DIRECT INSTRUCTION-OTHER STUDENTS	1,446	.,	-	_
11000	352	3110	08350 STRS BENEFITS - INSTRUCTIONAL	8,913	8,397	8,397	_
11000	352	3120	08350 STRS BENEFITS - NONINSTRUCTIONAL	212	-	-	_
1000	352	3210	08350 PERS BENEFITS - INSTRUCTIONAL	2,553	_	- -	_
1000	352	3210	69611 PERS BENEFITS - INSTRUCTIONAL	2,000	1,933	1,933	_
1000	352	3210	69612 PERS BENEFITS - INSTRUCTIONAL	_	2,721	2,721	
1000	352	3210	69613 PERS BENEFITS - INSTRUCTIONAL	_	2,722	2,722	
1000	352	3210	69614 PERS BENEFITS - INSTRUCTIONAL	<u>-</u>	1,124	1,124	_
1000	352	3210	69615 PERS BENEFITS - INSTRUCTIONAL	_	2,452	2,452	
1000	352	3210	69616 PERS BENEFITS - INSTRUCTIONAL	-	2,609	2,609	-
1000	352	3220	08350 PERS BENEFITS - NONINSTRUCTIONAL	13,791	· ·		-
1000	352	3310	08350 OASDI INSTRUCTIONAL	•	14,719	14,719	-
1000	352	3310		7,904	1,135	1,135	•
1000	352 352	3310	69611 OASDI INSTRUCTIONAL	-	237	237	•
1000	352 352	3310	69612 OASDI INSTRUCTIONAL	•	333	333	•
1000			69613 OASDI INSTRUCTIONAL	•	333	333	•
	352	3310	69614 OASDI INSTRUCTIONAL	-	138	138	•
1000	352	3310	69615 OASDI INSTRUCTIONAL	-	300	300	
1000	352	3310	69616 OASDI INSTRUCTIONAL		319	319	
1000	352	3320	08350 OASDI NONINSTRUCTIONAL	10,395	11,108	11,108	
1000	352	3410	08350 HEALTH - INSTRUCTIONAL	10,682	11,051	11,051	
1000	352	3420	08350 HEALTH - NONINSTRUCTIONAL	36,707	38,226	38,226	
1000	352	3510	08350 STATE UNEMPLOYMENT - INSTRUCTIONAL	103	39	39	
1000	352	3510	69611 STATE UNEMPLOYMENT - INSTRUCTIONAL	•	8	8	
1000	352	3510	69612 STATE UNEMPLOYMENT - INSTRUCTIONAL	-	12	12	
1000	352	3510	69613 STATE UNEMPLOYMENT - INSTRUCTIONAL	-	12	12	
1000	352	3510	69614 STATE UNEMPLOYMENT - INSTRUCTIONAL	-	5	5	
1000	352	3510	69615 STATE UNEMPLOYMENT - INSTRUCTIONAL	-	11	11	
1000	352	3510	69616 STATE UNEMPLOYMENT - INSTRUCTIONAL	-	11	11	
1000	352	3520	08350 STATE UNEMPLOYMENT - NONINSTRUCTIONAL	68	73	73	
1000	352	3610	08350 WORKERS COMP - INSTRUCTIONAL	1,994	856	856	
1000	352	3610	69611 WORKERS COMP - INSTRUCTIONAL	-	178	178	
1000	352	3610	69612 WORKERS COMP - INSTRUCTIONAL	-	251	251	
1000	352	3610	69613 WORKERS COMP - INSTRUCTIONAL	-	251	251	
1000	352	3610	69614 WORKERS COMP - INSTRUCTIONAL	-	104	104	
1000	352	3610	69615 WORKERS COMP - INSTRUCTIONAL	_	226	226	
1000	352	3610	69616 WORKERS COMP - INSTRUCTIONAL	-	241	241	
1000	352	3620	08350 WORKERS COMP - NONINSTRUCTIONAL	2,437	2,357	2,357	
1000	352	4310	69610 SUPPLIES, NONINSTRUCTIONAL	1,889	3,058	3,058	
1000	352	4310	69611 SUPPLIES, NONINSTRUCTIONAL	2,974	-	-	
1000	352	4310	69613 SUPPLIES, NONINSTRUCTIONAL	623	_	_	
1000	352	4310	69614 SUPPLIES, NONINSTRUCTIONAL	3,125	-	-	
1000	352	4310	69615 SUPPLIES, NONINSTRUCTIONAL	1,497	<u>-</u>	<u>-</u>	
1000	352	4310	69619 SUPPLIES, NONINSTRUCTIONAL	•	-	-	
1000	352 352	4311	·	5,224	4 400	4 400	
1000	352 352	4312	69610 SUPPLIES, INSTRUCTIONAL	920	1,400	1,400	
			69610 SUPPLIES FOR EQUIP. REPAIR	5	2750	- 0.750	
1000	352 353	4312	69611 SUPPLIES FOR EQUIP, REPAIR	•	3,750	3,750	,
000	352	4312	69614 SUPPLIES FOR EQUIP. REPAIR	-	3,750	3,750	

Count Nutral Fund Org		ccount	Program Description		2014 /2015 Est. Actuals	2015 /2016 Budget	Unrestricted	Restricte
11000	352	4316	69610 GAS, OIL		1,192	3,000	3,000	Nestricte
11000	352	4316	69611 GAS, OIL		262	3,000	3,000	
11000	352	4316				-	-	,
			69612 GAS, OIL		17	-	-	
1000	352	4316	69616 GAS, OIL		216	-	-	
1000	352	4316	69619 GAS, OIL		110	-	-	
1000	352	4318	69610 PRINTING SUPPLIES		337	-	-	
1000	352	4410	69610 FOOD SUPPLIES		99	500	500	
11000	352	4410	69612 FOOD SUPPLIES		234	-	-	
11000	352	4410	69613 FOOD SUPPLIES		134	_	-	
11000	352	4410	69615 FOOD SUPPLIES		622	_	_	
1000	352	5210	69610 DUES AND MEMBERSHIPS		14,273	10,457	10,457	
1000	352	5210			336	10,437	10,457	
			69612 DUES AND MEMBERSHIPS			-	-	
1000	352	5210	69613 DUES AND MEMBERSHIPS		336	•	-	
1000	352	5210	69614 DUES AND MEMBERSHIPS		144	-	-	
11000	352	5210	69615 DUES AND MEMBERSHIPS		246	-	-	
11000	352	5210	69616 DUES AND MEMBERSHIPS		240	-	-	
11000	352	5611	69612 RENTS & LEASES; LANDS & BUILD	DINGS	-	3,750	3,750	
11000	352	5611	69613 RENTS & LEASES; LANDS & BUILD		-	3,750	3,750	
11000	352	5632	69611 OUTSIDE WORK FOR EQUIPMENT		_	500	500	
11000	352	5632	69612 OUTSIDE WORK FOR EQUIPMENT		133	-	-	
11000	352	5632	69613 OUTSIDE WORK FOR EQUIPMENT		133	-	-	
						-	-	
11000	352	5632	69614 OUTSIDE WORK FOR EQUIPMEN		•	280	280	
11000	352	5632	69700 OUTSIDE WORK FOR EQUIPMEN	I	96	-	-	
11000	352	5633	69612 OUTSIDE WORK FOR GROUNDS		941	-	-	
11000	352	5633	69613 OUTSIDE WORK FOR GROUNDS		941	-	-	
11000	352	5710	69610 EMPLOYEES TRAVEL / CONFERE	NCE	1,765	1,984	1,984	
11000	352	5710	69611 EMPLOYEES TRAVEL / CONFERE	NCE	-	1,435	1,435	
11000	352	5710	69612 EMPLOYEES TRAVEL / CONFERE	NCE	1,103	1,432	1,432	
11000	352	5710	69613 EMPLOYEES TRAVEL / CONFERE		1,002	1,432	1,432	
11000	352	5710	69614 EMPLOYEES TRAVEL / CONFERE		-	1,432	1,432	
11000	352	5710			1.064		·	
			69615 EMPLOYEES TRAVEL / CONFERE		1,064	1,432	1,432	
11000	352	5710	69616 EMPLOYEES TRAVEL / CONFERE		-	1,432	1,432	
11000	352	5750	69610 TEAM TRAVEL, MEALS, OFFICIALS		544	3,600	3,600	
11000	352	5750	69611 TEAM TRAVEL, MEALS, OFFICIALS		9,466	8,000	8,000	
11000	352	5750	69612 TEAM TRAVEL, MEALS, OFFICIALS	S	12,321	4,800	4,800	
11000	352	5750	69613 TEAM TRAVEL, MEALS, OFFICIALS	S	8,408	5,700	5,700	
11000	352	5750	69614 TEAM TRAVEL, MEALS, OFFICIALS	S	•	8,200	8,200	
11000	352	5750	69615 TEAM TRAVEL, MEALS, OFFICIALS		6,576	5,700	5,700	
11000	352	5750	69616 TEAM TRAVEL, MEALS, OFFICIALS		10,789	10,600	10,600	
1000	352	5940	• •			700	700	
			69610 POSTAGE, FREIGHT (SHIPPING IN	")	105	700	700	
11000	352	5950	69610 POSTAGE, SHIPPING OUT		107	-	-	
11000	352	5980	69610 PHYSICAL EXAMS		104	548	548	
11000	352	5990	69610 OTHER OPERATING EXPENSES		4,064	-	-	
				Total for Athletics:	647,752	615,032	615,032	

Account	Number			2014 /2015	2015 /2016		
Fund (Organiz. A	Account	Program Description	Est. Actuals	Budget	Unrestricted	Restricted
			*** FINANCIA				
Account				2014 /2015	2015 /2016		
	Organiz. A			Est. Actuals	Budget	Unrestricted	Restricted
11000	353	2110	64600 ADMIN & SUPER / REG F/T	66,300	73,538	73,538	-
11000	353	2110	69100 ADMIN & SUPER / REG F/T	3,490	3,870	3,870	-
11000	353	2180	64600 FULL TIME SALARIES	51,270	51,961	51,961	-
11000	353	2180	69100 FULL TIME SALARIES	2,698	2,735	2,735	-
11000	353	3220	64600 PERS BENEFITS - NONINSTRUCTIONAL	13,839	14,868	14,868	-
11000	353	3220	69100 PERS BENEFITS - NONINSTRUCTIONAL	728	783	783	-
11000	353	3320	64600 OASDI NONINSTRUCTIONAL	9,004	9,601	9,601	-
11000	353	3320	69100 OASDI NONINSTRUCTIONAL	474	505	505	-
11000	353	3420	64600 HEALTH - NONINSTRUCTIONAL	34,992	36,315	36,315	-
11000	353	3420	69100 HEALTH - NONINSTRUCTIONAL	1,842	1,911	1,911	-
11000	353	3520	64600 STATE UNEMPLOYMENT - NONINSTRUCTIONAL	59	63	63	-
11000	353	3520	69100 STATE UNEMPLOYMENT - NONINSTRUCTIONAL	3	3	3	-
11000	353	3620	64600 WORKERS COMP - NONINSTRUCTIONAL	1,142	1,372	1,372	-
11000	353	3620	69100 WORKERS COMP - NONINSTRUCTIONAL	60	72	72	-
11000	353	4318	64600 PRINTING SUPPLIES	3,614	1,200	1,200	-
11000	353	4410	64600 FOOD SUPPLIES	486	-	-	-
11000	353	5505	64600 IN HOUSE TRAINING / CONFERENCE	598	-	-	-
11000	353	5641	64600 CONTRACTS	33,702	34,500	34,500	-
11000	353	5940	64600 POSTAGE, FREIGHT (SHIPPING IN)	-	100	100	-
11000	353	5988	64600 MERIT AWARD REIMBURSEMENT	17,100	24,000	24,000	-
11000	353	5989	64600 TC SCHOLARSHIP REIMBURSEMENT	35,125	37,500	37,500	-
11000	353	6413	64600 FURNITURE - OVER \$5,000	-	8,014	8,014	-
11000	353	6415	64600 COMPUTER EQUIPMENT	3,728	-	-	-
11000	353	7130	64600 OTHER PAYMENTS	12,000	12,000	12,000	-
12000	353	4310	64600 SUPPLIES, NONINSTRUCTIONAL	477	951	-	951
12000	353	5210	64600 DUES AND MEMBERSHIPS	1,458	1,500	-	1,500
12000	353	5710	64600 EMPLOYEES TRAVEL / CONFERENCE	2,945	3,000	-	3,000
12000	353	5970	64600 ADVERTISING	3,500	3,500	-	3,500
12000	353	7510	64600 STUDENT AID	38,751	46,571	-	46,571
12401	353	2361	64600 STUDENT WORKER SALARIES	45,011	50,399	-	50,399
12401	353	3620	64600 WORKERS COMP - NONINSTRUCTIONAL	23	25	-	25
12401	353	3620	73200 WORKERS COMP - NONINSTRUCTIONAL	276	=	-	•
12401	353	4310	64600 SUPPLIES, NONINSTRUCTIONAL	2,446	2,653	-	2,653
12551	353	2180	64600 FULL TIME SALARIES	90,260	93,601	-	93,601
12551	353	3220	64600 PERS BENEFITS - NONINSTRUCTIONAL	10,624	11,089	-	11,089
12551	353	3320	64600 OASDI NONINSTRUCTIONAL	6,911	7,160	-	7,160
12551	353	3420	64600 HEALTH - NONINSTRUCTIONAL	36,834	38,106	-	38,106
12551	353	3520	64600 STATE UNEMPLOYMENT - NONINSTRUCTIONAL	45	48	-	48
12551	353	3620	64600 WORKERS COMP - NONINSTRUCTIONAL	876	1,023	-	1,023
12551	353	4310	64600 SUPPLIES, NONINSTRUCTIONAL	18,800	25,000	-	25,000
12551	353	4313	64600 SUPPLIES FOR COMPUTERS	•	2,500	-	2,500
12551	353	4316	64600 SUPPLIES, GAS, OIL	69	200	-	200
12551	353	4318	64600 PRINTING SUPPLIES	10,000	15,800	-	15,800
12551	353	4319	64600 SHIPPING SUPPLIES	160	· -	-	-
12551	353	4410	64600 FOOD SUPPLIES	3,500	2,000	-	2,000
				-,	·•		

Accoun	t Number			2014 /2015	2015 /2016		
Fund	Organiz. A	\ccount1	Program Description	Est. Actuals	Budget	Unrestricted	Restricted
12551	353	5505	64600 IN HOUSE TRAINING / CONFERENCE	-	1,200	_	1,200
12551	353	5510	64600 CONSULTANT	-	20,000	-	20,000
12551	353	5641	64600 CONTRACTS	4,475	3,844	-	3,844
12551	353	5710	64600 EMPLOYEES TRAVEL / CONFERENCE	6,567	10,000	-	10,000
12551	353	5990	64600 OTHER SERVICES	120	-	-	•
12551	353	6415	64600 COMPUTER EQUIPMENT	3,000	8,000	-	8,000
			Total for Financial Aid:	579.382	663.081	314.911	348,170

*** STUDENT ACTIVITIES *** 2014 /2015 2015 /2016

Account				2014 /2015	2015 /2016		
	Organiz. A	ccount	Program Description	Est. Actuals	Budget	Unrestricted	Restricted
11000	354	1490	69600 NONINSTRUCTIONAL SALARIES, OTHER	4,707	15,041	15,041	
11000	354	2180	69600 FULL TIME SALARIES	50,658	58,816	58,816	-
11000	354	2361	69600 STUDENT WORKER SALARIES	26,118	26,500	26,500	-
11000	354	2365	69600 SUMMER STUDENT SALARIES	2,944	2,500	2,500	-
11000	354	3110	69600 STRS BENEFITS - INSTRUCTIONAL	-	1,614	1,614	-
11000	354	3210	69600 PERS BENEFITS - INSTRUCTIONAL	277	•	_	-
11000	354	3220	69600 PERS BENEFITS - NONINSTRUCTIONAL	5,825	6,969	6,969	-
11000	354	3310	69600 OASDI INSTRUCTIONAL	360	218	218	-
11000	354	3320	69600 OASDI NONINSTRUCTIONAL	3,879	6,794	6,794	-
11000	354	3420	69600 HEALTH - NONINSTRUCTIONAL	13,934	19,053	19,053	-
11000	354	3510	69600 STATE UNEMPLOYMENT - INSTRUCTIONAL	2	8	8	-
11000	354	3520	69600 STATE UNEMPLOYMENT - NONINSTRUCTIONAL	25	44	44	-
11000	354	3610	69600 WORKERS COMP - INSTRUCTIONAL	46	164	164	-
11000	354	3620	69600 WORKERS COMP - NONINSTRUCTIONAL	774	971	971	-
11000	354	4310	69600 SUPPLIES, NONINSTRUCTIONAL	1,406	-	-	-
11000	354	4316	69600 GAS, OIL	35	-	-	-
11000	354	4318	69600 PRINTING SUPPLIES	1,492	-	-	-
11000	354	6412	69600 EQUIPMENT - UNDER \$5,000	168	-	-	•
11566	354	1490	69600 NONINSTRUCTIONAL SALARIES, OTHER	-	2,241	2,241	-
11566	354	3110	69600 STRS BENEFITS - INSTRUCTIONAL	-	240	240	-
11566	354	3310	69600 OASDI INSTRUCTIONAL	-	33	33	-
11566	354	3510	69600 STATE UNEMPLOYMENT - INSTRUCTIONAL	-	1	1	•
11566	354	3610	69600 WORKERS COMP - INSTRUCTIONAL	-	25	25	-
11566	354	5710	69600 EMPLOYEES TRAVEL / CONFERENCE	-	250	250	-
			Total for Student Activities:	112,650	141,482	141,482	-

*** OUTREACH & RECRUITMENT ***

Account	Number			2014 /2015	2015 /2016		
Fund	Organiz. A	ccountf	Program Description	Est. Actuals	Budget	Unrestricted	Restricted
11000	355	2180	64900 STUDENT WORKER SALARIES	10,371	10,532	10,532	-
11000	355	3220	64900 STAFF BENEFITS	1,200	1,248	1,248	-

Account	Number			2014 /2015	2015 /2016		
Fund (Organiz. <i>A</i>	Account F	Program Description	Est. Actuals	Budget	Unrestricted	Restricted
11000	355	3320	64900 OASDI NONINSTRUCTIONAL	440	806	806	-
11000	355	3420	64900 HEALTH - NONINSTRUCTIONAL	2,058	3,811	3,811	-
11000	355	3520	64900 STATE UNEMPLOYMENT - NONINSTRUCTIONAL	3	6	6	-
11000	355	3620	64900 WORKERS COMP - NONINSTRUCTIONAL	55	115	115	•
11000	355	4310	64900 SUPPLIES, NONINSTRUCTIONAL	2,666	2,320	2,320	-
11000	355	4311	64900 SUPPLIES, INSTRUCTIONAL	232	•	•	•
11000	355	4316	64900 GAS, OIL	268	500	500	-
11000	355	4318	64900 PRINTING SUPPLIES	2,039	500	500	-
11000	355	4410	64900 FOOD SUPPLIES	67	500	500	-
11000	355	5210	64900 DUES AND MEMBERSHIPS	773	700	700	-
11000	355	5505	64900 IN HOUSE TRAINING / CONFERENCE	478	500	500	-
11000	355	5710	64900 EMPLOYEES TRAVEL / CONFERENCE	105	-	-	-
			Total for Outreach & Recruitment	: 20,755	21,538	21,538	-

*** COMMUNITY SERVICE ***

Account	Number			2014 /2015	2015 /2016		
Fund (Organiz. A	\ccount I	Program Description	Est. Actuals	Budget	Unrestricted	Restricted
11000	356	4310	68100 SUPPLIES, NONINSTRUCTIONAL	103	100	100	-
11000	356	5970	68100 ADVERTISING	20,768	12,000	12,000	-
			Total for Community Service:	20,871	12,100	12,100	

*** STUDENT HOUSING ***

Account N	Number			2014 /2015	2015 /2016		
Fund C	Organiz. A	ccount	Program Description	Est. Actuals	Budget	Unrestricted	Restricted
11000	357	2110	69700 ADMIN & SUPER / REG F/T	61,444	63,039	63,039	•
11000	357	2180	69700 FULL TIME SALARIES	50,041	50,627	50,627	-
11000	357	2190	69700 SALARY CLASS NONINSTR LIMBEN	32,373	30,538	30,538	-
11000	357	2370	69700 SHORT TERM SALARIES	1,736	8,054	8,054	-
11000	357	2380	62100 OVERTIME SALARIES	4,217	3,500	3,500	-
11000	357	3220	69700 PERS BENEFITS - NONINSTRUCTIONAL	16,742	17,083	17,083	-
11000	357	3320	69700 OASDI NONINSTRUCTIONAL	11,422	11,032	11,032	-
11000	357	3420	69700 HEALTH - NONINSTRUCTIONAL	32,732	38,225	38,225	-
11000	357	3520	69700 STATE UNEMPLOYMENT - NONINSTRUCTIONAL	74	72	72	-
11000	357	3620	69700 WORKERS COMP - NONINSTRUCTIONAL	1,444	1,703	1,703	-
11000	357	4318	69700 PRINTING SUPPLIES	149	500	500	-
11000	357	5505	69700 IN HOUSE TRAINING / CONFERENCE	396	-	-	-
11000	357	5840	69700 UTILITIES: TELEPHONE	1,882	1,500	1,500	<u> </u>
			Total for Student Housing:	214,652	225,873	225,873	

Account	Number Organiz. <i>A</i>	\ccount!	Program Description	2014 /2015 Est. Actuals	2015 /2016 Budget	Unrestricted	Restricted
- Tuna	Jigainz. F	Coounti	*** REGIS		Duuger	Omesmoteu	Nestricteu
Account	Number		112010	2014 /2015	2015 /2016		
Fund (Organiz. A	\ccount F	Program Description	Est. Actuals	Budget	Unrestricted	Restricted
11000	358	2110	62100 SALARY CLASS ADMIN & SUPERV	121,388	118,253	118,253	•
11000	358	2110	69990 SALARY CLASS ADMIN & SUPERV	3,225	6,957	6,957	-
11000	358	2110	70990 SALARY CLASS ADMIN & SUPERV	6,449	13,912	13,912	-
11000	358	2180	62100 SALARY CLASS REG NONINSTRUCTIONAL	91,298	101,754	101,754	-
11000	358	2190	62100 LIMITED BENEFITS EMPLOYEES	280	-	-	-
11000	358	2361	62100 STUDENT WORKER SALARIES	1,772	-	-	-
11000	358	2370	62100 SHORT TERM SALARIES	-	1,000	1,000	-
11000	358	3220	62100 PERS BENEFITS - NONINSTRUCTIONAL	25,965	30,280	30,280	-
11000	358	3220	69990 PERS BENEFITS - NONINSTRUCTIONAL	380	-	-	-
11000	358	3220	70990 PERS BENEFITS - NONINSTRUCTIONAL	759	-	-	-
11000	358	3320	62100 OASDI NONINSTRUCTIONAL	16,316	19,553	19,553	-
11000	358	3320	69990 OASDI NONINSTRUCTIONAL	247	•	-	-
11000	358	3320	70990 OASDI NONINSTRUCTIONAL	494	-	-	-
11000	358	3420	62100 HEALTH - NONINSTRUCTIONAL	70,905	76,450	76,450	-
11000	358	3420	69990 HEALTH - NONINSTRUCTIONAL	921	-	-	-
11000	358	3420	70990 HEALTH - NONINSTRUCTIONAL	1,842	-	-	-
11000	358	3520	62100 STATE UNEMPLOYMENT - NONINSTRUCTIONAL	106	127	127	-
11000	358	3520	69990 STATE UNEMPLOYMENT - NONINSTRUCTIONAL		-	-	-
11000	358	3520	70990 STATE UNEMPLOYMENT - NONINSTRUCTIONAL	3	-	-	-
11000	358	3620	62100 WORKERS COMP - NONINSTRUCTIONAL	2,085	2,795	2,795	-
11000	358	3620	69990 WORKERS COMP - NONINSTRUCTIONAL	31	-	-	-
11000	358	3620	70990 WORKERS COMP - NONINSTRUCTIONAL	63	-	-	-
11000	358	4120	62100 PROFESSIONAL BOOKS	-	200	200	-
11000	358	4310	62100 SUPPLIES, NONINSTRUCTIONAL	1,093	1,000	1,000	-
11000	358	4318	62100 PRINTING SUPPLIES	1,992	2,875	2,875	-
11000	358	5210	62100 DUES AND MEMBERSHIPS	240	500	500	-
11000	358	5505	62100 IN HOUSE TRAINING / CONFERENCE	180	-	-	-
11000	358	5510	62100 CONSULTANT	3,875	7,500	7,500	-
11000	358	5641	62100 CONTRACTS	36,588	28,750	28,750	-
11000	358	5710	62100 EMPLOYEES TRAVEL / CONFERENCE	1,380	3,568	3,568	-
11000	358	5980	62100 PHYSICAL EXAMS	3,000	-	-	-
11000	358	5990	62100 OTHER OPERATING EXPENSES	240	-	-	-
11000	358	6412	62100 EQUIPMENT - UNDER \$5,000	1,259	2,500	2,500	-
11972	358	5641	62100 CONTRACTS	<u> </u>	1,250	1,250	-
			Total for R	egistrar: 394,378	419,224	419,224	•

*** VICE PRESIDENT OF ADMINISTRATIVE SERVICES ***

Account N	Number			2014 /2015	2015 /2016		
Fund O)rganiz. A	ccount	Program Description	Est. Actuals	Budget	Unrestricted	Restricted
11000	401	1210	67200 ACAD SALARIES REG ADMIN & SUPERV	77,031	79,117	79,117	-
11000	401	1210	70999 ACAD SALARIES REG ADMIN & SUPERV	17,118	17,582	17,582	-
11000	401	1210	71005 ACAD SALARIES REG ADMIN & SUPERV	59.913	61,536	61.536	-

	Number Organiz. <i>A</i>	.ccount F	Program Description	2014 /2015 Est. Actuals	2015 /2016 Budget	Unrestricted	Restricted
11000	401	2110	67200 SALARY CLASS ADMIN & SUPERV	48,845	50.093	50,093	
11000	401	2110	70999 SALARY CLASS ADMIN & SUPERV	3,757	3,853	3,853	_
11000	401	2110	71005 SALARY CLASS ADMIN & SUPERV	15,029	15,413	15,413	-
11000	401	2190	67200 LIMITED BENEFITS EMPLOYEES	13,492	13,469	13,469	-
11000	401	2370	67200 SHORT-TERM SUBSTITUTES	•	1,611	1,611	-
11000	401	3110	67200 STRS BENEFITS - INSTRUCTIONAL	6,840	8,489	8,489	-
11000	401	3110	70999 STRS BENEFITS - INSTRUCTIONAL	1,520	1,887	1,887	-
11000	401	3110	71005 STRS BENEFITS - INSTRUCTIONAL	5,320	6,603	6,603	-
11000	401	3220	67200 PERS BENEFITS - NONINSTRUCTIONAL	5,750	7,530	7,530	-
11000	401	3220	70999 PERS BENEFITS - NONINSTRUCTIONAL	442	457	457	_
11000	401	3220	71005 PERS BENEFITS - NONINSTRUCTIONAL	1,769	1,826	1,826	
11000	401	3310	67200 OASDI INSTRUCTIONAL	1,118	1,147	1,147	_
11000	401	3310	70999 OASDI INSTRUCTIONAL	248	255	255	_
11000	401	3310	71005 OASDI INSTRUCTIONAL	869	892	892	
11000	401	3320	67200 OASDI NONINSTRUCTIONAL	4,769	4,986	4,986	-
11000	401	3320	70999 OASDI NONINSTRUCTIONAL	287	295	295	-
11000	401	3320	71005 OASDI NONINSTRUCTIONAL	1,150	1,179	1,179	-
11000	401	3410	67200 HEALTH - INSTRUCTIONAL	8,288	8,628	8,628	-
11000	401	3410	70999 HEALTH - INSTRUCTIONAL	1,842	1,917	1,917	-
11000	401	3410	71005 HEALTH - INSTRUCTIONAL	6,446	6,711	6,711	-
11000	401	3420	67200 HEALTH - NONINSTRUCTIONAL	11,971	11,638	11,638	_
11000	401	3420	70999 HEALTH - NONINSTRUCTIONAL	921	895	895	_
11000	401	3420	71005 HEALTH - NONINSTRUCTIONAL	3,683	3,581	3,581	-
11000	401	3510	67200 STATE UNEMPLOYMENT - INSTRUCTIONAL	39	40	40	_
11000	401	3510	70999 STATE UNEMPLOYMENT - INSTRUCTIONAL	9	9	9	_
11000	401	3510	71005 STATE UNEMPLOYMENT - INSTRUCTIONAL	30	31	31	_
11000	401	3520	67200 STATE UNEMPLOYMENT - NONINSTRUCTIONAL	31	33	33	-
11000	401	3520	70999 STATE UNEMPLOYMENT - NONINSTRUCTIONAL	2	2	2	-
11000	401	3520	71005 STATE UNEMPLOYMENT - NONINSTRUCTIONAL	8	8	8	-
11000	401	3610	67200 WORKERS COMP - INSTRUCTIONAL	748	865	865	-
11000	401	3610	70999 WORKERS COMP - INSTRUCTIONAL	166	192	192	-
11000	401	3610	71005 WORKERS COMP - INSTRUCTIONAL	582	673	673	-
11000	401	3620	67200 WORKERS COMP - NONINSTRUCTIONAL	605	713	713	_
11000	401	3620	70999 WORKERS COMP - NONINSTRUCTIONAL	36	42	42	-
11000	401	3620	71005 WORKERS COMP - NONINSTRUCTIONAL	146	169	169	-
11000	401	4120	67200 PROFESSIONAL BOOKS	68	100	100	
11000	401	4310	67200 SUPPLIES, NONINSTRUCTIONAL	892	500	500	-
11000	401	4310	67704 SUPPLIES, NONINSTRUCTIONAL	47	1,000	1,000	-
11000	401	4318	67704 SUPPLIES, PRINTING	2,999	1,500	1,500	-
11000	401	4410	71005 FOOD SUPPLIES	623	1,000	1,000	-
11000	401	5210	67200 DUES & MEMBERSHIPS	1,320	1,150	1,150	-
11000	401	5310	67702 INSURANCE - PROPERTY	23,606	25,000	25,000	-
11000	401	5320	67702 INSURANCE - LIABILITY	78,743	70,000	70,000	-
11000	401	5340	67702 INSURANCE - STUDENT	55,458	48,000	48,000	-
11000	401	5390	67702 INSURANCE - OTHER	13,692	16,000	16,000	-
11000	401	5430	67200 LEGAL EXPENSES	.0,002	23,464	23,464	-
		5505	67200 IN HOUSE TRAINING/CONFERENCE	3,540	20,404	20,404	_
11000	401	ววบอ	0/200 IN DOOSE I MAINING/CONFERENCE	.3 : 3641 /	•	•	

Account	t Number			2014 /2015	2015 /2016		
Fund	Organiz. A	Account	Program Description	Est. Actuals	Budget	Unrestricted	Restricted
11000	401	5514	67200 ADMIN FEES & SERVICES	4,500	3,750	3,750	-
11000	401	5641	67200 CONTRACTS	22,048	35,224	35,224	-
11000	401	5641	67701 CONTRACTS	10,946	-	-	-
11000	401	5641	67704 CONTRACTS	-	11,556	11,556	-
11000	401	5710	67200 TRAVEL - EMPLOYEES	3,875	6,000	6,000	-
11000	401	5940	67200 POSTAGE, FREIGHT IN	117	-	-	-
11000	401	5940	67705 POSTAGE, FREIGHT IN	10,971	11,000	11,000	-
11000	401	5990	67200 OTHER OPERATING EXPENSES	158	300	300	-
11000	401	6415	67200 COMPUTER EQUIPMENT	-	2,400	2,400	-
11000	401	7120	67200 DEBT INTEREST & OTHER SERVICE CHARGES	3,244	3,000	3,000	-
			Total for Vice President of Administrative Ser	vices: 557,092	595,311	595,311	_

*** HUMAN RESOURCES ***

Account				2014 /2015	2015 /2016		
	Organiz. A	ccount		Est. Actuals	Budget	Unrestricted	Restricted
11000	411	1210	67300 ACAD SALARIES REG ADMIN & SUPERV	-	111,739	111,739	-
11000	411	1340	67300 SUBSTITUTES (INCLUDES MASTER TEACHER SUBS)	379	-	-	-
11000	411	2110	67300 CLASSIFIED ADMIN SALARIES	207,268	120,207	120,207	-
11000	411	2190	67300 LIMITED BENEFITS EMPLOYEES	55,819	40,559	40,559	-
11000	411	2370	67300 SHORT TERM SALARIES	7,764	5,000	5,000	-
11000	411	2390	67300 OTHER NONINSTRUCTIONAL SALARIES	153	-	-	-
11000	411	3220	67300 PERS BENEFITS - NONINSTRUCTIONAL	30,904	32,284	32,284	-
11000	411	3310	67300 OASDI INSTRUCTIONAL	29	-	-	-
11000	411	3320	67300 OASDI NONINSTRUCTIONAL	20,310	21,229	21,229	-
11000	411	3410	67300 HEALTH - NONINSTRUCTIONAL	19,295	-	-	-
11000	411	3420	67300 HEALTH - NONINSTRUCTIONAL	63,418	57,519	57,519	-
11000	411	3520	67300 STATE UNEMPLOYMENT - NONINSTRUCTIONAL	132	139	139	-
11000	411	3610	67300 WORKERS COMP - INSTRUCTIONAL	4	-	-	-
11000	411	3620	67300 WORKERS COMP - NONINSTRUCTIONAL	2,563	3,034	3,034	-
11000	411	4210	67300 MAGAZINES	151	126	126	-
11000	411	4310	67300 SUPPLIES, NONINSTRUCTIONAL	4,061	5,000	5,000	-
11000	411	4318	67300 SUPPLIES, PRINTING	678	1,000	1,000	-
11000	411	4410	67300 FOOD SUPPLIES	116	500	500	-
11000	411	5210	67300 DUES & MEMBERSHIPS	714	800	800	-
11000	411	5430	67300 LEGAL EXPENSES	61,160	75,000	75,000	-
11000	411	5510	67300 CONSULTANT SERVICES	7,370	10,000	10,000	-
11000	411	5641	67300 CONTRACTS	31,493	26,600	26,600	-
11000	411	5642	71004 COMPUTER LICENSE FEES	19,669	20,000	20,000	-
11000	411	5710	67300 TRAVEL - EMPLOYEES	5,308	5,000	5,000	-
11000	411	5950	67300 POSTAGE, SHIPPING OUT	25,805	36,000	36,000	•
11000	411	5970	67300 ADVERTISING	42,686	35,000	35,000	-
11000	411	5980	67300 PHYSICAL EXAMS	216	180	180	-
11000	411	5985	67300 EMPLOYEE RECRUITMENT	973	5,000	5,000	-
11000	411	5987	67300 TUITION REIMBURSEMENT	-	5,000	5,000	-
11000	411	5990	67300 OTHER SERVICES, TB TESTS, X-RAYS	3,699	2,500	2,500	-

Account I	Number				2014 /2015	2015 /2016		
Fund (Organiz. A	Account	Program Description		Est. Actuals	Budget	Unrestricted	Restricted
11000	411	6412	67300 EQUIPMENT - UNDER \$5,000		1,830	1,250	1,250	-
12571	411	5970	67300 ADVERTISING			3,580	· •	3,580
				Total for Human Resources:	613,967	624,246	620.666	3.580

*** RETIREMENT BENEFITS ***

Account	Number			2014 /2015	2015 /2016		
Fund	Organiz. A	\ccount F	Program Description	Est. Actuals	Budget	Unrestricted	Restricted
11000	412	1490	59100 ACADEMIC, NONINSTRUCTIONAL SALARIES, OTHER	61,534	64,000	64,000	-
11000	412	2390	67400 NONACADEMIC, NONINSTRUCTIONAL SALARIES, OTHER	72,483	75,000	75,000	-
11000	412	3350	59100 RETIREMENT IN LIEU OF OASDI - INSTRUCTIONAL	405,389	416,000	416,000	-
11000	412	3350	67300 RETIREMENT IN LIEU OF OASDI - INSTRUCTIONAL	7,526	7,900	7,900	-
11000	412	3410	59100 HEALTH - INSTRUCTIONAL	165,719	169,000	169,000	-
11000	412	3420	67300 HEALTH - NONINSTRUCTIONAL	10,645	11,000	11,000	-
11000	412	3420	67400 HEALTH - NONINSTRUCTIONAL	245,568	259,000	259,000	-
11000	412	5510	67300 CONSULTANT	33,965	40,000	40,000	-
11000	412	5990	73900 OTHER OPERATING SERVICES	563,580	-	-	-
11972	412	5990	73900 OTHER OPERATING SERVICES	-	554,083	554,083	-
	—			-			554,083

Total for Retirement Benefits: 1,566,410 1,595,983 1,595,983

			*** BUSINE	SS SERVICES ***			
Account	Number			2014 /2015	2015 /2016		
	Organiz. A	ccount	Program Description	Est. Actuals	Budget	Unrestricted	Restricted
11000	421	2110	67200 CLASSIFIED ADMIN SALARIES	92,445	97,662	97,662	•
11000	421	2110	68900 CLASSIFIED ADMIN SALARIES	2,101	2,220	2,220	-
11000	421	2110	69100 CLASSIFIED ADMIN SALARIES	3,152	3,329	3,329	-
11000	421	2110	69400 CLASSIFIED ADMIN SALARIES	2,101	2,220	2,220	-
11000	421	2110	71005 CLASSIFIED ADMIN SALARIES	5,253	5,549	5,549	-
11000	421	2180	67200 FULL BENEFITS EMPLOYEES	222,029	256,727	256,727	•
11000	421	2180	68900 FULL BENEFITS EMPLOYEES	990	1,653	1,653	-
11000	421	2180	69100 FULL BENEFITS EMPLOYEES	513	1,102	1,102	-
11000	421	2180	71005 FULL BENEFITS EMPLOYEES	1,478	1,519	1,519	-
11000	421	2190	67200 LIMITED BENEFITS EMPLOYEES	3,890	23,077	23,077	-
11000	421	2361	67200 STUDENT WORKER SALARIES	9,573	3,540	3,540	•
11000	421	2365	67200 STUDENTS - SUMMER	360	-	-	-
11000	421	3220	67200 PERS BENEFITS - NONINSTRUCTIONAL	36,953	45,138	45,138	-
11000	421	3220	68900 PERS BENEFITS - NONINSTRUCTIONAL	338	459	459	-
11000	421	3220	69100 PERS BENEFITS - NONINSTRUCTIONAL	431	502	502	-
11000	421	3220	69400 PERS BENEFITS - NONINSTRUCTIONAL	248	263	263	-
11000	421	3220	71005 PERS BENEFITS - NONINSTRUCTIONAL	792	837	837	-
11000	421	3320	67200 OASDI NONINSTRUCTIONAL	24,368	29,147	29,147	-
11000	421	3320	68900 OASDI NONINSTRUCTIONAL	237	1,823	1,823	-
11000	421	3320	69100 OASDI NONINSTRUCTIONAL	281	339	339	-

Account	Number			2014 /2015	2015 /2016		
Fund	Organiz.	Account	Program Description	Est. Actuals	Budget	Unrestricted	Restricted
11000	421	3320	69400 OASDI NONINSTRUCTIONAL	161	170	170	-
11000	421	3320	71005 OASDI NONINSTRUCTIONAL	516	541	541	-
11000	421	3420	67200 HEALTH - NONINSTRUCTIONAL	97,722	110,613	110,613	•
11000	421	3420	68900 HEALTH - NONINSTRUCTIONAL	639	955	955	•
11000	421	3420	69100 HEALTH - NONINSTRUCTIONAL	726	956	956	•
11000	421	3420	69400 HEALTH - NONINSTRUCTIONAL	360	383	383	•
11000	421	3420	71005 HEALTH - NONINSTRUCTIONAL	1,454	1,530	1,530	-
11000	421	3520	67200 STATE UNEMPLOYMENT - NONINSTRUCTIONAL	159	191	191	•
11000	421	3520	68900 STATE UNEMPLOYMENT - NONINSTRUCTIONAL	2	2	2	-
11000	421	3520	69100 STATE UNEMPLOYMENT - NONINSTRUCTIONAL	2	2	2	•
11000	421	3520	69400 STATE UNEMPLOYMENT - NONINSTRUCTIONAL	2	1	1	•
11000	421	3520	71005 STATE UNEMPLOYMENT - NONINSTRUCTIONAL	3	4	4	-
11000	421	3620	67200 WORKERS COMP - NONINSTRUCTIONAL	3,144	4,166	4,166	=
11000	421	3620	68900 WORKERS COMP - NONINSTRUCTIONAL	30	42	42	-
11000	421	3620	69100 WORKERS COMP - NONINSTRUCTIONAL	36	48	48	-
11000	421	3620	69400 WORKERS COMP - NONINSTRUCTIONAL	21	24	24	-
11000	421	3620	71005 WORKERS COMP - NONINSTRUCTIONAL	66	77	77	-
11000	421	4310	67200 SUPPLIES, NONINSTRUCTIONAL	6,152	3,000	3,000	-
11000	421	4312	67200 SUPPLIES FOR EQUIP REPAIR	330	175	175	-
11000	421	4316	67200 SUPPLIES, GAS - OIL	1,808	1,825	1,825	-
11000	421	4318	67704 SUPPLIES, PRINTING	27,823	25,000	25,000	-
11000	421	4410	67200 FOOD SUPPLIES	-	100	100	-
11000	421	5420	67200 AUDIT EXPENSE	62,959	63,000	63,000	-
11000	421	5632	67200 OUTSIDE WORK FOR EQUIPMENT	99	-	-	-
11000	421	5641	67200 CONTRACTS	5,262	8,775	8,775	-
11000	421	5642	67200 COMPUTER LICENSE FEES	56,000	58,000	58,000	-
11000	421	5643	71004 COMPUTER SOFTWARE	27,031	27,035	27,035	-
11000	421	5710	67200 TRAVEL - EMPLOYEES	65	75	75	-
11000	421	5980	67200 PHYSICAL EXAMS	60	70	70	-
11000	421	5990	67200 OTHER OPERATING EXPENSES	37,566	37,775	37,775	-
11000	421	6411	67200 FURNITURE - UNDER \$5,000	947	<u>-</u>	-	-
11000	421	6415	67200 COMPUTER EQUIPMENT	4,410	900	900	-
11000	421	7130	67200 OTHER PAYMENTS	120	150	150	-
			Total for Business Services:	743,200	822,690	822,690	•

*** MAINTENANCE & OPERATIONS ***

Accoun	t Number			2014 /2015	2015 /2016		
_Fund	Organiz. A	Accounti	Program Description	Est. Actuals	Budget	Unrestricted	Restricted
11000	431	2110	65100 SALARY CLASS ADMIN & SUPERV	79,057	80,758	80,758	-
11000	431	2110	71005 SALARY CLASS ADMIN & SUPERV	14,475	14,251	14,251	-
11000	431	2180	65100 SALARY CLASS REG NONINSTRUCTIONAL	218,915	231,430	231,430	-
11000	431	2180	65300 SALARY CLASS REG NONINSTRUCTIONAL	104,672	122,511	122,511	-
11000	431	2180	65500 SALARY CLASS REG NONINSTRUCTIONAL	38,451	40,521	40,521	-
11000	431	2180	69100 SALARY CLASS REG NONINSTRUCTIONAL	2,882	3,124	3,124	-
11000	431	2180	69200 SALARY CLASS REG NONINSTRUCTIONAL	1,956	2,108	2,108	-

ount Num und Orga	nber aniz. Accol	unt P	rogram Description	2014 /2015 Est. Actuals	2015 /2016 Budget	Unrestricted	Restricte
		80	69400 SALARY CLASS REG NONINSTRUCTIONAL	13,460	16,813	16,813	1100111010
		80	69610 SALARY CLASS REG NONINSTRUCTIONAL	12,801	13,374	13,374	
		80	69700 SALARY CLASS REG NONINSTRUCTIONAL	10,662	11,508	11,508	
		61	65100 STUDENT WORKER SALARIES	3,813	-	-	
		61	65300 STUDENT WORKER SALARIES	74,925	57,000	57,000	
		65	65100 SUMMER STUDENT SALARIES	74,525	500	500	•
		65	65300 SUMMER STUDENT SALARIES	11,845	60,500		•
		70	65300 SHORT TERM SALARIES	•	60,500	60,500	•
		90		2,760	-	-	
		20	65300 OTHER NONINSTRUCTIONAL SALARIES	13,709	-	-	
			65100 PERS BENEFITS - NONINSTRUCTIONAL	35,074	36,985	36,985	
		20	65300 PERS BENEFITS - NONINSTRUCTIONAL	11,653	14,514	14,514	
		20	65500 PERS BENEFITS - NONINSTRUCTIONAL	4,510	4,800	4,800	
		20	69100 PERS BENEFITS - NONINSTRUCTIONAL	339	370	370	
		20	69200 PERS BENEFITS - NONINSTRUCTIONAL	230	250	250	
		20	69400 PERS BENEFITS - NONINSTRUCTIONAL	1,554	1,624	1,624	
		20	69610 PERS BENEFITS - NONINSTRUCTIONAL	1,501	1,584	1,584	
		20	69700 PERS BENEFITS - NONINSTRUCTIONAL	1,255	1,363	1,363	
		20	71005 PERS BENEFITS - NONINSTRUCTIONAL	1,704	1,688	1,688	
		20	65100 OASDI NONINSTRUCTIONAL	22,753	23,921	23,921	
1000 -	431 33	20	65300 OASDI NONINSTRUCTIONAL	9,102	19,085	19,085	
1000 -	431 33	20	65500 OASDI NONINSTRUCTIONAL	2,942	3,100	3,100	
1000 -	431 33	20	69100 OASDI NONINSTRUCTIONAL	221	239	239	
1000 -	431 33	20	69200 OASDI NONINSTRUCTIONAL	150	161	161	
1000	431 33	20	69400 OASDI NONINSTRUCTIONAL	1,044	1,049	1,049	
1000	431 33	20	69610 OASDI NONINSTRUCTIONAL	979	1,023	1,023	
1000 -	431 33	20	69700 OASDI NONINSTRUCTIONAL	816	880	880	
1000		20	71005 OASDI NONINSTRUCTIONAL	1,108	1,090	1,090	
		20	65100 HEALTH - NONINSTRUCTIONAL	101,264	105,275	105,275	
		20	65300 HEALTH - NONINSTRUCTIONAL	43,598	50,743	50,743	
		20	65500 HEALTH - NONINSTRUCTIONAL	13,817	14,290	14,290	
		20	69100 HEALTH - NONINSTRUCTIONAL	1,289	1,334	1,334	
		20	69200 HEALTH - NONINSTRUCTIONAL	736	762	762	
		20	69400 HEALTH - NONINSTRUCTIONAL	5.709	5,906	5,906	
		20	69610 HEALTH - NONINSTRUCTIONAL	4,600	4,763	4,763	
		20	69700 HEALTH - NONINSTRUCTIONAL	4.052	4,703 4,192	4,192	
		20	71005 HEALTH - NONINSTRUCTIONAL	2,763	2,876	2,876	
		20		·	*	•	
		20	65100 STATE UNEMPLOYMENT - NONINSTRUCTIONAL	148	156 125	156	
			65300 STATE UNEMPLOYMENT - NONINSTRUCTIONAL	59		125	
		20	65500 STATE UNEMPLOYMENT - NONINSTRUCTIONAL	19	20	20	
		20	69100 STATE UNEMPLOYMENT - NONINSTRUCTIONAL	1	2	2	
		20	69200 STATE UNEMPLOYMENT - NONINSTRUCTIONAL	1	1	<u>1</u>	
		20	69400 STATE UNEMPLOYMENT - NONINSTRUCTIONAL	7	7	7	
		20	69610 STATE UNEMPLOYMENT - NONINSTRUCTIONAL	6	7	7	
		20	69700 STATE UNEMPLOYMENT - NONINSTRUCTIONAL	5	6	6	
		20	71005 STATE UNEMPLOYMENT - NONINSTRUCTIONAL	7	7	7	
	431 36	20	65100 WORKERS COMP - NONINSTRUCTIONAL	2,913	3,419	3,419	
1000 4	431 36	20	65300 WORKERS COMP - NONINSTRUCTIONAL	2,010	2,728	2,728	
1000 4	431 36	20	65500 WORKERS COMP - NONINSTRUCTIONAL	373	443	443	

	nt Number			2014 /2015	2015 /2016		
	Organiz.			Est. Actuals	Budget	Unrestricted	Restricted
11000		3620	69100 WORKERS COMP - NONINSTRUCTIONAL	28	34	34	-
11000		3620	69200 WORKERS COMP - NONINSTRUCTIONAL	19	23	23	-
11000		3620	69400 WORKERS COMP - NONINSTRUCTIONAL	131	150	150	-
11000		3620	69610 WORKERS COMP - NONINSTRUCTIONAL	124	146	146	-
11000		3620	69700 WORKERS COMP - NONINSTRUCTIONAL	104	126	126	-
11000		3620	71005 WORKERS COMP - NONINSTRUCTIONAL	141	156	156	-
11000		4310	65100 SUPPLIES, NONINSTRUCTIONAL	30,881	22,925	22,925	-
11000		4310	65300 SUPPLIES, NONINSTRUCTIONAL	19,454	27,900	27,900	•
11000		4310	65500 SUPPLIES, NONINSTRUCTIONAL	709	900	900	-
11000		4312	65100 SUPPLIES, EQUIPMENT REPAIRS	7,530	8,000	8,000	-
11000		4312	65300 SUPPLIES, EQUIPMENT REPAIRS	11,399	750	750	-
11000		4312	65500 SUPPLIES, EQUIPMENT REPAIRS	2,878	750	750	-
11000		4312	67703 SUPPLIES, EQUIPMENT REPAIRS	2,501	250	250	•
11000		4316	65100 UTILITIES, GAS, OIL	(3,213)	500	500	-
11000		4316	65300 UTILITIES, GAS, OIL	864	2,500	2,500	-
11000		4316	65500 UTILITIES, GAS, OIL	1,147	400	400	-
11000		4316	67703 UTILITIES, GAS, OIL	290	1,000	1,000	•
11000		4317	65100 REMODELING SUPPLIES	93	500	500	-
11000		4317	65500 REMODELING SUPPLIES	377	1,500	1,500	-
11000		4318	65100 SUPPLIES, PRINTING	152	-	-	-
11000		4320	65100 SUPPLIES, OTHER	826	500	500	-
11000		4411	65100 SUPPLIES, NON-FOOD	-	550	550	-
11000		5210	65100 DUES AND MEMBERSHIPS	851	1,000	1,000	-
11000		5210	65990 DUES AND MEMBERSHIPS	66	55	55	-
11000		5510	65100 CONSULTANT	480	-	-	-
11000		5610	65100 RENTS & LEASES	-	225	225	-
11000		5612	65100 RENTS & LEASES: EQUIPMENT	-	350	350	-
11000		5631	65100 OUTSIDE WORK FOR BUILDINGS	21,361	5,000	5,000	-
11000		5631	65500 OUTSIDE WORK FOR BUILDINGS	9,820	5,000	5,000	•
11000		5632	65100 OUTSIDE WORK FOR EQUIPMENT	9,796	5,000	5,000	-
11000		5632	65300 OUTSIDE WORK FOR EQUIPMENT	123	•	-	-
11000		5632	65500 OUTSIDE WORK FOR EQUIPMENT	1,484	250	250	-
11000		5632	67703 OUTSIDE WORK FOR EQUIPMENT	3,330	•	-	-
11000		5632	71004 OUTSIDE WORK FOR EQUIPMENT	7,020	-	-	-
11000		5633	65500 OUTSIDE WORK FOR GROUNDS	4,740	8,000	8,000	-
11000		5641	65100 CONTRACTS, GENERAL	32,194	19,000	19,000	-
11000		5810	65700 UTILITIES, WATER	19,436	20,500	20,500	-
11000		5820	65700 UTILITIES, GAS	24,114	25,000	25,000	-
11000		5830	65700 UTILITIES, ELECTRICITY	354,999	370,000	370,000	-
11000		5840	65100 UTILITIES, TELEPHONE	3,599	5,000	5,000	-
11000		5840	65700 UTILITIES, TELEPHONE	33,049	39,000	39,000	-
11000		5850	65500 UTILITIES, WASTE DISPOSAL	1,424	850	850	-
11000		5850	65700 UTILITIES, WASTE DISPOSAL	34,573	36,000	36,000	-
11000		5850	67703 UTILITIES, WASTE DISPOSAL	120	-	-	-
11000		5860	65100 PEST CONTROL	4,986	4,500	4,500	-
11000		5870	65100 LAUNDRY SERVICE	5,693	8,500	8,500	-
11000		5910	65990 OTHER OPERATING EXPENSES	•	300	300	-
11000	431	5940	65100 POSTAGE, FREIGHT (SHIPPING IN)	751	500	500	-

Account	Number			2014 /2015	2015 /2016		
_ Fund (Organiz. A	Account F	Program Description	Est. Actuals	Budget	Unrestricted	Restricted
11000	431	5940	65300 POSTAGE, FREIGHT (SHIPPING IN)	291	300	300	•
11000	431	5940	65500 POSTAGE, FREIGHT (SHIPPING IN)	-	175	175	-
11000	431	5980	65100 PHYSICAL EXAMS	-	75	75	-
11000	431	5980	65300 PHYSICAL EXAMS	112	-	-	-
11000	431	5990	65100 FINGERPRINTING	5	150	150	-
11000	431	5990	65500 FINGERPRINTING	-	75	75	-
11000	431	5990	65700 FINGERPRINTING	246	-	-	-
11000	431	6120	65500 SITE IMPROVEMENTS (LANDSCAPING, SIDEWALKS, ETC	-	3,500	3,500	-
11000	431	6210	65100 BUILDINGS - UNDER \$5,000	-	3,500	3,500	-
11000	431	6211	65100 BUILDING MAINTENANCE AND REPAIRS	-	12,000	12,000	-
11000	431	6411	65100 FURNITURE - UNDER \$5,000	-	500	500	-
11000	431	6412	65100 EQUIPMENT - UNDER \$5,000	-	5,000	5,000	-
11000	431	6412	65300 EQUIPMENT - UNDER \$5,000	-	750	750	-
11000	431	6414	65500 EQUIPMENT - OVER \$5,000	-	5,000	5,000	-
11000	431	6424	65300 EQUIPMENT, REPLACEMENT	927	•	•	•
			Total for Maintenance & Operations:	1,536,720	1,619,801	1,619,801	

*** TRANSPORTATION ***

Account	Number		TRANSPORTA	2014 /2015	2015 /2016		
Fund	Organiz. A	ccount	Program Description	Est. Actuals	Budget	Unrestricted	Restricted
11000	432	2370	64993 SHORT TERM SALARIES	8,293	8,000	8,000	•
11000	432	3120	64993 STRS BENEFITS - NONINSTRUCTIONAL	263	-	-	-
11000	432	3220	64993 STAFF BENEFITS	-	948	948	-
11000	432	3320	64993 OASDI NONINSTRUCTIONAL	451	612	612	-
11000	432	3520	64993 STATE UNEMPLOYMENT - NONINSTRUCTIONAL	4	4	4	-
11000	432	3620	64993 WORKERS COMP - NONINSTRUCTIONAL	81	87	87	-
11000	432	4310	67703 SUPPLIES, NONINSTRUCTIONAL	-	5,000	5,000	-
11000	432	4312	67703 SUPPLIES, EQUIPMENT REPAIRS	13,139	6,278	6,278	-
11000	432	4316	64993 GAS, OIL	-	8,000	8,000	-
11000	432	4316	65300 GAS, OIL	376	1,000	1,000	-
11000	432	4316	65500 GAS, OIL	350	-	-	-
11000	432	4316	67703 UTLITIES, GAS, OIL	26,983	25,000	25,000	-
11000	432	5510	64993 CONSULTANT	-	3,500	3,500	-
11000	432	5631	67703 OUTSIDE WORK FOR BUILDINGS	•	500	500	•
11000	432	5632	67703 OUTSIDE WORK FOR EQUIPMENT	5,595	10,000	10,000	-
11000	432	5710	67703 EMPLOYEE TRAVEL & CONFERENCES	-	350	350	-
11000	432	5740	64993 TRAVEL - FIELD TRIPS	10,484	8,000	8,000	-
11000	432	5740	67703 TRAVEL - FIELD TRIPS	2,148	3,000	3,000	-
11000	432	5750	67703 TEAM TRAVEL, MEALS, OFFICIALS	53,158	59,500	59,500	-
11000	432	5750	69610 TEAM TRAVEL, MEALS, OFFICIALS	•	2,000	2,000	-
11000	432	5850	67703 UTILITIES: WASTE DISPOSAL	96	200	200	•
11000	432	5940	67703 POSTAGE, FREIGHT (SHIPPING IN)	-	100	100	-
11000	432	5980	64993 PHYSICAL EXAMS	104	-	-	-
11000	432	5990	67703 OTHER OPERATING EXPENSES	2	-	-	-
11000	432	6414	64993 EQUIPMENT - OVER \$5,000	-	5,000	5,000	-

Account I	Number				2014 /2015	2015 /2016		
Fund C	Organiz. A	Accounti	Program Description		Est. Actuals	Budget	Unrestricted	Restricted
11972	432	6414	67703 EQUIPMENT - OVER \$5,000	•	-	30,000	30,000	-
12000	432	6414	64993 EQUIPMENT - OVER \$5,000			32,797	-	32,797
				Total for Transportation:	121,527	209,876	177,079	32,797

*** TRANSFERS & RESERVES ***

Account N	umber				2014 /2015	2015 /2016		
Fund O	rganiz. A	ccountf	Program Description		Est. Actuals	Budget	Unrestricted	Restricted
11000	599	7360	73100 INTERFUND / DUE TO ACC	OUNT	450,000	457,816	457,816	•
11000	599	7910	79002 CONTINGENCY RESERVE		445,000	442,805	442,805	-
12000	599	6414	79002 EQUIPMENT - OVER \$5,000		-	42,050	-	42,050
12000	599	7910	79002 CONTINGENCY RESERVE		-	6,700	-	6,700
12050	599	7910	79002 CONTINGENCY RESERVE		225,380	164,050	-	164,050
12477	599	7910	79002 CONTINGENCY RESERVE		78,750		-	
				Total for Transfers & Reserves:	1,199,130	1,113,421	900,621	212,800

				*** BOOKSTO	ORE ***			
Account !	Number				2014 /2015	2015 /2016		
Fund	Organiz.	Account	Program	Description	Est. Actuals	Budget	Unrestricted	Restricted
31000	423	1210	69100	ADMINISTRATORS & SUPERVISORS	8,559	8,791		8,791
31000	423	2110	69100	ADMIN & SUPER / REG F/T	61,087	64,421	-	64,421
31000	423	2180	69100	FULL BENEFITS EMPLOYEES	44,650	90,368	-	90,368
31000	423	2190	69100	LIMITED BENEFITS EMPLOYEES	33,662	31,513	-	31,513
31000	423	2361	69100	STUDENT WORKER SALARIES	475	2,000	-	2,000
31000	423	2365	69100	SUMMER STUDENT SALARIES	-	2,000	-	2,000
31000	423	2370	69100	SHORT TERM SALARIES	36,728	12,000	-	12,000
31000	423	2380	69100	OVERTIME SALARIES	-	20,000	-	20,000
31000	423	3110	69100	STRS BENEFITS - INSTRUCTIONAL	760	938	-	938
31000	423	3220	69100	PERS BENEFITS - NONINSTRUCTIONAL	15,463	24,022	-	24,022
31000	423	3310	69100	OASDI INSTRUCTIONAL	124	126	-	126
31000	423	3320	69100	OASDI NONINSTRUCTIONAL	13,242	20,837	-	20,837
31000	423	3410	69100	HEALTH - INSTRUCTIONAL	921	965	-	965
31000	423	3420	69100	HEALTH - NONINSTRUCTIONAL	29,282	51,010	-	51,010
31000	423	3510	69100	STATE UNEMPLOYMENT - INSTRUCTIONAL	4	4	-	4
31000	423	3520	69100	STATE UNEMPLOYMENT - NONINSTRUCTIONAL	8,560	7,487	-	7,487
31000	423	3610	69100	WORKERS COMP - INSTRUCTIONAL	83	95	-	95
31000	423	3620	69100	WORKERS COMP - NONINSTRUCTIONAL	1,715	2,692	-	2,692
31000	423	4110	69100	TEXTBOOKS	396,148	390,000	-	390,000
31000	423	4112	69100	TEXTBOOKS-BUYBACKS	9,311	10,000	-	10,000
31000	423	4115	69100	RENTAL PROGRAM	251,139	260,000	-	260,000
31000	423	4310	69100	SUPPLIES, NONINSTRUCTIONAL	70,787	62,200	-	62,200
31000	423	4311	69100	INSTRUCTIONAL SUPPLIES	-	250	-	250
31000	423	4312	69100	SUPPLIES FOR EQUIP. REPAIR	-	500	-	500

Account		\ · · · · · · · · · · · · · · ·	December December		2014 /2015	2015 /2016		
	Organiz. A				Est. Actuals	Budget	Unrestricted	Restricted
31000	423	4313 4315	69100 SUPPLIES FOR COMPUTERS		-	500	-	500
31000	423		69100 COMPUTER SOFTWARE		-	500	-	500
31000	423	4317	69100 REMODELING SUPPLIES		-	300	-	300
31000	423	4318	69100 PRINTING SUPPLIES		174	1,200	-	1,200
31000	423	4319	69100 SHIPPING		-	300	-	300
31000	423	4321	69100 SUPPLIES, STORE USE		6,931	9,000	-	9,000
31000	423	4410	69100 FOOD SUPPLIES		195	450	-	450
31000	423	5210	69100 DUES & MEMBERSHIPS		1,104	1,200	-	1,200
31000	423	5611	69100 LAND, BLDG'S RENT & LEASES		25,172	22,884	-	22,884
31000	423	5612	69100 EQUIPMENT		•	400	-	400
31000	423	5631	69100 OUTSIDE WORK FOR BUILDINGS		-	500	-	500
31000	423	5632	69100 OUTSIDE WORK FOR EQUIPMENT		-	1,000	-	1,000
31000	423	5641	69100 CONTRACTS		30,872	30,000	•	30,000
31000	423	5642	69100 COMPUTER LICENSE FEES		20,000	16,700	-	16,700
31000	423	5643	69100 COMPUTER SOFTWARE		2,500	2,500	-	2,500
31000	423	5710	69100 EMPLOYEE TRAVEL & CONFERENCE	S	-	1,250	-	1,250
31000	423	5820	69100 UTILITIES: GAS		3,310	3,500	-	3,500
31000	423	5830	69100 UTILITIES: ELECTRICITY		4,425	8,511	-	8,511
31000	423	5840	69100 UTILITIES: TELEPHONE		2,271	3,000	-	3,000
31000	423	5850	69100 UTILITIES: WASTE DISPOSAL		474	600	-	600
31000	423	5880	69100 SECURITY SERVICES		561	1,000	-	1,000
31000	423	5890	69100 UTILITIES: OTHER		_	400	-	400
31000	423	5910	69100 OTHER OPERATING EXPENSES		103	9,900	-	9,900
31000	423	5915	69100 SALES & USE TAX		59,672	60,000	-	60,000
31000	423	5940	69100 SHIPPING		22,145	24,000	-	24,000
31000	423	5945	69100 RENTAL SHIPPING IN			2,000	-	2,000
31000	423	5950	69100 SHIPPING OUT		-	1,500	-	1,500
31000	423	5955	69100 RENTAL SHIPPING OUT		-	1,000	-	1,000
31000	423	5970	69100 ADVERTISING		-	1,000	-	1,000
31000	423	5980	69100 PHYSICAL EXAMS		144	1,475	_	1,475
31000	423	5990	69100 OTHER SERVICES		223	1,950	-	1,950
31000	423	6210	69100 BUILDINGS - UNDER \$5,000			500	_	500
31000	423	6412	69100 EQUIPMENT - UNDER \$5,000		20	2,000	_	2,000
31000	423	6414	69100 EQUIPMENT - OVER \$5,000		_	8,100	_ _	8,100
31000	423	6415	69100 COMPUTER EQUIPMENT		1,130	1,500	- -	1,500
31000	423	7130	69100 OTHER PAYMENTS		30,276	40,000	_	40,000
	720	7 100	OCIOC CITIENT ATMENTO		30,270	40,000	-	40,000
				Total for Bookstore:	1,194,402	1,322,839		1,322,839

*** CAFETERIA ***

Account	Number				2014 /2015	2015 /2016		
Fund	Organiz.	Account	Program	Description	Est. Actuals	Budget	Unrestricted	Restricted
32000	422	1210	69400 A	ADMINISTRATORS & SUPERVISORS	8,559	8,791	-	8,791
32000	422	2110	69400 A	ADMIN & SUPER / REG F/T	65,396	66,268	-	66,268
32000	422	2180	69400	FULL BENEFITS EMPLOYEES	163,409	169,249	-	169,249
32000	422	2190	69400 L	IMITED BENEFITS EMPLOYEES	14,145	14,850	-	14,850

Account				2014 /2015	2015 /2016		
	Organiz. <i>A</i>			Est. Actuals	Budget	Unrestricted	Restricted
32000	422	2361	69400 STUDENT WORKER SALARIES	63,992	62,500	-	62,500
32000	422	2365	69400 SUMMER STUDENT SALARIES	10,509	12,500	-	12,500
32000	422	2370	69400 SHORT TERM SALARIES	16,564	37,000	-	37,000
32000	422	3110	69400 STRS BENEFITS - INSTRUCTIONAL	760	722	-	722
32000	422	3220	69400 PERS BENEFITS - NONINSTRUCTIONAL	27,999	29,661	-	29,661
32000	422	3310	69400 OASDI INSTRUCTIONAL	124	126	-	126
32000	422	3320	69400 OASDI NONINSTRUCTIONAL	18,530	19,153	-	19,153
32000	422	3410	69400 HEALTH - INSTRUCTIONAL	921	965	-	965
32000	422	3420	69400 HEALTH - NONINSTRUCTIONAL	90,983	96,344	-	96,344
32000	422	3510	69400 STATE UNEMPLOYMENT - INSTRUCTIONAL	4	4	-	4
32000	422	3520	69400 STATE UNEMPLOYMENT - NONINSTRUCTIONAL	121	125	-	125
32000	422	3610	69400 WORKERS COMP - INSTRUCTIONAL	83	95	-	95
32000	422	3620	69400 WORKERS COMP - NONINSTRUCTIONAL	3,198	3,962	-	3,962
32000	422	4310	69400 SUPPLIES, NONINSTRUCTIONAL	1,193	3,000	-	3,000
32000	422	4312	69400 SUPPLIES, EQUIPMENT REPAIRS	601	5,000	-	5,000
32000	422	4318	69400 PRINTING SUPPLIES	186	225	-	225
32000	422	4410	69400 FOOD SUPPLIES	454,365	440,000	-	440,000
32000	422	4411	69400 NON-FOOD SUPPLIES	62,332	60,000	•	60,000
32000	422	5210	69400 DUES & MEMBERSHIPS	66	125	-	125
32000	422	5632	69400 OUTSIDE WORK FOR EQUIP	2,733	3,500	-	3,500
32000	422	5840	69400 UTILITIES: TELEPHONE	-	300	-	300
32000	422	5910	69400 OTHER OPERATING EXPENSES	-	500	-	500
32000	422	5915	69400 SALES & USE TAX	4,457	4,500	-	4,500
32000	422	5940	69400 POSTAGE, FREIGHT (SHIPPING IN)	106	600	-	600
32000	422	5980	69400 PHYSICAL EXAMS	-	375	-	375
32000	422	5990	69400 OTHER OPERATING SERVICES	-	350	-	350
32000	422	6412	69400 EQUIPMENT UNDER \$5,000	848	3,000	-	3,000

***	CHII	\Box	CARE	CEN	ITED	***

Total for Cafeteria: 1,012,184

1,043,790

Account I	Number				2014 /2015	2015 /2016		
<u>Fund</u>	Organiz.	Account	Program	Description	Est. Actuals	Budget	Unrestricted	Restricted
33000	310	2190	69200	LIMITED BENEFITS EMPLOYEES	10,797	-	-	-
33000	310	2370	69200	SHORT TERM SALARIES	364	-	-	-
33000	310	3320	69200	OASDI NONINSTRUCTIONAL	854	-	-	-
33000	310	3520	69200	STATE UNEMPLOYMENT - NONINSTRUCTIONAL	. 6	-	-	-
33000	310	3620	69200	WORKERS COMP - NONINSTRUCTIONAL	108	-	-	-
33000	310	5980	69200	SECURITY SERVICES	205	-	-	-
33000	310	5990	69200	OTHER SERVICES	247	450	-	450
33428	310	1340	69200	SUBSTITUTES (INCLUDES MASTER TEACHER S	UBS) 3,408	60,362	-	60,362
33428	310	1360	69200	CCC MASTER TEACHERS (REGULAR PAY)	65,697	77,179	-	77,179
33428	310	2110	69200	ADMIN & SUPER / REG F/T	79,591	341,076	-	341,076
33428	310	2180	69200	FULL BENEFITS EMPLOYEES	355,686	192,432	-	192,432
33428	310	2190	69200	LIMITED BENEFITS EMPLOYEES	134,981	-	-	· •
33428	310	2361	69200	STUDENT WORKER SALARIES	4,818	1,000	-	1,000

1,043,790

	lumber raaniz A	CCOUNT	Program Description	2014 /2015	2015 /2016 Budget	l Ingostriato d	Dantwister
3428	310	2370		Est. Actuals	Budget	Unrestricted	Restricted
3428	310	2380	69200 OVERTIME SALARIES	211,279	15,000 15,001	-	15,00
3428	310	3110		- 6 126	15,091	-	15,09
				6,136	6,477	-	6,47
3428	310	3120	69200 STRS BENEFITS - NONINSTRUCTIONAL	7,068	8,281	•	8,28
3428	310	3220	69200 PERS BENEFITS - NONINSTRUCTIONAL	70,836	68,773	-	68,77
3428	310	3310	69200 OASDI INSTRUCTIONAL	1,002	1,994	-	1,99
3428	310	3320	69200 OASDI NONINSTRUCTIONAL	54,630	44,409	-	44,40
3428	310	3410	69200 HEALTH - INSTRUCTIONAL	28,292	43,917	-	43,91
3428	310	3420	69200 HEALTH - NONINSTRUCTIONAL	172,668	148,230	-	148,23
3428	310	3510	69200 STATE UNEMPLOYMENT - INSTRUCTIONAL	34	69	-	6
3428	310	3520	69200 STATE UNEMPLOYMENT - NONINSTRUCTIONAL	388	291	-	29
3428	310	3610	69200 WORKERS COMP - INSTRUCTIONAL	658	1,504	-	1,50
3428	310	3620	69200 WORKERS COMP - NONINSTRUCTIONAL	7,597	5,833	-	5,83
3428	310	4310	69200 SUPPLIES, NONINSTRUCTIONAL	16,727	2,000	-	2,00
3428	310	4311	69200 INSTRUCTIONAL SUPPLIES	93	500	-	50
3428	310	4312	69200 SUPPLIES FOR EQUIP. REPAIR	503	-	-	-
3428	310	4316	69200 GAS, OIL	55	100	_	10
3428	310	4318	69200 PRINTING SUPPLIES	814	2,000	-	2,00
3428	310	5632	69200 OUTSIDE WORK FOR EQUIPMENT	371	-	-	_,-,-
3428	310	5641	69200 CONTRACTS	586	-	_	_
3428	310	5810	69200 UTILITIES: WATER	1,328	1,000	_	1,00
3428	310	5820	69200 UTILITIES: GAS	1,882	-	_	1,00
3428	310	5830	69200 UTILITIES: ELECTRICITY	37,678	53,228	_	53,22
3428	310	5840	69200 UTILITIES: TELEPHONE	-	1,400	_	1,40
3428	310	5860	69200 PEST CONTROL	2,976	2,150	-	•
3428	310	5870	69200 LAUNDRY	2,570	500	-	2,15
3428	310	5880		803		-	50
			69200 SECURITY SERVICES		1,000	-	1,00
3428	310	5890	69200 UTILITIES, OTHER	•	500	-	50
3428	310	5910	69200 OTHER OPERATING EXPENSES	-	538	-	53
3428	310	5980	69200 SECURITY SERVICES	285	-	-	-
3428	310	5990	69200 OTHER SERVICES	1,764	200	-	20
3428	310	6412		535	-	-	-
3428	354	2370	69200 SHORT TERM SALARIES	11,751	-	-	-
3428	354	3320	69200 OASDI NONINSTRUCTIONAL	255	-	-	-
3428	354	3520	69200 STATE UNEMPLOYMENT - NONINSTRUCTIONAL	6	•	-	-
3428	354	3620	69200 WORKERS COMP - NONINSTRUCTIONAL	114	-	-	-
3429	310	4410	69200 FOOD SUPPLIES	112,166	150,000	-	150,00
3582	310	4312	69200 SUPPLIES FOR EQUIP. REPAIR	4,060	-	-	
3582	310	5632	69200 OUTSIDE WORK FOR EQUIPMENT	20,132	-	-	_
3588	310	1210	69200 ACAD SALARIES REG ADMIN & SUPERV	6,711	6,768	=	6,76
3588	310	1360	69200 CCC MASTER TEACHERS (REGULAR PAY)	18,046	16,498	-	16,49
3588	310	2110	69200 ADMIN & SUPER / REG F/T	26,655	26,145	_	26,14
3588	310	2180	69200 FULL BENEFITS EMPLOYEES	105,456	100,703	_	100,70
3588	310	2190	69200 LIMITED BENEFITS EMPLOYEES	113,968	177,188	•	177,18
3588	310	2361	69200 STUDENT WORKER SALARIES	408		-	
					- 0.500	•	- 0.50
3588	310	2370	69200 SHORT TERM SALARIES	174,234	8,500	•	8,50
3588 3588	310	2380	69200 OVERTIME SALARIES	-	9,000	•	9,00
3588	310	3110	69200 STRS BENEFITS - INSTRUCTIONAL	2,198	4,567	-	4,56

Account I				2014 /2015	2015 /2016		
	Organiz. A			Est. Actuals	Budget	Unrestricted	Restricted
33588	310	3120	69200 STRS BENEFITS - NONINSTRUCTIONAL	1,767	-	-	•
33588	310	3220	69200 PERS BENEFITS - NONINSTRUCTIONAL	39,387	34,227	-	34,227
33588	310	3310	69200 OASDI INSTRUCTIONAL	359	617	-	617
33588	310	3320	69200 OASDI NONINSTRUCTIONAL	30,625	23,121	-	23,121
33588	310	3410	69200 HEALTH - INSTRUCTIONAL	10,250	14,294	-	14,294
33588	310	3420	69200 HEALTH - NONINSTRUCTIONAL	52,369	47,265	-	47,265
33588	310	3510	69200 STATE UNEMPLOYMENT - INSTRUCTIONAL	12	21	-	21
33588	310	3520	69200 STATE UNEMPLOYMENT - NONINSTRUCTIONAL	209	151	-	151
33588	310	3610	69200 WORKERS COMP - INSTRUCTIONAL	241	465	-	465
33588	310	3620	69200 WORKERS COMP - NONINSTRUCTIONAL	4,075	3,267	-	3,267
33588	310	4310	69200 SUPPLIES, NONINSTRUCTIONAL	-	1,000	-	1,000
33588	310	4311	69200 INSTRUCTIONAL SUPPLIES	-	1,046	-	1,046
33588	310	5632	69200 OUTSIDE WORK FOR EQUIPMENT	-	610	-	610
33588	310	5810	69200 UTILITIES: WATER	-	1,000	-	1,000
33588	310	5830	69200 UTILITIES: ELECTRICITY	5,003	987	-	987
33588	310	5870	69200 LAUNDRY	-	1,000	-	1,000
33588	310	5990	69200 OTHER SERVICES	-	1,000	-	1,000
33588	310	6412	69200 EQUIPMENT - UNDER \$5,000	-	1,700	-	1,700
33588	354	2370	69200 SHORT TERM SALARIES	10,598	-	-	-
33588	354	3320	69200 OASDI NONINSTRUCTIONAL	173	-	-	-
33588	354	3520	69200 STATE UNEMPLOYMENT - NONINSTRUCTIONAL	5	-	-	-
33588	354	3620	69200 WORKERS COMP - NONINSTRUCTIONAL	103	-	-	-
33591	310	2180	69200 FULL BENEFITS EMPLOYEES	41,087	43,582	-	43,582
33591	310	3220	69200 PERS BENEFITS - NONINSTRUCTIONAL	4,836	5,163	-	5,163
33591	310	3320	69200 OASDI NONINSTRUCTIONAL	3,146	3,334	-	3,334
33591	310	3420	69200 HEALTH - NONINSTRUCTIONAL	15,244	16,385	-	16,385
33591	310	3520	69200 STATE UNEMPLOYMENT - NONINSTRUCTIONAL	20	22	-	22
33591	310	3620	69200 WORKERS COMP - NONINSTRUCTIONAL	396	477	-	477
			Total for Child Care Center:	2,099,815	1,797,587	<u> </u>	1,797,587

*** DORMS ***

					DORIVIS				
Account l	Number				2014 /	2015	2015 /2016		
Fund	Organiz.	Account	Program	Description	Est. Ac	tuals	Budget	Unrestricted	Restricted
35000	357	4310	69700	SUPPLIES, NONINSTRUCTIONAL		188	2,000	-	2,000
35000	357	4312	69700	SUPPLIES FOR EQUIP. REPAIR		-	3,000	-	3,000
35000	357	5510	71002	CONSULTANT	689	9,068	•	-	•
35000	357	5610	00000	RENTS & LEASES	69	9,732	100,000	-	100,000
35000	357	5632	69700	OUTSIDE WORK FOR EQUIPMENT		-	3,000	-	3,000
35000	357	5641	69700	CONTRACTS	6:	2,530	75,000	-	75,000
35000	357	5880	69700	SECURITY SERVICES		2,525	5,000	-	5,000
35000	357	6221	71002	ADDITIONS TO BUILDINGS-OVER \$5,000	19	9,431	-	-	•
35000	357	6412	69700	EQUIPMENT - UNDER \$5,000	į	1,633	4,000	-	4,000
35000	357	6413	69700	FURNITURE - OVER \$5,000	1:	5,758	20,000	-	20,000
35000	357	6423	69700	FURNITURE-REPLACEMENT		364	1,000	-	1,000
35000	357	7910	69700	CONTINGENCY RESERVE		-	21,200	-	21,200

Account	Number				2014 /2015	2015 /2016		
Fund (Organiz. A	ccountf	Program Description		Est. Actuals	Budget	Unrestricted	Restricted
35814	357	5890	69700 UTILITIES: OTHER		9,600	15,000	-	15,000
35819	357	4310	69700 SUPPLIES, NONINSTRUCTIONAL		1,364	2,000	-	2,000
35819	357	4312	69700 SUPPLIES FOR EQUIP. REPAIR		28	1,000	-	1,000
35819	357	5632	69700 OUTSIDE WORK FOR EQUIPMENT		1,033	2,000	-	2,000
35819	357	5820	69700 UTILITIES: GAS		1,576	2,000	-	2,000
35819	357	5890	69700 UTILITIES: OTHER		8,829	11,000	-	11,000
35819	357	5940	69700 POSTAGE, FREIGHT (SHIPPING IN)		12	-	-	•
35827	357	4310	69700 SUPPLIES, NONINSTRUCTIONAL		2,488	5,000	-	5,000
35827	357	4312	69700 SUPPLIES FOR EQUIP. REPAIR		3,992	6,000	-	6,000
35827	357	5631	69700 OUTSIDE WORK FOR BUILDINGS		4,494	30,000	-	30,000
35827	357	5632	69700 OUTSIDE WORK FOR EQUIPMENT		2,385	4,000	-	4,000
35827	357	5820	69700 UTILITIES: GAS		3,270	5,000	-	5,000
35827	357	5880	69700 SECURITY SERVICES		654	4,000	-	4,000
35827	357	5890	69700 UTILITIES: OTHER		11,295	20,000	-	20,000
35827	357	5940	69700 POSTAGE, FREIGHT (SHIPPING IN)		84	-	-	•
35827	357	6412	69700 EQUIPMENT - UNDER \$5,000		1,960	3,000	-	3,000
35828	357	5710	69700 EMPLOYEES TRAVEL / CONFERENCE		3,643	6,000	-	6,000
				Total for Dorms: _	917,936	350,200	-	350,200

*** PARKING ***

Account I	Number			2014 /2015		2015 /2016		
Fund	Organiz.	Account	Program Description		Est. Actuals	Budget	Unrestricted	Restricted
36000	433	4310	69500 SUPPLIES, NONINSTRUCTIONAL		1,536	1,535	-	1,535
36000	433	5990	69500 OTHER SERVICES			20	<u> </u>	20
				Total for Parking:	1,536	1,555		1,555

			*** COMMUNITY II	NTEGRATION ***			
Account I	Number			2014 /2015	2015 /2016		
Fund	Organiz.	Account	Program Description	Est. Actuals	Budget	Unrestricted	Restricted
39000	308	2180	69990 FULL BENEFITS EMPLOYEES	41,611	55,089	-	55,089
39000	308	2190	69990 OTHER SALARIES	1,311	-	-	-
39000	308	2370	69990 SHORT TERM SALARIES		1,563	-	1,563
39000	308	2380	69990 OVERTIME SALARIES	-	1,435	-	1,435
39000	308	3220	69990 PERS BENEFITS - NONINSTRUCTIONAL	2,902	6,526	-	6,526
39000	308	3320	69990 OASDI NONINSTRUCTIONAL	3,284	4,214	-	4,214
39000	308	3520	69990 STATE UNEMPLOYMENT - NONINSTRUCTIONAL	21	28	-	28
39000	308	3620	69990 WORKERS COMP - NONINSTRUCTIONAL	417	602	-	602
39000	308	4310	69990 SUPPLIES, NONINSTRUCTIONAL	736	4,000	-	4,000
39000	308	4410	69990 FOOD SUPPLIES	55	1,000	-	1,000
39000	308	5710	69990 EMPLOYEES TRAVEL / CONFERENCE	363	· -	-	· -
39000	308	5740	69990 UTILITIES: TELEPHONE	595	1,000	-	1,000

Account I	Number			201 <i>4 </i> 2015	2015 /2016		
Fund C	Organiz. <i>A</i>	Account	Program Description	Est. Actuals	Budget	Unrestricted	Restricted
39000	308	5980	69990 PHYSICAL EXAMS	72	200	-	200
39000	308	6412	69990 EQUIPMENT UNDER \$5,000	-	2,323	-	2,323
			Total for Community Inte	gration: 51,367	77,980	-	77,980

*** TRANSITION SPECIALIST ***

Account	Number				2014 /2015	2015 /2016		
Fund	Organiz.	Account	Program	Description	Est. Actuals	Budget	Unrestricted	Restricted
39000	311	5710	69990	EMPLOYEES TRAVEL / CONFERENCE	24	•	•	-
39000	312	2110	64991	ADMIN & SUPER / REG F/T	-	98,343	-	98,343
39000	312	2180	64991	FULL BENEFITS EMPLOYEES	-	50,167	-	50,167
39000	312	3220	64991	PERS BENEFITS - NONINSTRUCTIONAL	-	15,570	-	15,570
39000	312	3320	64991	OASDI NONINSTRUCTIONAL	-	10,054	-	10,054
39000	312	3420	64991	HEALTH - NONINSTRUCTIONAL	-	38,106	-	38,106
39000	312	3520	64991	STATE UNEMPLOYMENT - NONINSTRUCTIONAL	-	66	-	66
39000	312	3620	64991	WORKERS COMP - NONINSTRUCTIONAL	-	1,437	-	1,437
39000	312	4310	64991	SUPPLIES, NONINSTRUCTIONAL	726	-	-	-
39000	312	4311	64991	INSTRUCTIONAL SUPPLIES	-	1,000	-	1,000
39000	312	5710	64991	EMPLOYEES TRAVEL / CONFERENCE	6,627	26,000	-	26,000
39000	312	5840	64991	UTILITIES: TELEPHONE	908	2,259	-	2,259
39000	312	5990	64991	OTHER SERVICES	-	150	-	150
				Total for Transition Specialist:	8,285	243,152		243,152

*** TRANSITION TO INDEPENDENT LIVING - TIL ***

Account i	Number				2014 /2015	2015 /2016		
Fund	Organiz.	Account	Program	Description	Est. Actuals	Budget	Unrestricted	Restricted
39000	314	1210	64991	ADMINISTRATORS & SUPERVISORS	-	12,000	-	12,000
39000	314	1330	64991	EXTENDED DAY (OVERLOAD)	39,851	23,000	-	23,000
39000	314	1360	64991	CCC MASTER TEACHERS (REGULAR PAY)	92,649	107,627	-	107,627
39000	314	2110	64991	ADMIN & SUPER / REG F/T	187,813	195,156	-	195,156
39000	314	2180	64991	FULL BENEFITS EMPLOYEES	256,282	272,624	-	272,624
39000	314	2190	64991	LIMITED BENEFITS EMPLOYEES	146,024	56,470	-	56,470
39000	314	2210	64991	DIRECT INSTRUCTION - FULL BENEFITS EMPLOYEES	99,394	97,912	-	97,912
39000	314	2220	64991	DIRECT INSTRUCTION - LIMITED BENEFITS EMPLOYEES	182,389	118,556	-	118,556
39000	314	2361	64991	STUDENT WORKER SALARIES	92,437	65,000	-	65,000
39000	314	2365	64991	SUMMER STUDENT SALARIES	41,430	30,000	-	30,000
39000	314	2380	64991	OVERTIME SALARIES	-	25,000	-	25,000
39000	314	2390	64991	OTHER NONINSTRUCTIONAL SALARIES	-	6,531	-	6,531
39000	314	2420	64991	INSTRUCTIONAL AIDES-DIRECT INSTRUCTION - OTHER	9,548	-	-	-
39000	314	3110	64991	STRS BENEFITS - INSTRUCTIONAL	11,388	25,587	-	25,587
39000	314	3120	64991	STRS BENEFITS - NONINSTRUCTIONAL	11,563	-	-	-
39000	314	3220	64991	PERS BENEFITS - NONINSTRUCTIONAL	83,166	77,261	-	77,261
39000	314	3310	64991	OASDI INSTRUCTIONAL	3,190	3,458	-	3,458

count Nu und Org		ccount F	Program Description	2014 /2015 Est. Actuals	2015 /2016 Budget	Unrestricted	Restricted
39000	314	3320	64991 OASDI NONINSTRUCTIONAL	60,528	49,954	-	49,954
39000	314	3410	64991 HEALTH - INSTRUCTIONAL	18,992	38,226	_	38,226
39000	314	3420	64991 HEALTH - NONINSTRUCTIONAL	204,079	190,378	_	190.378
39000	314	3510	64991 STATE UNEMPLOYMENT - INSTRUCTIONAL	74	119		190,370
39000	314	3520	64991 STATE UNEMPLOYMENT - NONINSTRUCTIONAL	447	564	-	564
39000	314	3610	64991 WORKERS COMP - INSTRUCTIONAL	1,415	2,607	-	2.607
39000	314	3620	64991 WORKERS COMP - NONINSTRUCTIONAL	9,982	8,459	-	
39000	314	4211	64991 PERIODICALS	115	0,439	-	8,459
39000	314	4310	64991 SUPPLIES, NONINSTRUCTIONAL	8,613	25,270	-	25,270
39000	314	4311	64991 INSTRUCTIONAL SUPPLIES			-	·
39000	314	4312	64991 SUPPLIES FOR EQUIP. REPAIR	5,411	15,000	-	15,000
39000	314	4313		3,167	1,500	-	1,500
39000	314	4315	64991 SUPPLIES FOR COMPUTERS	94	1,500	-	1,506
			64991 COMPUTER SOFTWARE	800	100	-	100
39000	314	4316	64991 GAS, OIL	10,307	11,000	•	11,000
39000	314	4316	69990 GAS, OIL	396	-	-	-
39000	314	4318	64991 PRINTING SUPPLIES	714	2,000	-	2,000
39000	314	4320	64991 OTHER SUPPLIES	66	700	-	70
39000	314	4410	64991 FOOD SUPPLIES	-	500	-	50
39000	314	5210	64991 DUES & MEMBERSHIPS	941	1,000	-	1,00
39000	314	5505	64991 IN HOUSE TRAINING/CONFERENCE	220	1,500	-	1,50
39000	314	5510	64991 CONSULTANT	-	3,000	-	3,000
39000	314	5610	64991 RENTS & LEASES	9,984	2,500	-	2,50
39000	314	5612	64991 RENTS & LEASES, EQUIPMENT	-	3,000	-	3,000
39000	314	5613		385	1,500	-	1,50
39000	314	5621	64991 PAYMENTS TO CONTRACTORS (OUTSIDE REPAIRS)	1,324	-	-	-
39000	314		64991 OUTSIDE WORK FOR BUILDINGS	13,939	20,000	-	20,00
39000	314	5632	64991 OUTSIDE WORK FOR EQUIPMENT	1,305	3,000	-	3,00
39000	314		64991 OUTSIDE WORK FOR GROUNDS	-	1,500	-	1,50
39000	314	5641	64991 CONTRACTS	4,041	-	-	-
39000	314	5710	64991 EMPLOYEES TRAVEL / CONFERENCE	18,501	-	-	-
39000	314	5730	64991 STUDENTS TRAVEL / CONFERENCE	183	-	-	-
39000	314	5740	64991 FIELD TRIPS	2,469	5,500	-	5,500
39000	314	5810	64991 UTILITIES: WATER	39	4,000	-	4,00
39000	314	5810	65700 UTILITIES: WATER	2,044	-	-	•
39000	314	5820	64991 UTILITIES: GAS	3,229	6,000	_	6,000
39000	314	5830	64991 UTILITIES: ELECTRICITY	32,369	35,000	_	35,00
39000	314	5840	64991 UTILITIES: TELEPHONE	1,456	4,000	_	4,00
39000	314	5850	64991 UTILITIES: WASTE DISPOSAL	2,129	3,500	-	3,50
39000	314	5860	64991 PEST CONTROL	900	1,200	-	1,20
39000	314	5870	64991 LAUNDRY	342	1,000	-	1,00
39000	314	5890	64991 UTILITIES: OTHER	912	4,000	•	4,000
39000	314	5910	64991 OTHER OPERATING EXPENSES	4,324	-,000	-	- ,000
39000	314	5940	64991 SHIPPING	126	500	_	50
39000	314	5950	64991 SHIPPING OUT	32	-	_	500
39000	314	5980	64991 PHYSICAL EXAMS	52 538	200	-	200
39000	314	5990	64991 OTHER SERVICES			-	
55000	314	2990	04001 OTHER SERVICES	7,051	1,200	-	1,20

Account	Number				2014 /2015	2015 /2016		
_Fund (Organiz. <i>I</i>	Accounti	rogram	Description	Est. Actuals	Budget	Unrestricted	Restricted
39000	314	6412	64991	EQUIPMENT - UNDER \$5,000	7,326	2,500	-	2,500
39000	314	7310	64991	INTRAFUND TRANSFERS-OUT	60,000	74,690		74,690
				Total for Transition to Independent Living	- TIL: <u>1,758,433</u>	1,644,349	•	1,644,349
				*** RESERVE PR	OJECTS ***			
Account N	lumber				2014 /2015	2015 /2016		
Fund	Organiz.	Account	Program	Description	Est. Actuals	Budget	Unrestricted	Restricted
43000	000	7110	72100	DEBT RETIREMENT	780,000	950,000	•	950,000
43000	000	7120	72100	DEBT INTEREST & OTHER SERVICE CHARGES	1,422,714	946,603		946,603
				Total for Reserve Pro	ojects: 2,202,714	1,896,603	-	1,896,603
				Budget ⁻	Totals: 37,535,043	39,464,910	23,749,011	15,715,899